PENNANTPARK INVESTMENT CORP Form 497 January 24, 2012 Table of Contents

Filed Pursuant to Rule 497

File No. 333-172524

Prospectus Supplement

To the Prospectus dated

January 6, 2012

9,000,000 Shares

Common Stock

\$10.55 Per Share

We are offering for sale 9,000,000 shares of our common stock. Our common stock is traded on the NASDAQ Global Select Market under the symbol PNNT. The last reported closing price for our common stock on January 23, 2012 was \$10.78 per share. The net asset value of our common stock on September 30, 2011 (the last date prior to the date of this prospectus supplement on which we determined net asset value) was \$10.13 per share.

PennantPark Investment Corporation, a Maryland corporation, is a closed-end, externally managed, non-diversified investment company that has elected to be treated as a business development company (BDC) under the Investment Company Act of 1940, as amended (the 1940 Act). Our investment objectives are to generate both current income and capital appreciation through debt and equity investments primarily in U.S. middle-market private companies in the form of senior secured loans, mezzanine debt and equity investments. We are externally managed by PennantPark Investment Advisers, LLC. PennantPark Investment Administration, LLC provides the administrative services necessary for us to operate.

This prospectus supplement and the accompanying prospectus contain important information you should know before investing in our securities. Please read them before you invest in our securities and keep them for future reference. We file annual, quarterly and current reports, proxy statements and other information about us with the Securities and Exchange Commission (the SEC). You may also obtain such information free of charge or make stockholder inquiries by contacting us in writing at 590 Madison Avenue, New York, NY 10022, by calling us collect at (212) 905-1000 or by visiting our website at www.pennantpark.com. The information on our website is not incorporated by reference into this prospectus supplement or the accompanying prospectus. The SEC also maintains a website at www.sec.gov that contains such information free of charge.

Investing in our securities involves a high degree of risk, including the risk of the use of leverage. Before buying any shares of our common stock, you should read the discussion of the material risks of investing in us in Risk Factors beginning on page 8 of the accompanying prospectus.

Neither the SEC nor any state securities commission, nor any other regulatory body, has approved or disapproved of these securities or determined if this prospectus supplement or the accompanying prospectus is truthful or complete. Any representation to the contrary is a criminal offense.

	Per Share	Total
Public offering price	\$ 10.55	\$ 94,950,000
Underwriting discounts and commissions (sales load)	\$ 0.34	\$ 3,060,000
Proceeds to PennantPark Investment Corporation (before estimated expenses of \$460,000)	\$ 10.21	\$ 91,890,000

The underwriters may also purchase up to an additional 1,350,000 shares from us at the public offering price, less the underwriting discounts, within 30 days from the date of this prospectus supplement to cover overallotments. If the underwriters exercise this option in full, the total public offering price will be \$109,192,500, the total underwriting discount and commissions (sales load) paid by us will be \$3,519,000, and total proceeds, before expenses, will be \$105,673,500.

The underwriters expect to deliver the shares on or about January 27, 2012.

Morgan Stanley

Goldman, Sachs & Co.

RBC Capital Markets

Credit Suisse

Stifel Nicolaus Weisel
SunTrust Robinson Humphrey
The date of this prospectus supplement is January 24, 2012.

SUPPLEMENTAL PROSPECTUS SUMMARY

You should rely only on the information contained in this prospectus supplement and the accompanying prospectus when considering whether to purchase any securities offered by this prospectus. We have not authorized anyone to provide you with additional information, or information different from that contained in this prospectus supplement and the accompanying prospectus. If anyone provides you with different or additional information, you should not rely on it. We are offering to sell, and seeking offers to buy, securities only in jurisdictions where offers are permitted. The information contained in this prospectus supplement and the accompanying prospectus is accurate only as of the date of this prospectus supplement and the accompanying prospectus. Our business, financial condition, results of operations and prospects may have changed since then. We will update these documents to reflect material changes only as required by law.

TABLE OF CONTENTS

PROSPECTUS SUPPLEMENT

S-1

FEES AND EXPENSES	S-8
FORWARD-LOOKING STATEMENTS	S-10
USE OF PROCEEDS	S-11
CAPITALIZATION	S-12
PRICE RANGE OF COMMON STOCK	S-13
SELECTED FINANCIAL DATA	S-14
UNDERWRITING	S-17
LEGAL MATTERS	S-23
PROSPECTUS	
	Page
PROSPECTUS SUMMARY	1
FEES AND EXPENSES	6
RISK FACTORS	8
FORWARD-LOOKING STATEMENTS	32
USE OF PROCEEDS	33
SELECTED FINANCIAL DATA	34
MANAGEMENT S DISCUSSION AND ANALYSIS OF FINANCIAL CONDITION AND RESULTS OF OPERATIONS	36
SENIOR SECURITIES	50
PRICE RANGE OF COMMON STOCK	51
SALES OF COMMON STOCK BELOW NET ASSET VALUE	52
<u>DISTRIBUTIONS</u>	58
BUSINESS	60
INVESTMENT OBJECTIVES AND POLICIES	64
PORTFOLIO COMPANIES	71
<u>MANAGEMENT</u>	76
CONTROL PERSONS AND PRINCIPAL STOCKHOLDERS	83
CERTAIN RELATIONSHIPS AND TRANSACTIONS	85
DETERMINATION OF NET ASSET VALUE	90
DIVIDEND REINVESTMENT PLAN	93
DESCRIPTION OF OUR CAPITAL STOCK	94
DESCRIPTION OF OUR PREFERRED STOCK	100
DESCRIPTION OF OUR WARRANTS	101
DESCRIPTION OF OUR SUBSCRIPTION RIGHTS	103
DESCRIPTION OF OUR DEBT SECURITIES	104
REGULATION	118

Table of Contents

	Page
BROKERAGE ALLOCATIONS AND OTHER PRACTICES	124
MATERIAL U.S. FEDERAL INCOME TAX CONSIDERATIONS	125
PLAN OF DISTRIBUTION	131
SUB-ADMINISTRATOR, CUSTODIAN, TRANSFER AGENT AND TRUSTEE	133
LEGAL MATTERS	133
INDEPENDENT REGISTERED PUBLIC ACCOUNTING FIRM	133
INDEX TO FINANCIAL STATEMENTS	F-1

SUPPLEMENTAL PROSPECTUS SUMMARY

This summary highlights some of the information in this prospectus supplement and the accompanying prospectus. It is not complete and may not contain all of the information that you may want to consider in making an investment decision. Some of the statements in this prospectus supplement and accompanying prospectus constitute forward-looking statements, which apply to both us and our consolidated Small Business Investment Company (SBIC) subsidiary and relate to future events, future performance or financial condition. The forward-looking statements involve risks and uncertainties on a consolidated basis and actual results could differ materially from those projected in the forward-looking statements for many reasons, including those factors discussed in Risk Factors and elsewhere in this prospectus supplement and accompanying prospectus. You should read carefully the more detailed information set forth under Risk Factors and the other information included in this prospectus supplement and accompanying prospectus except where the context suggests otherwise the terms we, us, our, and Company refer to PennantPark Investment Corporation and its consolidated subsidiaries; PennantPark Investment refers to only PennantPark Investment Corporation; SBIC LP, subsidiaries or our SBIC refers to our consolidated subsidiary, PennantPark SBIC LP and its general partner PennantPark SBIC GP, LLC; PennantPark Investment Advisers or Investment Adviser refers to PennantPark Investment Advisers, LLC; and PennantPark Investment Administration or Administrator refers to PennantPark Investment Administration, LLC.

General Business of PennantPark Investment Corporation

PennantPark Investment Corporation is a business development company whose objectives are to generate both current income and capital appreciation through debt and equity investments primarily in U.S. middle-market companies in the form of senior secured loans, mezzanine debt and equity investments.

We believe the middle-market offers attractive risk-reward to investors due to the limited amount of capital available for such companies. We seek to create a diversified portfolio that includes senior secured loans, mezzanine debt and equity investments by investing approximately \$10 million to \$50 million of capital, on average, in the securities of middle-market companies. We use the term middle-market to refer to companies with annual revenues between \$50 million and \$1 billion. We expect this investment size to vary proportionately with the size of our capital base. The companies in which we invest are typically highly leveraged, and, in most cases, are not rated by national rating agencies. If such companies were rated, we believe that they would typically receive a rating below investment grade (between BB and CCC under the Standard & Poor s system) from the national rating agencies. In addition, we expect our debt investments to generally range in maturity from three to ten years.

Our investment activity depends on many factors, including the amount of debt and equity capital available to middle-market companies, the level of merger and acquisition activity for such companies, the general economic environment and the competitive environment for the types of investments we make. Turmoil in the credit markets over the last five years has adversely affected each of these factors and has resulted in a broad-based reduction in the demand for, and valuation of, middle-market debt instruments. These conditions have presented us with and may continue to offer attractive investment opportunities, as we believe that there are many middle-market companies that need senior secured and mezzanine debt financing. We have used, and expect to continue to use, our credit facility (Credit Facility), the Small Business Administration (SBA) debentures, proceeds from the rotation of our portfolio and proceeds from public and private offerings of securities to finance our investment objectives.

For the fiscal year ended September 30, 2011, we purchased \$479.7 million of investments issued by 17 new and 11 existing portfolio companies with an overall weighted average yield of 13.7% on debt investments.

Table of Contents

This compares to purchasing \$309.5 million of investments issued by 17 new and 12 existing portfolio companies with an overall weighted average yield of 14.9% on debt investments and purchasing \$112.7 million of investments issued by 11 new and 8 existing portfolio companies with an overall weighted average yield of 14.5% on debt investments for the fiscal years ended September 30, 2010 and 2009, respectively.

For the fiscal year ended September 30, 2011, sales and repayments generated proceeds of \$304.0 million. This compares to sales and repayments that generated proceeds for the fiscal years ended September 30, 2010 and 2009 of \$145.2 and \$28.0 million, respectively.

As of September 30, 2011, our portfolio totaled \$827.5 million and consisted of \$296.5 million of senior secured loans, \$165.3 million of second lien secured debt, \$309.3 million of subordinated debt and \$56.4 million of preferred and common equity investments. Our portfolio consisted of 61% fixed-rate, 31% variable-rate with a London Interbank Offered Rate (LIBOR) or prime floor and 8% variable-rate investments. Our overall portfolio consisted of 48 companies with an average investment size of \$17.2 million, a weighted average yield on debt investments of 13.3%, and was invested 36% in senior secured loans, 20% in second lien secured debt, 37% in subordinated debt and 7% in preferred and common equity investments.

As of September 30, 2010, our portfolio totaled \$664.7 million and consisted of \$234.6 million of senior secured loans, \$156.7 million of second lien secured debt, \$223.9 million of subordinated debt and \$49.5 million of preferred and common equity investments. Our portfolio consisted of 49% fixed-rate, 26% variable-rate with a LIBOR or prime floor and 25% variable-rate investments. Our overall portfolio consisted of 43 companies with an average investment size of \$15.5 million, a weighted average yield on debt investments of 12.7%, and was invested 35% in senior secured loans, 24% in second lien secured debt, 34% in subordinated debt and 7% in preferred and common equity investments.

Organization and Structure of PennantPark Investment Corporation

PennantPark Investment Corporation, a Maryland corporation organized on January 11, 2007, is a closed-end, externally managed, non-diversified investment company that has elected to be treated as a BDC, under the 1940 Act. In addition, for tax purposes we have elected to be treated, and intend to qualify annually, as a regulated investment company (RIC) under the Internal Revenue Code of 1986, as amended (the Code).

Our wholly-owned subsidiary, PennantPark SBIC LP, was organized as a Delaware limited partnership in May 2010 and received a license from the SBA to operate as an SBIC under Section 301(c) of the Small Business Investment Act of 1958, as amended (the 1958 Act), in July 2010. SBIC LP s objective is to generate both current income and capital appreciation through debt and equity investments. SBIC LP, generally, co-invests in SBA eligible businesses that meet the investment criteria used by PennantPark Investment.

Our Investment Adviser and Administrator

We utilize the investing experience and contacts of PennantPark Investment Advisers in developing an attractive and diversified portfolio. The senior investment professionals of the Investment Adviser have worked together for many years, and average over 20 years of experience in the mezzanine lending, leveraged finance, distressed debt and private equity businesses. In addition, our senior investment professionals have been involved in originating, structuring, negotiating, managing and monitoring investments in each of these businesses across economic and market cycles. We believe this experience and history has resulted in a strong reputation with financial sponsors, management teams, investment bankers, attorneys and accountants, which provides us with access to substantial investment opportunities across the capital markets. Our Investment Adviser has a rigorous investment approach, which is based upon intensive financial analysis with a focus on capital preservation, diversification and active management. Since our Investment Adviser s inception in 2007, it has raised approximately \$1.2 billion in debt and equity capital and has invested over \$1.5 billion in more than 150 companies with over 70 different financial sponsors through its managed funds.

Our Administrator has experienced professionals with substantial backgrounds in finance and administration of registered investment companies. In addition to furnishing us with clerical, bookkeeping and record keeping services, the Administrator also oversees our financial records as well as the preparation of our reports to stockholders and reports filed with the SEC and the SBA. The Administrator oversees the determination and publication of our net asset value, oversees the preparation and filing of our tax returns, monitors the payment of our expenses as well as the performance of administrative and professional services rendered to us by others. Furthermore, our Administrator provides, on our behalf, managerial assistance to those portfolio companies to which we are required to offer such assistance. See Risk Factors Risks Relating to our Business and Structure There are significant potential conflicts of interest which could impact our investment returns in the accompanying prospectus for more information.

Market Opportunity

We believe that the limited amount of capital available to the middle-market companies, coupled with the desire of these companies for flexible sources of capital, creates an attractive investment environment for PennantPark Investment.

We believe middle-market companies have faced increasing difficulty in raising debt through the capital markets. While many middle-market companies were formerly able to raise funds by issuing high-yield bonds, we believe this approach to financing has become more difficult as institutional investors have sought to invest in larger, more liquid offerings. We believe this has made it harder for middle-market companies to raise funds by issuing high-yield debt securities.

We believe middle-market companies have faced difficulty raising debt in private markets. Banks, finance companies, hedge funds and collateral loan obligation (CLO) funds have withdrawn capital from the middle-market resulting in opportunities for alternative funding sources.

We believe that the current credit market dislocation for middle-market companies improves the risk-adjusted returns on our investments. In the current credit environment, market participants have reduced lending to middle-market and non-investment grade borrowers. As a result, there is less competition in our market, more conservative capital structures, higher yields and stronger covenants.

We believe there is a large pool of uninvested private equity capital likely to seek to combine their capital with sources of debt capital to complete private investments. We expect that private equity firms will continue to be active investors in middle-market companies. These private equity funds generally seek to leverage their investments by combining their capital with senior secured loans and/or mezzanine debt provided by other sources, and we believe that our capital is well-positioned to partner with such equity investors. We expect such activity to be funded by the substantial amounts of private equity capital that have been raised in recent years.

We believe there is substantial supply of opportunities resulting from refinancing. A high volume of financings were completed between the years 2004 and 2007, which will mature in the next few years. This supply of opportunities coupled with a lack of demand offers attractive risk-adjusted returns to investors.

Competitive Advantages

We believe that we have the following competitive advantages over other capital providers in middle-market companies:

a) Experienced Management Team

The senior professionals of the Investment Adviser have worked together for many years and average over 20 years of experience in mezzanine lending, leveraged finance, distressed debt and private equity businesses.

Table of Contents

The senior professionals have been involved in originating, structuring, negotiating, managing and monitoring investments in each of these businesses across economic and market cycles. We believe this extensive experience and history has resulted in a strong reputation across the capital markets.

b) Disciplined Investment Approach with Strong Value Orientation

We employ a disciplined approach in selecting investments that meet the long-standing, consistent value-oriented investment criteria employed by the Investment Adviser. Our value-oriented investment philosophy focuses on preserving capital and ensuring that our investments have an appropriate return profile in relation to risk. When market conditions make it difficult for us to invest according to our criteria, we are highly selective in deploying our capital. We believe our approach has and will continue to enable us to build an attractive investment portfolio that meets our return and value criteria over the long-term.

We believe it is critical to conduct extensive due diligence on investment targets. In evaluating new investments we, through our Investment Adviser, conduct a rigorous due diligence process that draws from our Investment Adviser s experience, industry expertise and network of contacts. Among other things, our due diligence is designed to ensure that each prospective portfolio company will be able to meet its debt service obligations. See Investment Objectives and Policies Investment Selection Criteria in the accompanying prospectus for more information.

In addition to engaging in extensive due diligence, our Investment Adviser seeks to reduce risk by focusing on businesses with:

strong competitive positions;
positive cash flow that is steady and stable;
experienced management teams with strong track records;
potential for growth and viable exit strategies; and

capital structures offering appropriate risk-adjusted terms and covenants.

c) Ability to Source and Evaluate Transactions through our Investment Adviser s Research Capability and Established Network

The management team of the Investment Adviser has long-term relationships with financial sponsors, management consultants and management teams that we believe enable us to evaluate investment opportunities effectively in numerous industries, as well as provide us access to substantial information concerning those industries. We identify potential investments both through active origination and through dialogue with numerous financial sponsors, management teams, members of the financial community and corporate partners with whom the professionals of our Investment Adviser have long-term relationships.

d) Flexible Transaction Structuring

We are flexible in structuring investments and tailor investments to meet the needs of a portfolio company while also generating attractive risk-adjusted returns. We can invest in any part of a capital structure and our Investment Adviser has extensive experience in a wide variety of securities for leveraged companies throughout economic and market cycles.

Our Investment Adviser seeks to minimize the risk of capital loss without foregoing potential for capital appreciation. In making investment decisions, we seek to invest in companies that we believe can generate positive risk-adjusted returns.

Table of Contents

We believe that the in-depth coverage and experience of our Investment Adviser will enable us to invest throughout various stages of the economic and market cycles and to provide us with ongoing market insights in addition to a significant investment sourcing engine.

e) Longer Investment Horizon with Attractive Publicly Traded Model

Unlike private equity and venture capital funds, we are not subject to standard periodic capital return requirements. Such requirements typically stipulate that funds raised by a private equity or venture capital fund, together with any capital gains on such invested funds, can only be invested once and must be returned to investors after a pre-agreed time period. We believe that our flexibility to make investments with a long-term view and without the capital return requirements of traditional private investment vehicles enables us to generate attractive returns on invested capital and to be a better long-term partner for our portfolio companies.

Competition

Our primary competitors provide financing to middle-market companies and include other BDCs, commercial and investment banks, commercial finance companies and, to the extent they provide an alternative form of financing, private equity funds. Additionally, alternative investment vehicles, such as hedge funds, frequently invest in middle-market companies. As a result, competition for investment opportunities at middle-market companies can be intense. However, we believe that there has been a reduction in the amount of debt capital available to middle-market companies since the downturn in the credit markets, which began in mid-2007. We believe this has resulted in a less competitive environment for making new investments.

Many of our competitors are substantially larger and have considerably greater financial, technical and marketing resources than we do. For example, we believe some competitors have a lower cost of funds and access to funding sources that are not available to us. In addition, some of our competitors have higher risk tolerances or different risk assessments, which could allow them to consider a wider variety of investments and establish more relationships than us. Furthermore, many of our competitors are not subject to the regulatory restrictions that the 1940 Act imposes on us as a BDC. See Risk Factors Risks Relating to our Business and Structure We operate in a highly competitive market for investment opportunities in the accompanying prospectus for more information.

Leverage

We maintain a multi-currency \$315.0 million senior secured Credit Facility which matures on June 25, 2012 and is secured by substantially all of our investment portfolio assets (excluding the assets of SBIC LP). As of September 30, 2011, we had \$240.9 million outstanding on the Credit Facility with a weighted average interest rate at the time of 1.27% and had \$74.1 million of unused borrowing capacity. Pricing of borrowings under our Credit Facility is set at 100 basis points over LIBOR. We believe that our capital resources will provide us with the flexibility to take advantage of market opportunities when they arise. In addition, any future additional debt capital we incur, including refinancing the debt outstanding under our Credit Facility, to the extent it is available under current credit market conditions, may be issued at a higher cost and on less favorable terms and conditions than our current Credit Facility. See Recent Developments in this prospectus supplement and Management s Discussion and Analysis of Financial Condition and Results of Operations Liquidity and Capital Resources in the accompanying prospectus for more information.

As of September 30, 2011, SBIC LP had drawn \$150.0 million, with a weighted average interest rate of 3.70%, exclusive of 3.43% of upfront fees. SBA debentures offer competitive terms such as being non-recourse to us, a 10-year maturity, semi-annual interest payments, not requiring principal payments prior to maturity and may be prepaid at any time without penalty. The SBA debentures are secured by all the investment portfolio assets of SBIC LP and have a superior claim over such assets. See Regulation in the accompanying prospectus for more information.

S-5

Operating and Regulatory Structure

Our investment activities are managed by PennantPark Investment Advisers and supervised by our board of directors, a majority of whom are independent of us. Under our investment management agreement (the Investment Management Agreement), we have agreed to pay our Investment Adviser an annual base management fee based on our average adjusted gross assets as well as an incentive fee based on our investment performance. See Certain Relationships and Transactions Investment Management Agreement in the accompanying prospectus for more information.

We have also entered into an administration agreement (the Administration Agreement) with the Administrator. Under our Administration Agreement, we have agreed to reimburse the Administrator for our allocable portion of overhead and other expenses incurred by the Administrator in performing its obligations under our Administration Agreement, including rent and our allocable portion of the costs of compensation and related expenses of our chief compliance officer, chief financial officer and their respective staffs. See Certain Relationships and Transactions Administration Agreement in the accompanying prospectus for more information.

As a BDC, we are required to comply with certain regulatory requirements. Also, while we are permitted to finance investments using debt, our ability to use debt is limited in certain significant respects. See Regulation in the accompanying prospectus for more information. We have elected, and intend to qualify annually, to be treated for federal income tax purposes under the Code as a RIC. See Material U.S. Federal Income Tax Considerations in the accompanying prospectus for more information.

Our wholly-owned subsidiary, SBIC LP, received a license from the SBA to operate as an SBIC under Section 301(c) of the 1958 Act and is regulated by the SBA. The SBA regulates, among other matters, SBIC LP s investing activities and periodically examines its operations. We serve as the investment adviser and administrator to SBIC LP. See Regulation in the accompanying prospectus for more information.

Use of Proceeds

We may use the net proceeds from selling securities pursuant to this prospectus supplement to reduce outstanding obligations under our Credit Facility, to invest in new or existing portfolio companies or for other general corporate purposes. See Use of Proceeds in this prospectus supplement for information regarding our outstanding borrowings as of September 30, 2011, the corresponding interest rate charged on such borrowings as of that date and the length of time that it may take us to invest any proceeds in new or existing portfolio companies.

Dividends on Common Stock

We intend to continue to distribute quarterly dividends to our common stockholders. Our quarterly dividends, if any, are determined by our board of directors. See Distributions in the accompanying prospectus for more information.

Dividend Reinvestment Plan

We have adopted an opt-out dividend reinvestment plan that provides for reinvestment of our dividend distributions on behalf of our stockholders unless a stockholder elects to receive cash. As a result, if our board of directors authorizes, and we declare, a cash dividend, then our stockholders who have not opted out of our dividend reinvestment plan will have their cash dividends automatically reinvested in additional shares of our common stock rather than receiving the cash dividends. Registered stockholders must notify our transfer agent in writing if they wish to opt-out of the dividend reinvestment plan. See Dividend Reinvestment Plan in the accompanying prospectus for more information.

Recent Developments

Set forth below are certain preliminary estimates of our financial condition and results of operations for the three months ended December 31, 2011. These estimates are subject to the completion of our financial closing procedures and are not a comprehensive statement of our financial results for the three months ended December 31, 2011. We advise you that our actual results may differ materially from these estimates as a result of the completion of our financial closing procedures, final adjustments and other developments arising between now and the time that our financial results for the three months ended December 31, 2011 are finalized.

Net investment income is estimated to have totaled between \$0.31 and \$0.33 per share for the three months ended December 31, 2011.

Net asset value as of December 31, 2011 is estimated to be between \$10.15 and \$10.20 per share.

We intend to announce final results of operations for the three months ended December 31, 2011 on February 8, 2012 after the close of the financial markets.

The preliminary financial data included herein have been prepared by, and is the responsibility of, management. KPMG LLP, our independent registered public accounting firm, has not audited, reviewed, compiled or performed any procedures with respect to the accompanying preliminary financial data. Accordingly, KPMG LLP does not express an opinion or any other form of assurance with respect thereto.

We are currently in discussions with our existing lenders and others to amend and restate our existing \$315.0 million senior secured revolving Credit Facility which is scheduled to mature in June of this year. We currently expect the amended and restated credit facility to be of a similar size to our existing Credit Facility, to have a four-year maturity, with a one-year term out period following its third year, to have the same security to the same extent as in place for our existing Credit Facility and to include customary covenants, including a minimum asset coverage and minimum equity covenant. The amended and restated credit facility is not fully committed and the size and terms of such credit facility remain subject to change. Further, no assurances can be given that we will successfully enter into such an amended and restated credit facility.

Our Corporate Information

Our administrative and principal executive offices are located at 590 Madison Avenue, 15th Floor, New York, NY 10022. Our common stock is quoted on the NASDAQ Global Select Market under the symbol PNNT. Our phone number is (212) 905-1000, and our Internet website address is www.pennantpark.com. Information contained on our website is not incorporated by reference into this prospectus supplement or the accompanying prospectus, and you should not consider information contained on our website to be part of this prospectus supplement or accompanying prospectus. We file periodic reports, proxy statements and other information with the SEC. You may read and copy the materials that we file with the SEC at the SEC s Public Reference Room at 100 F Street, N.E., Washington, D.C. 20549. You may obtain information on the operation of the Public Reference Room by calling the SEC at 1-800-SEC-0330. In addition, the SEC maintains an internet site at www.sec.gov that contains material that we file with the SEC on the EDGAR Database.

S-7

FEES AND EXPENSES

The following table will assist you in understanding the various costs and expenses that an investor in shares of our common stock will bear directly or indirectly. However, we caution you that some of the percentages indicated in the table below are estimates and may vary. The following table should not be considered a representation of our future expenses. Actual expenses may be greater or less than shown. Except where the context suggests otherwise, whenever this prospectus supplement or the accompanying prospectus contains a reference to fees or expenses paid by you or us or that we will pay fees or expenses, stockholders will indirectly bear such fees or expenses as investors in us.

Stockholder transaction expenses (as a percentage of the offering price)	
Sales load	$3.22\%^{(1)}$
Offering expenses	$0.48\%^{(2)}$
Total stockholder transaction expenses	3.70%
Estimated annual expenses (as a percentage of average net assets attributable to common shares)(3)	
Management fees	$3.28\%^{(4)}$
Incentive fees payable under the Investment Management Agreement	$3.06\%^{(5)}$
Interest payments on borrowed funds	$1.43\%^{(6)}$
Other expenses	1.21% ⁽⁷⁾
Total estimated annual expenses	$8.98\%^{(8)}$

- (1) The underwriting discounts and commissions with respect to the shares sold in this offering, which is a one-time fee, is the only sales load paid in connection with this offering.
- (2) Amount reflects estimated offering expenses of approximately \$460,000 and is based on the offering of 9,000,000 shares at the offering price of \$10.55 per share.
- (3) Net assets attributable to common shares equals average net assets at September 30, 2011 plus the anticipated net proceeds from this offering.
- (4) The contractual management fee is calculated at an annual rate of 2.00% of our average adjusted gross total assets. See Certain Relationships and Transactions Investment Management Agreement in the accompanying prospectus.
- (5) The portion of incentive fees paid with respect to net investment income is based on actual amounts incurred during the three months ended September 30, 2011, annualized for a full year. Such incentive fees are based on performance, vary from year to year and are not paid unless our performance exceeds specified thresholds. Incentive fees in respect of net investment income do not include incentive fees in respect of net capital gains. The portion of our incentive fee paid in respect of net capital gains is determined and payable in arrears as of the end of each calendar year (or upon termination of the Investment Management Agreement, as of the termination date) and equals 20.0% of our realized capital gains, if any, on a cumulative basis from inception through the end of each calendar year, computed net of all realized capital losses and unrealized capital depreciation on a cumulative basis, less the aggregate amount of any previously paid capital gain incentive fees. As of September 30, 2011, our unrealized capital gains did not exceed our cumulative realized and unrealized capital losses. As we cannot predict our future net investment income or capital gains, the incentive fee paid in future years, if any, may be substantially different than the fee earned during the three months ended September 30, 2011. For more detailed information about the incentive fee, please see Certain Relationships and Transactions-Investment Management Agreement in the accompanying prospectus for more information.
- (6) As of September 30, 2011, we had \$74.1 million of unused borrowing capacity, subject to maintenance of the applicable total assets to debt ratio of 200%, and \$240.9 million in borrowings outstanding under our \$315.0 million Credit Facility. As of September 30, 2011, SBIC LP had \$150.0 million outstanding with a weighted average interest rate of 3.70%, exclusive of the 3.43% of upfront fees, (4.04% inclusive of the 3.43%). We may use the net proceeds of this offering to repay outstanding obligations under our Credit Facility. After completing this offering, we may continue to borrow under our Credit Facility to finance our investment objectives. We have estimated the annual interest expense on borrowed funds and caution you that our actual interest expense will depend on prevailing interest rates and our rate of borrowing, which may be substantially higher than the estimate provided in this table. See Risk

Factors Risks Relating To Our Business and Structure We currently use borrowed funds to make investments and are exposed to the typical risks associated with leverage in the accompanying prospectus for more information.

(7) Other expenses includes our general and administrative expenses, professional fees, directors fees, insurance costs, expenses of our dividend reinvestment plan and the expenses of the Investment Adviser reimbursable under our Investment Management Agreement and of the Administrator reimbursable under our Administration Agreement. Such expenses are based on actual other expenses for the three months ended September 30, 2011 annualized for a full year. See the Consolidated Statement of Operations in our Consolidated Financial Statements in the accompanying prospectus for more information.

S-8

Table of Contents

(8) Total estimated annual expenses as a percentage of net assets attributable to common shares, to the extent we borrow money to make investments, are higher than the total estimated annual expenses percentage would be for a company that is not leveraged. We may borrow money to leverage our net assets and increase our total assets. The SEC requires that the total estimated annual expenses percentage be calculated as a percentage of net assets (defined as total assets less indebtedness) rather than total assets, which include assets that have been funded with borrowed money. For a presentation and calculation of total estimated annual expenses based on average total assets, see page 38 of the accompanying prospectus.

Example

The following example illustrates the projected dollar amount of total cumulative expenses that you would pay on a \$1,000 hypothetical investment in common shares, assuming (1) a 3.22% sales load (underwriting discounts and commissions) and offering expenses totaling 0.48%, (2) total net annual expenses of 5.92% of average net assets attributable to common shares as set forth in the table above (other than performance-based incentive fees) and (3) a 5% annual return:

	1 Year	3 Years	5 Years	10 Years
Total expenses incurred	\$ 94	\$ 206	\$ 316	\$ 582

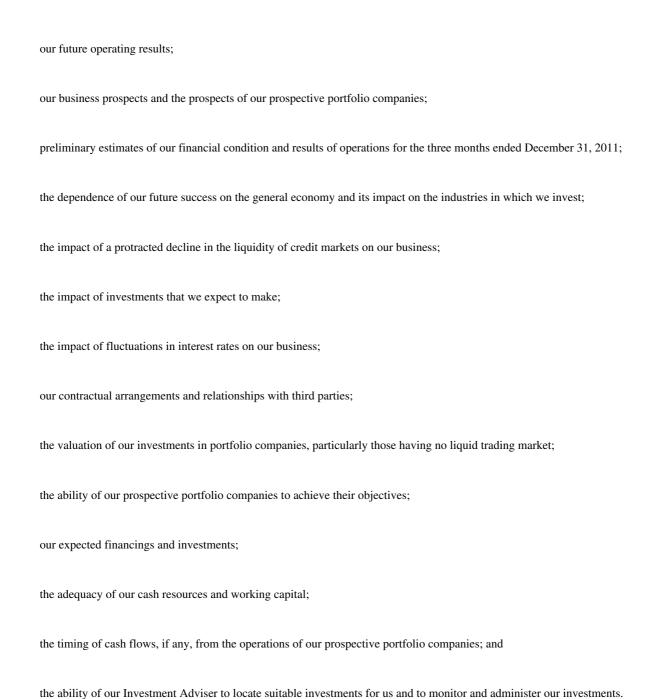
This example and the expenses in the table above should not be considered a representation of our future expenses. Actual expenses may be greater or less than those assumed. The table above is to assist you in understanding the various costs and expenses that an investor in our common stock will bear directly or indirectly. While the example assumes, as required by the SEC, a 5% annual return, our performance will vary and may result in a return greater or less than 5%. Assuming a 5% annual return, the incentive fee under our Investment Management Agreement would not be earned or payable and is not included in the example. If we achieve sufficient returns on our investments, including through the realization of capital gains, to trigger an incentive fee of a material amount, our expenses, and returns to our investors, would be higher. The example assumes that all dividends and distributions are reinvested at net asset value. Depending upon the market value of our common stock, reinvestment of dividends and distributions under our dividend reinvestment plan may occur at a price per share that differs from, and which could be lower than, net asset value. See Distributions and additional information regarding our dividend reinvestment plan in the accompanying prospectus.

S-9

We use words such as anticipates, believes,

FORWARD-LOOKING STATEMENTS

This prospectus supplement contains statements that constitute forward-looking statements, which relate to us and our consolidated subsidiaries regarding future events or our future performance or financial condition. These forward-looking statements are not historical facts, but rather are based on current expectations, estimates and projections about our industry, our beliefs and our assumptions. The forward-looking statements contained in this prospectus supplement involve risks and uncertainties, including statements as to:



intends, seeks, plans, statements. You should not place undue reliance on the forward looking statements as our actual results could differ materially from those projected in the forward-looking statements for any reason, including the factors set forth in the accompanying prospectus entitled Risk Factors

estimates and similar expressions to identify forward-lookir

Table of Contents 17

expects,

and elsewhere in this prospectus supplement.

Although we believe that the assumptions on which these forward-looking statements are based are reasonable, any of those assumptions could prove to be inaccurate, and as a result, the forward-looking statements based on those assumptions also could be inaccurate. Important assumptions include our ability to originate new loans and investments, certain margins and levels of profitability and the availability of additional capital. In light of these and other uncertainties, the inclusion of a projection or forward-looking statement in this prospectus supplement should not be regarded as a representation by us that our plans and objectives will be achieved.

We have based the forward-looking statements included in this prospectus supplement on information available to us on the date of this prospectus supplement, and we assume no obligation to update any such forward-looking statements. Although we undertake no obligation to revise or update any forward-looking statements in this prospectus supplement, whether as a result of new information, future events or otherwise, you are advised to consult any additional disclosures that we may make directly to you or in the future that we may file with SEC including annual and quarterly reports on Form 10-K/Q and current reports on Form 8-K.

You should understand that, under Sections 27A(b)(2)(B) of the Securities Act of 1933, as amended (the Securities Act), and Section 21E(b)(2)(B) of the Securities Exchange Act of 1934, as amended (the Exchange Act), the safe harbor provisions of the Private Securities Litigation Reform Act of 1995, do not apply to statements made in connection with any offering of securities pursuant to this prospectus supplement or in periodic reports we file under the Exchange Act.

S-10

USE OF PROCEEDS

We estimate that the net proceeds we will receive from the sale of 9,000,000 shares of our common stock in this offering will be approximately \$91.4 million (or approximately \$105.2 million if the underwriters fully exercise their overallotment option), in each case based on a public offering price of \$10.55 per share, after deducting the underwriting discounts and commissions of approximately \$3.1 million (or approximately \$3.5 million if the underwriters fully exercise their overallotment option) payable by us and estimated offering expenses of approximately \$460,000 payable by us.

We may use the net proceeds from selling securities pursuant to this prospectus supplement to reduce outstanding obligations under our Credit Facility, to invest in new or existing portfolio companies or for other general corporate purposes. Affiliates of certain of the underwriters serve as lenders under our Credit Facility and thereby may receive proceeds from this offering that are used to reduce our outstanding obligations under our Credit Facility.

As of September 30, 2011, we had \$74.1 million of unused borrowing capacity, subject to maintenance of the applicable total assets to debt ratio of 200%, and \$240.9 million in borrowings outstanding under our \$315.0 million Credit Facility. Borrowings under our Credit Facility bear interest at an annual rate equal to LIBOR plus 100 basis points per annum. At September 30, 2011, we had a weighted average interest rate on our Credit Facility at the time of 1.27%. The Credit Facility is a revolving facility with a stated maturity date of June 25, 2012 and is secured by substantially all of the assets in our investment portfolio, excluding assets of SBIC LP. Amounts repaid under our Credit Facility remain available for future borrowings. See Recent Developments in this prospectus supplement and Management s Discussion and Analysis of Financial Condition and Results of Operations in the accompanying prospectus for more information.

We may invest the net proceeds from selling securities pursuant to this prospectus supplement in new or existing portfolio companies, and such investments may take up to a year from the closing of this offering, in part because privately negotiated investments in illiquid securities or private middle-market companies require substantial due diligence and structuring. During this period, we may use the net proceeds from this offering to reduce then-outstanding obligations under our credit facility, which may dilute our net asset value per share, or to invest such proceeds in cash equivalents, U.S. government securities and other high-quality debt investments that mature in one year or less. We expect to earn yields on such investments, if any, that are lower than the interest income that we anticipate receiving in respect of investments in non-temporary investments. As a result, any distributions we make during this investment period may be lower than the distributions that we would expect to pay when such proceeds are fully invested in non-temporary investments. The management fee payable by us will not be reduced while our assets are invested in any such securities. See Regulation Temporary Investments in the accompanying prospectus for more information.

S-11

CAPITALIZATION

The following table sets forth our cash and capitalization on September 30, 2011 (1) on an actual basis and (2) on an as-adjusted basis to reflect the effects of the sale of 9,000,000 shares of our common stock based on the public offering price of \$10.55 per share (\$10.21 per share net of the sales load) and \$460,000 of offering expenses. The as-adjusted information is illustrative only; our capitalization following the completion of this offering is subject to further adjustments. You should read this table together with Use of Proceeds set forth in this prospectus supplement and in the accompanying prospectus. You should also read this table with our Consolidated Financial Statements and related notes thereto, in conjunction with Recent Developments in this prospectus supplement and Management s Discussion and Analysis of Financial Condition and Results of Operations in the accompanying prospectus for more information.

As of September 30, 2011 (unaudited) As adjusted for the offering⁽¹⁾ Actual Cash equivalents \$ 71,604,519 \$ 163,034,519 Total assets 928,738,214 1,020,168,214 Borrowings under the Credit Facility (cost \$240,900,000) 238,792,125 238,792,125 Borrowings under SBA debentures (cost \$150,000,000) 150,000,000 150,000,000 Stockholders Equity Common stock, 45,689,781 and 54,689,781 shares, as-adjusted, are issued and outstanding, respectively. Par value is \$0.001 per share and 100,000,000 shares are authorized. 45,690 54,690 Paid in capital in excess of par value 540,603,020 632,024,020 Undistributed net investment income 8,326,854 8,326,854 Accumulated net realized loss on investments (49,651,922) (49,651,922) Net unrealized depreciation on investments (38,774,321)(38,774,321) Net unrealized depreciation on Credit Facility 2,107,875 2,107,875 Total stockholders equity 462,657,196 554,087,196 Total capitalization \$851,449,321 \$ 942,879,321

S-12

⁽¹⁾ Does not include the underwriters over-allotment option.

PRICE RANGE OF COMMON STOCK

Our common stock is traded on the NASDAQ Global Select Market under the symbol PNNT. The following table lists the high and low closing sale price for our common stock, the closing sale price as a percentage of net asset value, or NAV, and quarterly dividends per share since fiscal year end September 30, 2008. On January 23, 2012, the last reported closing price of our common stock was \$10.78 per share.

		Closing Sales Price		Price to Price to		Dividends
Period	$NAV^{(1)}$	High	Low	NAV ⁽²⁾	NAV ⁽²⁾	Declared
Fiscal year ending September 30, 2012						
Second quarter (as of January 23, 2012)	\$ N/A	\$ 11.06	\$ 10.31	N/A%	N/A%	\$ N/A
First quarter	N/A	11.02	8.57	N/A	N/A	0.28
Fiscal year ending September 30, 2011						
Fourth quarter	10.13	11.52	8.89	114	88	0.27
Third quarter	11.08	12.43	10.97	112	99	0.27
Second quarter	11.30	13.05	11.21	115	99	0.27
First quarter	11.14	12.75	10.60	114	95	0.26
Fiscal year ending September 30, 2010						
Fourth quarter	10.69	10.69	9.17	100	86	0.26
Third quarter	10.94	11.84	9.02	108	82	0.26
Second quarter	11.07	10.77	8.88	97	80	0.26
First quarter	11.86	9.15	7.63	77	64	0.25
Fiscal year ended September 30, 2009						
Fourth quarter	11.85	9.06	6.28	76	53	0.24
Third quarter	11.72	7.65	3.85	65	33	0.24
Second quarter	12.00	4.05	2.64	34	22	0.24
First quarter	10.24	7.81	2.35	76	23	0.24
Fiscal year ended September 30, 2008						
Fourth quarter	10.00	8.50	5.92	85	59	0.24
Third quarter	10.77	8.60	7.05	80	65	0.22
Second quarter	10.26	11.31	8.38	110	82	0.22
First quarter	12.07	14.49	9.08	120	75	0.22

⁽¹⁾ NAV per share is determined as of the last day in the relevant quarter and therefore may not reflect the NAV per share on the date of the high and low sales prices. The NAVs shown are based on outstanding shares at the end of each period. See Determination of Net Asset Value in the accompanying prospectus for more information.

⁽²⁾ Calculated as of the respective high or low closing sales price divided by the quarter-end NAV.

Shares of BDCs may trade at a market price that is less than the NAV that is attributable to those shares. Our shares have traded above and below our NAV. Our shares traded on the NASDAQ Global Select Market at \$8.92 and \$10.61 as of September 30, 2011 and September 30, 2010, respectively. Our NAV was \$10.13 and \$10.69 per share, as of September 30, 2011 and September 30, 2010, respectively. The possibility that our shares of common stock will trade at a discount from NAV or at a premium that is unsustainable over the long term is separate and distinct from the risk that our NAV will decrease. It is not possible to predict whether our shares will trade at, above or below NAV in the future.

SELECTED FINANCIAL DATA

We have derived the financial information below from our audited and unaudited financial data and, in the opinion of management, such information reflects all adjustments (consisting of normal recurring adjustments) that are necessary to present fairly the results of such periods. The Consolidated Statement of Operations data, Per share data and Consolidated Statement of Assets and Liabilities data for the fiscal years ended September 30, 2011, 2010, 2009, 2008 and for the period from January 11, 2007 (inception) through September 30, 2007 are derived from our Consolidated Financial Statements which have been audited by KPMG LLP, our independent registered public accounting firm. These selected financial data should be read in conjunction with our Consolidated Financial Statements and related notes thereto and Management s Discussion and Analysis of Financial Condition and Results of Operations in the accompanying prospectus.

(Dollar amounts in thousands, except per share data)	Year en Septemb 2011	er 30,		ear ended tember 30, 2010		ar ended tember 30, 2009		ear ended tember 30, 2008	For the period fro January 11, 2007 (inception) through September 30, 2007	
Consolidated Statement of Operations data:										
Total investment income	\$ 91	,738	\$	60,140	\$	45,119	\$	39,811	\$	13,107
Net expenses before base management	Ψ /1	,,,,,	Ψ	00,1.0	Ψ	.0,119	Ψ.	05,011	Ψ	10,107
fee waiver	39	.093		28,065		22,400		21,676		6,444
Net expenses after base management fee		,		Ź		,		,		,
waiver ⁽¹⁾	39	,093		28,065		22,400		21,255		5,803
Net investment income	52	,645		32,075		22,719		18,556		7,304
Net realized and unrealized (loss) gain	(42	,382)		(15,539)		13,083		(59,259)		(24,004)
Net increase (decrease) in net assets										
resulting from operations	10	,263		16,535		35,802		(40,703)		(16,699)
Per share data:										
Net asset value (at period end)	1	0.13		10.69		11.85		10.00		12.83
Net investment income ⁽²⁾		1.25		1.09		1.08		0.88		0.35
Net realized and unrealized (loss) gain ⁽²⁾	(1.01)		(0.53)		0.62		(2.81)		(1.15)
Net increase (decrease) in net assets										
resulting from operations ⁽²⁾		0.24		0.56		1.70		(1.93)		(0.80)
Distributions declared ^{(2),(6)}	(1.10)		(1.09)		(0.96)		(0.90)		(0.36)
Consolidated Statement of Assets and Li	abilities d	ata (at p	eriod e	nd):						
Total assets	928	,738		711,494		512,381		419,811		555,008
Total investment portfolio	827	,549		664,724		469,760		372,148		291,017
Borrowings outstanding	388	$,792_{(5)}$		233,641 ₍₅₎		175,475 ₍₅₎		202,000		10,000
Payable for investments purchased and										
unfunded investments		,705		74,988		25,821				273,334
Total net asset value	462	,657		386,575		300,580		210,728		270,393
Other data:										
Total return ⁽³⁾	(7.37)%		44.79%		30.39%		(38.58)		(8.29)%
Number of portfolio companies (at										
period end) ⁽⁴⁾		48		43		42		37		38
Yield on debt portfolio (at period end) ⁽⁴⁾		13.3%		12.7%		11.4%		11.1%		10.1%

 $^{(1) \}quad \text{The base management fee waiver was in effect from inception through March 31, 2008}.$

(2)	Based on the weighted average shares outstanding for the respective periods.
(3)	Based on the change in market price per share during the periods and takes into account dividends and distributions, if any, reinvested in accordance with our dividend reinvestment plan. Total return is not annualized for a period less than one year.
(4)	Unaudited.
(5)	At fair value in the case of our Credit Facility.

S-14

(6) Determined based on taxable income calculated in accordance with income tax regulations which may differ from amounts determined under U.S. generally

accepted accounting principles.

Selected Quarterly Data (Unaudited)

(dollar amounts in thousands, except per share data)

	2011				
	Q4	Q3	Q2	Q1	
Total investment income	\$ 26,139	\$ 22,908	\$ 22,712	\$ 19,979	
Net investment income	\$ 15,095	\$ 13,220	\$ 13,159	\$ 11,171	
Net realized and unrealized (loss) gain	\$ (46,260)	\$ (10,901)	\$ 428	\$ 14,351	
Net (decrease) increase in net assets resulting from operations	\$ (31,165)	\$ 2,319	\$ 13,587	\$ 25,522	
Earnings per common share	\$ (0.68)	\$ 0.29	\$ 0.32	\$ 0.31	
Net asset value per share at the end of the quarter	\$ 10.13	\$ 11.08	\$ 11.30	\$ 11.14	
Market value per share at the end of the quarter	\$ 8.92	\$ 11.21	\$ 11.92	\$ 12.25	

	2010			
	Q4	Q3	Q2	Q1
Total investment income	\$ 16,681	\$ 16,335	\$ 13,525	\$ 13,599
Net investment income	\$ 8,957	\$ 8,821	\$ 7,059	\$ 7,238
Net realized and unrealized (loss) gain	\$ (2,326)	\$ (4,561)	\$ (10,090)	\$ 1,438
Net increase (decrease) in net assets resulting from operations	\$ 6,630	\$ 4,260	\$ (3,031)	\$ 8,676
Earnings per common share	\$ 0.20	\$ 0.13	\$ (0.11)	\$ 0.34
Net asset value per share at the end of the quarter	\$ 10.69	\$ 10.94	\$ 11.07	\$ 11.86
Market value per share at the end of the quarter	\$ 10.61	\$ 9.55	\$ 10.37	\$ 8.92

	2009			
	Q4	Q3	Q2	Q1
Total investment income	\$ 11,847	\$ 10,770	\$ 10,425	\$ 12,077
Net investment income	\$ 6,018	\$ 5,666	\$ 5,267	\$ 5,768
Net realized and unrealized gain (loss)	\$ 20,162	\$ (6,486)	\$ 36,932	\$ (37,525)
Net increase (decrease) in net assets resulting from operations	\$ 26,180	\$ (820)	\$ 42,199	\$ (31,757)
Earnings per common share	\$ 1.23	\$ (0.04)	\$ 2.00	\$ (1.51)
Net asset value per share at the end of the quarter	\$ 11.85	\$ 11.72	\$ 12.00	\$ 10.24
Market value per share at the end of the quarter	\$ 8.11	\$ 7.10	\$ 3.75	\$ 3.61

	2008			
	Q4	Q3	Q2	Q1
Total investment income	\$ 11,431	\$ 9,662	\$ 9,714	\$ 9,004
Net investment income	\$ 5,434	\$ 3,941	\$ 4,449	\$ 4,732
Net realized and unrealized gain (loss)	\$ (16,475)	\$ 11,263	\$ (37,778)	\$ (16,269)
Net increase (decrease) in net assets resulting from operations	\$ (11,041)	\$ 15,204	\$ (33,329)	\$ (11,537)
Earnings per common share	\$ (0.53)	\$ 0.72	\$ (1.58)	\$ (0.54)
Net asset value per share at the end of the quarter	\$ 10.00	\$ 10.77	\$ 10.26	\$ 12.07
Market value per share at the end of the quarter	\$ 7.41	\$ 7.21	\$ 8.51	\$ 10.02

		2007	
	Q4	Q3	Q2*
Total investment income	\$ 6,909	\$ 5,425	\$ 773
Net investment income	\$ 4,348	\$ 3,208	\$ (251)
Net realized and unrealized gain (loss)	\$ (18,870)	\$ (5,152)	\$ 18
Net (decrease) in net assets resulting from operations	\$ (14,522)	\$ (1,944)	\$ (234)
Earnings per common share	\$ (0.70)	\$ (0.09)	\$ (0.01)
Net asset value per share at the end of the quarter	\$ 12.83	\$ 13.74	\$ 12.08
Market value per share at the end of the quarter	\$ 13.40	\$ 14.04	(1)

^{*} From January 11, 2007 (inception of operations) through March 31, 2007.

⁽¹⁾ Our common shares began trading on April 19, 2007.

UNDERWRITING

We intend to offer the shares through the underwriters named in the table below. Morgan Stanley & Co. LLC, Goldman, Sachs & Co., RBC Capital Markets, LLC, Credit Suisse Securities (USA) LLC, Stifel, Nicolaus & Company, Incorporated and SunTrust Robinson Humphrey, Inc. are acting as joint bookrunners and representatives of the several underwriters. Subject to the terms and conditions described in an underwriting agreement among us and the underwriters, we have agreed to sell to the underwriters, and each underwriter has severally agreed to purchase from us, the number of shares set forth opposite the underwriter s name.

Underwriter Names	Number of Shares
Morgan Stanley & Co. LLC	3,060,000
Goldman, Sachs & Co.	1,980,000
RBC Capital Markets, LLC	1,260,000
Credit Suisse Securities (USA) LLC	900,000
Stifel, Nicolaus & Company, Incorporated	900,000
SunTrust Robinson Humphrey, Inc.	900,000
Total	9,000,000

The underwriting agreement provides that the obligations of the underwriters to purchase the shares included in this offering are subject to certain conditions precedent, including the absence of any material adverse change in our business and the receipt of certain certificates, opinions and letters from us, our counsel and our independent registered public accounting firm. The underwriters are committed to purchase all shares included in this offering, other than those shares covered by the over-allotment option described below, if they purchase any of the shares. The underwriters reserve the right to withdraw, cancel or modify offers to the public and to reject orders in whole or in part.

We have agreed to indemnify the several underwriters against certain liabilities, including liabilities under the Securities Act, or to contribute to payments the underwriters may be required to make in respect of those liabilities.

Commissions and Discounts

The underwriters have advised us that they propose initially to offer the shares to the public at the public offering price on the cover page of this prospectus supplement and to dealers at that price less a concession not in excess of \$0.20 per share. The underwriters may allow, and the dealers may reallow, a discount not in excess of \$0.07 per share to other dealers. After the public offering, the public offering price, concession and discount may be changed.

The following table shows the per share and total underwriting discounts and commissions we will pay to the underwriters assuming both no exercise and full exercise of the underwriters overallotment option to purchase up to an additional 1,350,000 shares.

	Per Share	Without Option	With Option
Public offering price	\$ 10.55	\$ 94,950,000	\$ 109,192,500
Underwriting discount	\$ 0.34	\$ 3,060,000	\$ 3,519,000
Proceeds to PennantPark Investment Corporation (before offering expenses of			
\$460,000)	\$ 10.21	\$ 91.890.000	\$ 105,673,500

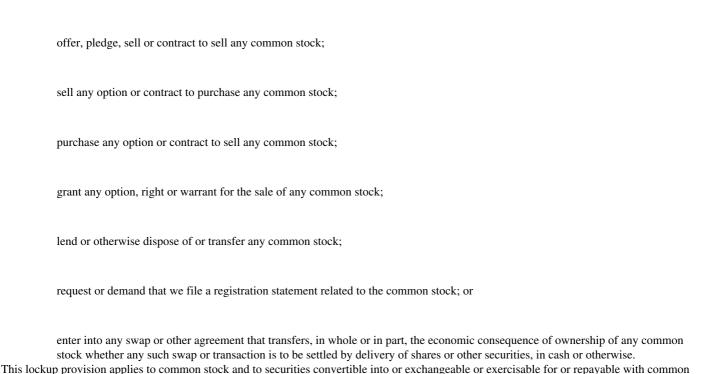
Overallotment Option

We have granted an option to the underwriters to purchase up to 1,350,000 additional shares at the public offering price less the underwriting discount. The underwriters may exercise this option for 30 days from the date of this prospectus supplement solely to cover any overallotments. If the underwriters exercise this option, they will be obligated, subject to conditions contained in the underwriting agreement, to purchase the additional shares approximately proportionate to that underwriter s initial purchase commitment.

No Sales of Similar Securities

We have agreed, with exceptions, not to sell or transfer any common stock for 90 days after the date of this prospectus without first obtaining the written consent of Morgan Stanley & Co. LLC.

Our executive officers and directors, PennantPark Investment Advisers, LLC, and Pennant Park Investment Administration, LLC have agreed, with exceptions, not to sell or transfer any common stock for 90 days after the date of this prospectus supplement without first obtaining the written consent of Morgan Stanley & Co. LLC. Specifically, we and these other individuals and entities have agreed not to directly or indirectly:



Quotation on the NASDAQ Global Select Market

Our common stock is quoted on The NASDAQ Global Select Market under the symbol PNNT.

Price Stabilization and Short Positions

agreement later acquires the power of disposition.

Until the distribution of the shares is completed, SEC rules may limit the underwriters from bidding for and purchasing our common stock. However, the underwriters may engage in transactions that stabilize the price of the common stock, such as bids or purchases to peg, fix or maintain that price.

stock. It also applies to common stock owned now or acquired later by the person executing the agreement or for which the person executing the

If the underwriters create a short position in the common stock in connection with the offering, (i.e., if they sell more shares than are listed on the cover of this prospectus supplement), the underwriters may reduce that short position by purchasing shares in the open market. The underwriters may also elect to reduce any short position by exercising all or part of the overallotment option described above. In making this determination, the underwriters will consider, among other things, the price of shares available for purchase in the open market compared to the price at which the underwriters may purchase shares through the overallotment option. Purchases of the common stock to stabilize its price or to reduce a short position may cause the price of the common stock to be higher than it might be in the absence of such purchases.

The underwriters may also impose a penalty bid. This occurs when a particular underwriter repays to the underwriters a portion of the underwriting discount received by it because the representatives have repurchased shares sold by or for the account of such underwriter in stabilizing or short covering transactions.

S-18

Table of Contents

Neither we nor the underwriters make any representation or prediction as to the magnitude of any effect that the transactions described above may have on the price of the common stock. In addition, neither we nor the underwriters make any representation that the underwriters will engage in these transactions or that these transactions, once commenced, will not be discontinued without notice.

Electronic Delivery

The underwriters may make prospectuses available in electronic (PDF) format. A prospectus in electronic (PDF) format may be made available on a web site maintained by the underwriters, and the underwriters may distribute such prospectuses electronically. The underwriters may allocate a limited number of shares for sale to their online brokerage customers.

Other Relationships

The underwriters and their respective affiliates are full service financial institutions engaged in various activities, which may include securities trading, commercial and investment banking, financial advisory, investment management, investment research, principal investment, hedging, financing and brokerage activities. The underwriters and their affiliates have provided in the past to PennantPark Investment and may provide from time to time in the future in the ordinary course of their business certain commercial banking, financial advisory, investment banking and other services to PennantPark Investment for which they received or will receive customary fees and expenses. In particular, the underwriters or their affiliates may execute transactions with or on behalf of PennantPark Investment. In addition, the underwriters or their affiliates may act as arrangers, underwriters or placement agents for companies whose securities are sold to PennantPark Investment.

In the ordinary course of their various business activities, the underwriters or their affiliates may also trade in our securities, securities of our portfolio companies or other financial instruments related thereto for their own accounts or for the account of others and may extend loans or financing directly or through derivative transactions to PennantPark Investment or any of the portfolio companies. The underwriters and their respective affiliates may also make investment recommendations and/or publish or express independent research views in respect of such securities or instruments and may at any time hold, or recommend to clients that they acquire, long and/or short positions in such securities and instruments.

We may purchase securities of third parties from the underwriters or their affiliates after the offering. However, we have not entered into any agreement or arrangement regarding the acquisition of any such securities, and we may not purchase any such securities. We would only purchase any such securities if, among other things, we identified securities that satisfied our investment needs and completed our due diligence review of such securities.

After the date of this prospectus supplement, the underwriters and their affiliates may from time to time obtain information regarding specific portfolio companies or us that may not be available to the general public. Any such information is obtained by the underwriters and their affiliates in the ordinary course of its business and not in connection with the offering of the common stock. In addition, after the offering period for the sale of our common stock, the underwriters or their affiliates may develop analyses or opinions related to PennantPark Investment or our portfolio companies and buy or sell interests in one or more of our portfolio companies on behalf of their proprietary or client accounts and may engage in competitive activities. There is no obligation on behalf of these parties to disclose their respective analyses, opinions or purchase and sale activities regarding any portfolio company or regarding PennantPark Investment to our stockholders.

Affiliates of certain of the underwriters serve as lenders under our Credit Facility and may serve as lenders under any amended and restated credit facility. Some of the underwriters and their affiliates were underwriters in connection with our initial public offerings and follow-on public offering for which they received customary fees. Affiliates of the underwriters may receive part of the proceeds of the offering by reason of the repayment of certain amounts outstanding under our Credit Facility.

S-19

Table of Contents

The principal business addresses of Morgan Stanley & Co. LLC, is 1585 Broadway, New York, NY 10036; Goldman, Sachs & Co. is 200 West Street, New York, NY 10282; RBC Capital Markets, LLC is Three World Financial Center, New York, NY 10281; Credit Suisse Securities (USA) LLC is Eleven Madison Avenue, New York, NY 10010; Stifel, Nicolaus & Company, Incorporated is 501 N. Broadway, St Louis, MO 63102 and SunTrust Robinson Humphrey, Inc is 3333 Peachtree Road, NE, Atlanta, GA 30326.

European Economic Area

In relation to each member state of the European Economic Area that has implemented the Prospectus Directive (each, a relevant member state), with effect from and including the date on which the Prospectus Directive is implemented in that relevant member state (the relevant implementation date), an offer of warrants and shares of common stock described in this prospectus may not be made to the public in that relevant member state prior to the publication of a prospectus in relation to the shares of common stock that has been approved by the competent authority in that relevant member state or, where appropriate, approved in another relevant member state and notified to the competent authority in that relevant member state, all in accordance with the Prospectus Directive, except that, with effect from and including the relevant implementation date, an offer of warrants may be made to the public in that relevant member state at any time:

to any legal entity which is a qualified investor as defined in the Prospectus Directive;

to fewer than 100 or, if the Relevant Member State has implemented the relevant provision of the 2010 PD Amending Directive, 150, natural or legal persons (other than qualified investors as defined in the Prospectus Directive), as permitted under the Prospectus Directive, subject to obtaining the prior consent of the relevant Manager or Managers nominated by the Issuer for any such offer; or

in any other circumstances falling within Article 3(2) of the Prospectus Directive.

For purposes of this provision, the expression an offer of shares to the public in any relevant member state means the communication in any form and by any means of sufficient information on the terms of the offer and the shares to be offered so as to enable an investor to decide to purchase the shares, as the expression may be varied in that member state by any measure implementing the Prospectus Directive in that member state, and the expression Prospectus Directive means Directive 2003/71/EC (and amendments thereto, including the 2010 PD Amending Directive, to the extent implemented in the Relevant Member State), and includes any relevant implementing measure in each relevant member state and the expression 2010 PD Amending Directive means Directive 2010/73/EU.

This EEA selling restriction is in addition to any other selling restrictions set out in this Prospectus.

United Kingdom

This prospectus is only being distributed to, and is only directed at, persons in the United Kingdom that are (i) investment professionals falling within Article 19(5) of the Financial Services and Markets Act 2000 (Financial Promotion) Order 2005 (the Order) or (ii) high net worth entities, and other persons to whom it may lawfully be communicated, falling within Article 49(2)(a) to (d) of the Order (each such person being referred to as a relevant person). The shares of common stock are only available to, and any invitation, offer or agreement to subscribe, purchase or otherwise acquire such shares of common stock will be engaged in only with, relevant persons.

Switzerland

This prospectus does not constitute an issue prospectus pursuant to Article 652a or Article 1156 of the Swiss Code of Obligations (CO) and the shares will not be listed on the SIX Swiss Exchange. Therefore, this prospectus may not comply with the disclosure standards of the CO and/or the listing rules (including any prospectus schemes) of the SIX Swiss Exchange. Accordingly, the shares may not be offered to the public in or from Switzerland, but only to a selected and limited circle of investors, which do not subscribe to the shares with a view to distribution.

S-20

Australia

This prospectus is not a formal disclosure document and has not been, nor will be, lodged with the Australian Securities and Investments Commission. It does not purport to contain all information that an investor or their professional advisers would expect to find in a prospectus or other disclosure document (as defined in the Corporations Act 2001 (Australia)) for the purposes of Part 6D.2 of the Corporations Act 2001 (Australia) or in a product disclosure statement for the purposes of Part 7.9 of the Corporations Act 2001 (Australia), in either case, in relation to the securities.

The securities are not being offered in Australia to retail clients as defined in sections 761G and 761GA of the Corporations Act 2001 (Australia). This offering is being made in Australia solely to wholesale clients for the purposes of section 761G of the Corporations Act 2001 (Australia) and, as such, no prospectus, product disclosure statement or other disclosure document in relation to the securities has been, or will be, prepared.

This prospectus does not constitute an offer in Australia other than to wholesale clients. By submitting an application for our securities, you represent and warrant to us that you are a wholesale client for the purposes of section 761G of the Corporations Act 2001 (Australia). If any recipient of this prospectus is not a wholesale client, no offer of, or invitation to apply for, our securities shall be deemed to be made to such recipient and no applications for our securities will be accepted from such recipient. Any offer to a recipient in Australia. and any agreement arising from acceptance of such offer, is personal and may only be accepted by the recipient. In addition, by applying for our securities you undertake to us that, for a period of 12 months from the date of issue of the securities, you will not transfer any interest in the securities to any person in Australia other than to a wholesale client.

Hong Kong

Our securities may not be offered or sold in Hong Kong, by means of this prospectus or any document other than (i) to professional investors within the meaning of the Securities and Futures Ordinance (Cap.571, Laws of Hong Kong) and any rules made thereunder, or (ii) in circumstances which do not constitute an offer to the public within the meaning of the Companies Ordinance (Cap.32, Laws of Hong Kong), or (iii) in other circumstances which do not result in the document being a prospectus within the meaning of the Companies Ordinance (Cap.32, Laws of Hong Kong). No advertisement, invitation or document relating to our securities may be issued or may be in the possession of any person for the purpose of issue (in each case whether in Hong Kong or elsewhere) which is directed at, or the contents of which are likely to be accessed or read by, the public in Hong Kong (except if permitted to do so under the securities laws of Hong Kong) other than with respect to

the securities which are or are intended to be disposed of only to persons outside Hong Kong or only to professional investors within the meaning of the Securities and Futures Ordinance (Cap. 571, Laws of Hong Kong) and any rules made thereunder.

Japan

Our securities have not been and will not be registered under the Financial Instruments and Exchange Law of Japan (the Financial Instruments and Exchange Law) and our securities will not be offered or sold, directly or indirectly, in Japan, or to, or for the benefit of, any resident of Japan (which term as used herein means any person resident in Japan, including any corporation or other entity organized under the laws of Japan), or to others for re-offering or resale, directly or indirectly, in Japan, or to a resident of Japan, except pursuant to an exemption from the registration requirements of, and otherwise in compliance with, the Financial Instruments and Exchange Law and any other applicable laws, regulations and ministerial guidelines of Japan.

Singapore

This document has not been registered as a prospectus with the Monetary Authority of Singapore and in Singapore, the offer and sale of our securities is made pursuant to exemptions provided in sections 274 and 275

S-21

Table of Contents

of the Securities and Futures Act, Chapter 289 of Singapore (SFA). Accordingly, this prospectus and any other document or material in connection with the offer or sale, or invitation for subscription or purchase, of our securities may not be circulated or distributed, nor may our securities be offered or sold, or be made the subject of an invitation for subscription or purchase, whether directly or indirectly, to persons in Singapore other than (i) to an institutional investor as defined in Section 4A of the SFA pursuant to Section 274 of the SFA, (ii) to a relevant person as defined in section 275(2) of the SFA pursuant to Section 275(1) of the SFA, or any person pursuant to Section 275(1A) of the SFA, and in accordance with the conditions specified in Section 275 of the SFA or (iii) otherwise pursuant to, and in accordance with the conditions of, any other applicable provision of the SFA, in each case subject to compliance with the conditions (if any) set forth in the SFA. Moreover, this document is not a prospectus as defined in the SFA. Accordingly, statutory liability under the SFA in relation to the content of prospectuses would not apply. Prospective investors in Singapore should consider carefully whether an investment in our securities is suitable for them.

Where our securities are subscribed or purchased under Section 275 of the SFA by a relevant person which is:

- (a) by a corporation (which is not an accredited investor as defined in Section 4A of the SFA) the sole business of which is to hold investments and the entire share capital of which is owned by one or more individuals, each of whom is an accredited investor; or
- (b) for a trust (where the trustee is not an accredited investor) whose sole purpose is to hold investments and each beneficiary of the trust is an individual who is an accredited investor.

shares of that corporation or the beneficiaries rights and interest (howsoever described) in that trust shall not be transferable for six months after that corporation or that trust has acquired the shares under Section 275 of the SFA, except:

- (1) to an institutional investor (for corporations under Section 274 of the SFA) or to a relevant person defined in Section 275(2) of the SFA, or any person pursuant to an offer that is made on terms that such shares of that corporation or such rights and interest in that trust are acquired at a consideration of not less than \$200,000 (or its equivalent in a foreign currency) for each transaction, whether such amount is to be paid for in cash or by exchange of securities or other assets, and further for corporations, in accordance with the conditions, specified in Section 275 of the SFA;
- (2) where no consideration is given for the transfer; or
- (3) where the transfer is by operation of law.

In addition, investors in Singapore should note that the securities acquired by them are subject to resale and transfer restrictions specified under Section 276 of the SFA, and they, therefore, should seek their own legal advice before effecting any resale or transfer of their securities.

S-22

LEGAL MATTERS

Certain legal matters regarding the securities offered by this prospectus supplement will be passed upon for PennantPark Investment Corporation by Dechert LLP, Washington, D.C., and Venable LLP, Baltimore, Maryland. Dechert LLP has from time to time represented the underwriters, PennantPark Investment Corporation and the Investment Adviser on unrelated matters. Certain legal matters in connection with the offering will be passed upon for the underwriters by Fried, Frank, Harris, Shriver & Jacobson LLP, New York, NY.

S-23

PROSPECTUS DATED JANUARY 6, 2012

\$1,000,000,000

Common Stock

Preferred Stock

Warrants

Subscription Rights

Debt Securities

Units

PennantPark Investment Corporation is a closed-end, externally managed, non-diversified investment company that has elected to be treated as a business development company, or BDC, under the Investment Company Act of 1940, as amended (the 1940 Act).

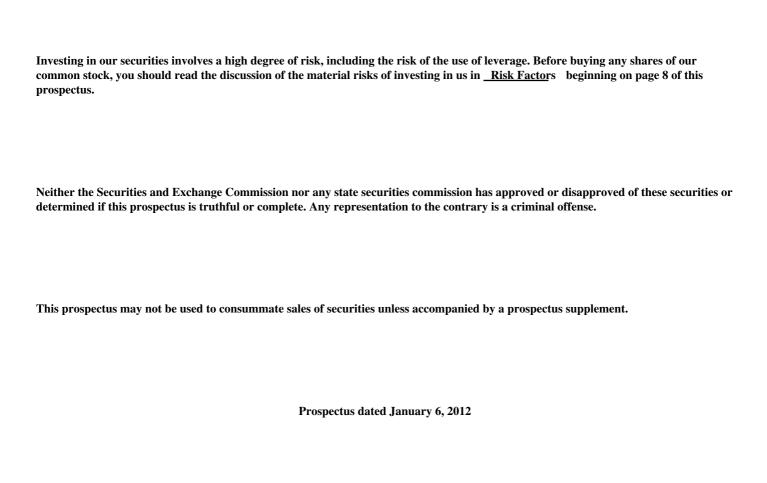
Our investment objectives are to generate both current income and capital appreciation through debt and equity investments primarily in U.S. middle-market private companies in the form of senior secured loans, mezzanine debt, and equity investments. We can offer no assurances that we will achieve our investment objectives.

We are managed by PennantPark Investment Advisers, LLC. PennantPark Investment Administration, LLC provides the administrative services necessary for us to operate.

We may offer, from time to time, in one or more offerings or series, together or separately, up to \$1,000,000,000 of our common stock, preferred stock, warrants representing rights to purchase shares of our common stock, preferred stock or debt securities, subscription rights, debt securities, or units, which we refer to, collectively, as the securities. We may sell our common stock through underwriters or dealers, at-the-market to or through a market maker into an existing trading market or otherwise directly to one or more purchasers or through agents or through a combination of methods of sale. The identities of such underwriters, dealers, market makers or agents, as the case may be, will be described in one or more supplements to this prospectus. The securities may be offered at prices and on terms to be described in one or more supplements to this prospectus. In the event we offer common stock, the offering price per share of our common stock exclusive of any underwriting commissions or discounts will not be less than the net asset value per share of our common stock at the time we make the offering except (1) in connection with a rights offering to our existing stockholders, (2) with the consent of the majority of our common stockholders and approval of our board of directors, or (3) under such circumstances as the Securities and Exchange Commission (the SEC) may permit. See Risk Factors on page 7 and Sales of Common Stock Below Net Asset Value on page 42 of this prospectus for more information.

Our common stock has been approved for quotation on the NASDAQ Global Select Market under the symbol PNNT. The last reported closing price for our common stock on December 16, 2011 was \$10.16 per share, and our net asset value on September 30, 2011 was \$10.13 per share.

This prospectus and any accompanying prospectus supplement contain important information you should know before investing in our securities. Please read them before you invest in our securities and keep them for future reference. We file annual, quarterly and current reports, proxy statements and other information with the SEC. You may also obtain such information free of charge or make stockholder inquiries by contacting us in writing at 590 Madison Avenue, New York, NY 10022, by calling us collect at (212) 905-1000 or by visiting our website at www.pennantpark.com. The information on our website is not incorporated by reference into this prospectus. The SEC also maintains a website at www.sec.gov that contains such information free of charge.



SIGNATURES

You should rely only on the information contained in this prospectus and any accompanying prospectus supplement when considering whether to purchase any securities offered by this prospectus. We have not authorized anyone to provide you with additional information, or information different from that contained in this prospectus and any accompanying prospectus supplements. If anyone provides you with different or additional information, you should not rely on it. We are offering to sell and seeking offers to buy, securities only in jurisdictions where offers are permitted. The information contained in or incorporated by reference in this prospectus and any accompanying prospectus supplement is accurate only as of the date of this prospectus or such prospectus supplement. We will update these documents to reflect material changes only as required by law. Our business, financial condition, results of operations and prospects may have changed since then.

TABLE OF CONTENTS

	Page
PROSPECTUS SUMMARY	1
FEES AND EXPENSES	6
RISK FACTORS	8
FORWARD-LOOKING STATEMENTS	32
<u>USE OF PROCEEDS</u>	33
SELECTED FINANCIAL DATA	34
MANAGEMENT S DISCUSSION AND ANALYSIS OF FINANCIAL CONDITION AND RESULTS OF OPERATIONS	36
SENIOR SECURITIES	50
PRICE RANGE OF COMMON STOCK	51
SALES OF COMMON STOCK BELOW NET ASSET VALUE	52
<u>DISTRIBUTIONS</u>	58
<u>BUSINESS</u>	60
INVESTMENT OBJECTIVES AND POLICIES	64
PORTFOLIO COMPANIES	71
<u>MANAGEMENT</u>	76
CONTROL PERSONS AND PRINCIPAL STOCKHOLDERS	83
CERTAIN RELATIONSHIPS AND TRANSACTIONS	85
<u>DETERMINATION OF NET ASSET VALUE</u>	90
DIVIDEND REINVESTMENT PLAN	93
<u>DESCRIPTION OF OUR CAPITAL STOCK</u>	94
DESCRIPTION OF OUR PREFERRED STOCK	100
DESCRIPTION OF OUR WARRANTS	101
<u>DESCRIPTION OF OUR SUBSCRIPTION RIGHTS</u>	103
<u>DESCRIPTION OF OUR DEBT SECURITIES</u>	104
<u>DESCRIPTION OF OUR UNITS</u>	117
REGULATION CONTROL OF THE PROPERTY OF THE PROP	118
BROKERAGE ALLOCATIONS AND OTHER PRACTICES	124
MATERIAL U.S. FEDERAL INCOME TAX CONSIDERATIONS	125
<u>PLAN OF DISTRIBUTION</u>	131
SUB-ADMINISTRATOR, CUSTODIAN, TRANSFER AGENT AND TRUSTEE	133
<u>LEGAL MATTERS</u>	133
INDEPENDENT REGISTERED PUBLIC ACCOUNTING FIRM	133
INDEX TO CONSOLIDATED FINANCIAL STATEMENTS	F-1
PART C OTHER INFORMATION	

i

ABOUT THIS PROSPECTUS

This prospectus is part of a registration statement that we have filed with the SEC using the shelf registration process. Under the shelf registration process, we may offer from time to time up to \$1,000,000,000 of our common stock, preferred stock, warrants representing rights to purchase shares of our common stock, preferred stock or debt securities, subscription rights, debt securities, or units on the terms to be determined at the time of the offering. We may sell our common stock through underwriters or dealers, at-the-market to or through a market maker, into an existing trading market or otherwise directly to one or more purchasers or through agents or through a combination of methods of sale. The identities of such underwriters, dealers, market makers or agents, as the case may be, will be described in one or more supplements to this prospectus. The securities may be offered at prices and on terms described in one or more supplements to this prospectus. This prospectus provides you with a general description of the securities that we may offer. The information contained in this prospectus is accurate only as of the date on the front of this prospectus and our business, financial condition, results of operations and prospectus may have changed since that date. Each time we use this prospectus to offer securities, we will provide a prospectus supplement that will contain specific information about the terms of that offering. The prospectus supplement may also add, update or change information contained in this prospectus. Please carefully read this prospectus and any prospectus supplement, together with any exhibits, before you make an investment decision.

ii

PROSPECTUS SUMMARY

This summary highlights some of the information in this prospectus. It is not complete and may not contain all of the information that you may want to consider. Some of the statements in this prospectus constitute forward-looking statements, which apply to both us and our consolidated Small Business Investment Company SBIC subsidiary and relate to future events, future performance or financial condition. The forward-looking statements involve risks and uncertainties on a consolidated basis and actual results could differ materially from those projected in the forward-looking statements for many reasons, including those factors discussed in Risk Factors and elsewhere in this prospectus. You should read carefully the more detailed information set forth under Risk Factors and the other information included in this prospectus. In this prospectus and any accompanying prospectus supplement if any except where the context suggests otherwise: the terms we, us, our, and Company refer to PennantPark Investment Corporation and its consolidated subsidiaries; PennantPark Investment refers to only PennantPark Investment Corporation; SBIC LP, subsidiaries or our SBIC refers to our consolidated subsidiary, PennantPark SBIC LP and its general partner PennantPark SBIC GP, LLC; PennantPark Investment Advisers or Investment Adviser refers to PennantPark Investment Advisers, LLC; and PennantPark Investment Administration or Administrator refers to PennantPark Investment Administration, LLC.

General Business of PennantPark Investment Corporation

PennantPark Investment Corporation is a business development company whose objectives are to generate both current income and capital appreciation through debt and equity investments primarily in U.S. middle-market companies in the form of senior secured loans, mezzanine debt and equity investments.

We believe the middle-market offers attractive risk-reward to investors due to the limited amount of capital available for such companies. We seek to create a diversified portfolio that includes senior secured loans, mezzanine debt and equity investments by investing approximately \$10 million to \$50 million of capital, on average, in the securities of middle-market companies. We use the term middle-market to refer to companies with annual revenues between \$50 million and \$1 billion. We expect this investment size to vary proportionately with the size of our capital base. The companies in which we invest are typically highly leveraged, and, in most cases, are not rated by national rating agencies. If such companies were rated, we believe that they would typically receive a rating below investment grade (between BB and CCC under the Standard & Poor s system) from the national rating agencies. In addition, we expect our debt investments to generally range in maturity from three to ten years.

Our investment activity depends on many factors, including the amount of debt and equity capital available to middle-market companies, the level of merger and acquisition activity for such companies, the general economic environment and the competitive environment for the types of investments we make. Turmoil in the credit markets over the last five years has adversely affected each of these factors and has resulted in a broad-based reduction in the demand for, and valuation of, middle-market debt instruments. These conditions have presented us with and may continue to offer attractive investment opportunities, as we believe that there are many middle-market companies that need senior secured and mezzanine debt financing. We have used, and expect to continue to use, our credit facility (Credit Facility) or any future credit facility, the Small Business Administration (SBA) debentures, proceeds from the rotation of our portfolio and proceeds from public and private offerings of securities to finance our investment objectives.

For the fiscal year ended September 30, 2011, we purchased \$479.7 million of investments issued by 17 new and 11 existing portfolio companies with an overall weighted average yield of 13.7% on debt investments. This compares to purchasing \$309.5 million of investments issued by 17 new and 12 existing portfolio companies with an overall weighted average yield of 14.9% on debt investments and purchasing \$112.7 million of investments issued by 11 new and 8 existing portfolio companies with an overall weighted average yield of 14.5% on debt investments for the fiscal years ended September 30, 2010 and 2009, respectively.

1

Table of Contents

For the fiscal year ended September 30, 2011, sales and repayments generated proceeds of \$304.0 million. This compares to sales and repayments that generated proceeds for the fiscal years ended September 30, 2010 and 2009 of \$145.2 and \$28.0 million, respectively.

As of September 30, 2011, our portfolio totaled \$827.5 million and consisted of \$296.5 million of senior secured loans, \$165.3 million of second lien secured debt, \$309.3 million of subordinated debt and \$56.4 million of preferred and common equity investments. Our portfolio consisted of 61% fixed-rate, 31% variable-rate with a London Interbank Offered Rate (LIBOR) or prime floor and 8% variable-rate investments. Our overall portfolio consisted of 48 companies with an average investment size of \$17.2 million, a weighted average yield on debt investments of 13.3%, and was invested 36% in senior secured loans, 20% in second lien secured debt, 37% in subordinated debt and 7% in preferred and common equity investments.

As of September 30, 2010, our portfolio totaled \$664.7 million and consisted of \$234.6 million of senior secured loans, \$156.7 million of second lien secured debt, \$223.9 million of subordinated debt and \$49.5 million of preferred and common equity investments. Our portfolio consisted of 49% fixed-rate, 26% variable-rate with a LIBOR or prime floor and 25% variable-rate investments. Our overall portfolio consisted of 43 companies with an average investment size of \$15.5 million, a weighted average yield on debt investments of 12.7%, and was invested 35% in senior secured loans, 24% in second lien secured debt, 34% in subordinated debt and 7% in preferred and common equity investments.

Organization and Structure of PennantPark Investment Corporation

PennantPark Investment Corporation, a Maryland corporation organized on January 11, 2007, is a closed-end, externally managed, non-diversified investment company that has elected to be treated as a BDC, under the 1940 Act. In addition, for tax purposes we have elected to be treated, and intend to qualify annually, as a regulated investment company (RIC) under the Internal Revenue Code of 1986, as amended (the Code).

Our wholly-owned subsidiary, PennantPark SBIC LP, was organized as a Delaware limited partnership on May 7, 2010 and received a license from the SBA to operate as an SBIC under Section 301(c) of the Small Business Investment Act of 1958, as amended (the 1958 Act), in July 2010. SBIC LP s objective is to generate both current income and capital appreciation through debt and equity investments. SBIC LP, generally, co-invests in SBA eligible businesses that meet the investment criteria used by PennantPark Investment.

Our Investment Adviser and Administrator

We utilize the investing experience and contacts of PennantPark Investment Advisers in developing an attractive and diversified portfolio. The senior investment professionals of the Investment Adviser have worked together for many years, and average over 20 years of experience in the mezzanine lending, leveraged finance, distressed debt and private equity businesses. In addition, our senior investment professionals have been involved in originating, structuring, negotiating, managing and monitoring investments in each of these businesses across economic and market cycles. We believe this experience and history has resulted in a strong reputation with financial sponsors, management teams, investment bankers, attorneys and accountants, which provides us with access to substantial investment opportunities across the capital markets. Our Investment Adviser has a rigorous investment approach, which is based upon intensive financial analysis with a focus on capital preservation, diversification and active management. Since our Investment Adviser s inception in 2007, it has raised about \$1.2 billion in debt and equity capital and has invested over \$1.5 billion in more than 150 companies with over 70 different financial sponsors through its managed funds.

Our Administrator has experienced professionals with substantial backgrounds in finance and administration of registered investment companies. In addition to furnishing us with clerical, bookkeeping and record keeping services, the Administrator also oversees our financial records as well as the preparation of our reports to stockholders and reports filed with the SEC and the SBA. The Administrator oversees the determination and

2

Table of Contents

publication of our net asset value, oversees the preparation and filing of our tax returns, monitors the payment of our expenses as well as the performance of administrative and professional services rendered to us by others. Furthermore, our Administrator provides, on our behalf, managerial assistance to those portfolio companies to which we are required to offer such assistance. See Risk Factors Risks Relating to our Business and Structure There are significant potential conflicts of interest which could impact our investment returns for more information.

Market Opportunity

We believe that the limited amount of capital available to the middle-market companies, coupled with the desire of these companies for flexible sources of capital, creates an attractive investment environment for us. From our perspective, middle market companies have faced difficulty raising debt capital in both the capital markets and private markets. As a result of the difficulties in the credit markets and fewer sources of capital for middle market companies, we see opportunities for improved risk-adjusted returns. Furthermore, we believe with a large pool of uninvested private equity capital seeking debt capital to complete transactions and a substantial supply of refinancing opportunities, there is an opportunity to attain appealing risk-adjusted returns with debt investments. See Business for more information.

Competitive Advantages

We believe that we have competitive advantages over other capital providers in middle-market companies, such as a management team with an average of over 20 years of experience, a disciplined investment approach with strong value orientation, an ability to source and evaluate transactions through our Investment Adviser's research capability and established network and flexible transaction structuring that allows for us to invest across the capital structure coupled with a longer investment horizon with an attractive publicly traded model. See Business for more information

Competition

Our primary competitors provide financing to middle-market companies and include other BDCs, commercial and investment banks, commercial finance companies, collateralized loan obligation (CLO) funds and, to the extent they provide an alternative form of financing, private equity funds. Additionally, alternative investment vehicles, such as hedge funds, frequently invest in middle-market companies. As a result, competition for investment opportunities in middle-market companies can be intense. However, we believe that there has been a reduction in the amount of debt capital available to middle-market companies since the downturn in the credit markets, which began in mid-2007. We believe this has resulted in a less competitive environment for making new investments. See Risk Factors Risks Relating to our Business and Structure We operate in a highly competitive market for investment opportunities for more information.

Leverage

We maintain a multi-currency \$315.0 million senior secured Credit Facility which matures on June 25, 2012 and is secured by substantially all of our investment portfolio assets (excluding the assets of SBIC LP). As of September 30, 2011, we had \$240.9 million outstanding on the Credit Facility with a weighted average interest rate at the time of 1.27% and had \$74.1 million of unused borrowing capacity. Pricing of borrowings under our Credit Facility is set at 100 basis points over LIBOR. We believe that our capital resources will provide us with the flexibility to take advantage of market opportunities when they arise. See Management s Discussion and Analysis of Financial Condition and Results of Operations Liquidity and Capital Resources for more information.

As of September 30, 2011, SBIC LP had drawn \$150.0 million, with a weighted average interest rate of 3.70%, exclusive of 3.43% of upfront fees. SBA debentures offer competitive terms such as being non-recourse

3

Table of Contents

to us, a 10-year maturity, semi-annual interest payments, not requiring principal payments prior to maturity and may be prepaid at any time without penalty. The SBA debentures are secured by all the investment portfolio assets of SBIC LP and have a superior claim over such assets. See Regulation for more information.

Operating and Regulatory Structure

Our investment activities are managed by PennantPark Investment Advisers and supervised by our board of directors, a majority of whom are independent of us. Under our investment management agreement (the Investment Management Agreement), we have agreed to pay our Investment Adviser an annual base management fee based on our average adjusted gross assets as well as an incentive fee based on our investment performance. See Certain Relationships and Transactions Investment Management Agreement for more information.

We have also entered into an administration agreement (the Administration Agreement) with the Administrator. Under our Administration Agreement, we have agreed to reimburse the Administrator for our allocable portion of overhead and other expenses incurred by the Administrator in performing its obligations under our Administration Agreement, including rent and our allocable portion of the costs of compensation and related expenses of our chief compliance officer, chief financial officer and their respective staffs. See Certain Relationships and Transactions Administration Agreement for more information.

As a BDC, we are required to comply with certain regulatory requirements. Also, while we are permitted to finance investments using debt, our ability to use debt is limited in certain significant respects. See Regulation for more information. We have elected, and intend to qualify annually, to be treated for federal income tax purposes under the Code as a RIC. See Material U.S. Federal Income Tax Considerations for more information.

Our wholly-owned subsidiary, SBIC LP, received a license from the SBA to operate as an SBIC under Section 301(c) of the 1958 Act and is regulated by the SBA. The SBA regulates, among other matters, SBIC LP s investing activities and periodically examines its operations. We serve as the investment adviser and administrator to SBIC LP. See Regulation for more information.

Use of Proceeds

We may use the net proceeds from selling securities pursuant to this prospectus to reduce our then-outstanding obligations under our Credit Facility, to invest in new or existing portfolio companies, to capitalize a subsidiary or for other general corporate purposes. Any supplements to this prospectus relating to an offering will more fully identify the use of the proceeds from such offering. See Use of Proceeds for information regarding our outstanding borrowings as of September 30, 2011, the corresponding interest rate charged on such borrowings as of that date and the length of time that it may take us to invest any proceeds in new or existing portfolio companies.

Dividends on Common Stock

We intend to continue to distribute quarterly dividends to our common stockholders. Our quarterly dividends, if any, are determined by our board of directors. See Distributions for more information.

Dividends on Preferred Stock

We may issue preferred stock from time to time, although we have no immediate intention to do so. Any such preferred stock will be a senior security for purposes of the 1940 Act and, accordingly, subject to the leverage test under that Act. If we issue shares of preferred stock, holders of such preferred stock will be entitled to receive cash dividends at an annual rate that will be fixed or will vary for the successive dividend periods for

4

Table of Contents

each series. In general, the dividend periods for fixed rate preferred stock can range from weekly to quarterly and is subject to extension. The dividend rate could be variable and determined for each dividend period. See Risk Factors Risks Relating To Our Business and Structure for more information.

Dividend Reinvestment Plan

We have adopted an opt-out dividend reinvestment plan that provides for reinvestment of our dividend distributions on behalf of our stockholders unless a stockholder elects to receive cash. As a result, if our board of directors authorizes, and we declare, a cash dividend, then our stockholders who have not opted out of our dividend reinvestment plan will have their cash dividends automatically reinvested in additional shares of our common stock rather than receiving the cash dividends. Registered stockholders must notify our transfer agent in writing if they wish to opt-out of the dividend reinvestment plan. See Dividend Reinvestment Plan for more information.

Plan of Distribution

We may offer, from time to time, up to \$1 billion of our securities, on terms to be determined at the time of each such offering and set forth in a supplement to this prospectus.

Securities may be offered at prices and on terms described in one or more supplements to this prospectus. We may sell our common stock through underwriters or dealers, at-the-market to or through a market maker, into an existing trading market or otherwise directly to one or more purchasers or through agents or through a combination of methods of sale. The supplement to this prospectus relating to the offering will identify any agents or underwriters involved in the sale of our securities, and will set forth any applicable purchase price, fee and commission or discount arrangement or the basis upon which such amount may be calculated. In compliance with the guidelines of the Financial Industry Regulatory Authority, Inc. (FINRA), the compensation to the underwriters or dealers in connection with the sale of our securities pursuant to this prospectus and the accompanying supplement to this prospectus may not exceed 8% of the aggregate offering price of the securities as set forth on the cover page of the supplement to this prospectus.

We may not sell securities pursuant to this prospectus without delivering a prospectus supplement describing the terms of the particular securities to be offered and the method of the offering of such securities. See Plan of Distribution for more information.

Our Corporate Information

Our administrative and principal executive offices are located at 590 Madison Avenue, 15th Floor, New York, NY 10022. Our common stock is quoted on the NASDAQ Global Select Market under the symbol PNNT. Our phone number is (212) 905-1000, and our Internet website address is www.pennantpark.com. Information contained on our website is not incorporated by reference into this prospectus or any supplements to this prospectus, and you should not consider information contained on our website to be part of this prospectus or any supplements to this prospectus. We file periodic reports, proxy statements and other information with the SEC. You may read and copy the materials that we file with the SEC at the SEC s Public Reference Room at 100 F Street, N.E., Washington, D.C. 20549. You may obtain information on the operation of the Public Reference Room by calling the SEC at 1-800-SEC-0330. In addition, the SEC maintains an internet site at www.sec.gov that contains material that we file with the SEC on the EDGAR Database.

5

FEES AND EXPENSES

The following table will assist you in understanding the various costs and expenses that an investor in shares of our common stock will bear directly or indirectly. However, we caution you that some of the percentages indicated in the table below are estimates and may vary. The following table should not be considered a representation of our future expenses. Actual expenses may be greater or less than shown. Except where the context suggests otherwise, whenever this prospectus contains a reference to fees or expenses paid by you or us or that we will pay, stockholders will indirectly bear such fees or expenses as investors in us.

Stockholder transaction expenses (as a percentage of offering price)		
Sales load		%(1)
Offering expenses		%(2)
Total stockholder expenses		%
Estimated annual expenses (as a percentage of average net assets attributable to common shares)(3)		
Management fees	3.34	%(4)
Incentive fees payable under the Investment Management Agreement	3.20	%(5)
Interest payments on borrowed funds	1.50	%(6)
Other expenses	1.27	%(7)
Total estimated annual expenses	9.31	%(8)

- (1) In the event that the securities to which this prospectus relates are sold to or through underwriters or agents, a corresponding prospectus supplement will disclose the applicable sales load.
- (2) The related prospectus supplement will disclose the estimated amount of offering expenses, the offering price and the offering expenses borne by us as a percentage of the offering price.
- (3) Net assets attributable to common shares equals average net assets as of September 30, 2011.
- (4) The contractual management fee is calculated at an annual rate of 2.00% of our average adjusted gross assets on September 30, 2011. See Certain Relationships and Transactions Investment Management Agreement for more information.
- (5) The portion of incentive fees paid with respect to net investment income is based on actual amounts incurred during the three months ended September 30, 2011, annualized for a full year. Such incentive fees are based on performance, vary from year to year and are not paid unless our performance exceeds specified thresholds. Incentive fees in respect of net investment income do not include incentive fees in respect of net capital gains. The portion of our incentive fee paid in respect of net capital gains is determined and payable in arrears as of the end of each calendar year (or upon termination of the Investment Management Agreement, as of the termination date) and equals 20.0% of our realized capital gains, if any, on a cumulative basis from inception through the end of each calendar year, computed net of all realized capital losses and unrealized capital depreciation on a cumulative basis, less the aggregate amount of any previously paid capital gain incentive fees. As of September 30, 2011, our unrealized capital gains did not exceed our cumulative realized and unrealized capital losses. As we cannot predict our future net investment income or capital gains, the incentive fee paid in future years, if any, may be substantially different than the fee earned during the three months ended September 30, 2011. For more detailed information about the incentive fee, please see Certain Relationships and Transactions Investment Management Agreement for more information.
- (6) As of September 30, 2011, we had \$74.1 million of unused borrowing capacity, subject to maintenance of the applicable total assets to debt ratio of 200%, and \$240.9 million in borrowings outstanding under our \$315.0 million Credit Facility. As of September 30, 2011, SBIC LP had \$150.0 million outstanding with a weighted average interest rate of 3.70%, exclusive of the 3.43% of upfront fees, (4.04% inclusive of the 3.43% upfront fee). We may use proceeds of an offering of securities under this registration statement to repay outstanding obligations under our Credit Facility. After completing any such offering, we may continue to borrow under our Credit Facility to finance our investment objectives. We have estimated the annual interest expense on borrowed funds and caution you that our actual interest expense will depend on

6

Table of Contents

- prevailing interest rates and our rate of borrowing, which may be substantially higher than the estimate provided in this table. See Risk Factors Risks Relating To Our Business and Structure We currently use borrowed funds to make investments and are exposed to the typical risks associated with leverage for more information.
- (7) Other expenses includes our general and administrative expenses, professional fees, directors fees, insurance costs, expenses of our dividend reinvestment plan and the expenses of the Investment Adviser reimbursable under our Investment Management Agreement and of the Administrator reimbursable under our Administration Agreement. Such expenses are based on actual other expenses for the three months ended September 30, 2011 annualized for a full year. See the Consolidated Statement of Operations in our Consolidated Financial Statements.
- (8) Total annual expenses as a percentage of net assets attributable to common shares, to the extent we borrow money to make investments, are higher than the total annual expenses percentage would be for a company that is not leveraged. We may borrow money to leverage our net assets and increase our total assets. The SEC requires that the total annual expenses percentage be calculated as a percentage of net assets (defined as total assets less indebtedness) rather than total assets, which include assets that have been funded with borrowed money. For a presentation and calculation of total annual expenses based on average total assets, see page 31 of this prospectus.

Example

The following example illustrates the projected dollar amount of total cumulative expenses that you would pay on a \$1,000 hypothetical investment in common shares, assuming (1) a 4.75% sales load (underwriting discounts and commissions) and offering expenses totaling 0.28%, (2) total net annual expenses of 6.11% of average net assets attributable to common shares as set forth in the table above (other than performance-based incentive fees) and (3) a 5% annual return:

	1 Year	3 Years	5 Years	10 Years
Total expenses incurred	\$ 108	\$ 221	\$ 332	\$ 599

This example and the expenses in the table above should not be considered a representation of our future expenses. Actual expenses may be greater or less than those assumed. The table above is provided to assist you in understanding the various costs and expenses that an investor in our common stock will bear directly or indirectly. While the example assumes, as required by the SEC, a 5% annual return, our performance will vary and may result in a return greater or less than 5%. Assuming a 5% annual return, the incentive fee under our Investment Management Agreement would not be earned or payable and is not included in the example. If we achieve sufficient returns on our investments, including through the realization of capital gains, to trigger an incentive fee of a material amount, our expenses, and returns to our investors, would be higher. The example assumes that all dividends and distributions are reinvested at net asset value. Under certain circumstances, reinvestment of dividends and distributions under our dividend reinvestment plan may occur at a price per share that differs from net asset value. See

7

RISK FACTORS

Before you invest in our securities, you should be aware of various risks, including those described below. You should carefully consider these risk factors, together with all of the other information included in this prospectus and the accompanying prospectus supplement, if any, before you decide whether to make an investment in our securities. The risks set out below are not the only risks we face. Additional risks and uncertainties not currently known to us or that we currently deem to be immaterial also may materially adversely affect our business, financial condition and/or operating results. If any of the following events occur, our business, financial condition and results of operations could be materially adversely affected. In such case, our net asset value and the trading price of our common stock could decline or the value of our preferred stock, warrants, subscription rights, debt securities, or units may decline, and you may lose all or part of your investment.

RISKS RELATING TO OUR BUSINESS AND STRUCTURE

Global capital markets could enter a period of severe disruption and instability. These market conditions have historically and could again have a materially adverse affect on debt and equity capital markets in the United States, which could have a materially negative impact on our business, financial condition and results of operations.

The U.S. capital markets have experienced periods of disruption characterized by the freezing of available credit, a lack of liquidity in the debt capital markets, significant losses in the principal value of investments, the re-pricing of credit risk in the broadly syndicated credit market and the failure of major financial institutions. During these periods of disruption, general economic conditions deteriorated with material and adverse consequences for the broader financial and credit markets, and the availability of debt and equity capital for the market as a whole, and financial services firms in particular, was reduced significantly. These conditions could and may reoccur for a prolonged period of time again or materially worsen in the future. We may in the future have difficulty accessing debt and equity capital, and a severe disruption in the global financial markets or deterioration in credit and financing conditions could have a material adverse effect on our business, financial condition and results of operations.

Volatility or a prolonged disruption in the credit markets could materially damage our business.

We are required to record our assets at fair value, as determined in good faith by our board of directors in accordance with our valuation policy. As a result, volatility in the capital markets may adversely affect our valuations and our net asset value, even if we intend to hold investments to maturity. Volatility or dislocation in the capital markets may depress our stock price below our net asset value per share and create a challenging environment in which to raise debt and equity capital. As a BDC, we are generally not able to issue additional shares of our common stock at a price less than our net asset value per share without first obtaining approval for such issuance from our stockholders and our independent directors. Additionally, our ability to incur indebtedness is limited by applicable regulations such that our asset coverage, as defined under the 1940 Act, must equal at least 200% of total indebtedness immediately after each time we incur indebtedness exclusive of the SBA debentures pursuant to our SEC exemptive relief. Declining portfolio values negatively impact our ability to borrow additional funds under our Credit Facility because our net asset value is reduced for purposes of the 200% asset leverage test. If the fair value of our assets declines substantially, we may fail to maintain the asset coverage ratio stipulated by the 1940 Act, which could, in turn, cause us to lose our status as a BDC and materially impair our business operations. A protracted disruption in the credit markets could also materially decrease demand for our investments.

The significant disruption in the capital markets experienced in the past had, and may in the future have, a negative effect on the valuations of our investments, and on the potential for liquidity events involving our investments. The debt capital that will be available to us may be at a higher cost or on less favorable terms and

Table of Contents

conditions than those currently in effect. If our financing costs increase and we have no increase in interest income, then our net investment income will decrease. A prolonged inability to raise capital may require us to reduce the volume of loans we originate and could have a material adverse impact on our business, financial condition or results of operations. This may also increase the probability that other structural risks negatively impact us. These situations may arise due to circumstances that we may be unable to control, such as a protracted disruption in the credit markets, a severe decline in the value of the U.S. dollar, a sharp economic downturn or an operational problem that affects third parties or us, and could materially damage our business, financial condition and results of operations.

Market developments may adversely affect our business and results of operations by reducing availability under our Credit Facility and SBIC LP s SBA debentures.

In addition to the applicable asset coverage test that restricts our ability to borrow under our Credit Facility, the Credit Facility contains various covenants which, if not complied with, could accelerate repayment under the Credit Facility, thereby materially and adversely affecting our liquidity, financial condition and results of operations. Our borrowings under our Credit Facility are collateralized by the assets in our investment portfolio, excluding those portfolio investments held by SBIC LP. The agreements governing the Credit Facility require us to comply with certain financial and operational covenants. These covenants include:

A requirement to retain our status as a RIC;

A requirement to maintain a minimum amount of shareholder s equity; and

A requirement that our outstanding borrowings under the Credit Facility not exceed a certain percentage of the values of our portfolio companies.

In addition to the Credit Facility, SBIC LP has issued SBA debentures that require it to generate sufficient cash flow to make required interest payments. Further, SBIC LP must maintain a minimum capitalization that, if impaired, could materially and adversely affect our liquidity, financial condition and results of operations by accelerating repayment under the SBA debentures. Our borrowings under the SBA debentures are collateralized by the assets of SBIC LP.

Our continued compliance with these covenants depends on many factors, some of which are beyond our control. Material net asset devaluation in connection with additional borrowings could result in an inability to comply with our obligation to restrict the level of indebtedness that we are able to incur in relation to the value of our assets or to maintain a minimum level of shareholders equity. This could have a material adverse effect on our operations, as it would trigger mandatory pre-payment obligations under the terms of the Credit Facility and SBA debentures.

SBIC LP may be unable to make distributions to us that will enable us to meet or maintain RIC status.

In order for us to continue to qualify for RIC tax treatment and to minimize corporate-level taxes, we will be required to distribute substantially all of our consolidated net ordinary income and net capital gain income, including income from SBIC LP. We will be partially dependent on SBIC LP for cash distributions to enable us to meet the RIC distribution requirements. SBIC LP may be limited by SBA regulations governing SBICs from making certain distributions to us that may be necessary to maintain our status as a RIC. We may have to request a waiver of the SBA s restrictions for SBIC LP to make certain distributions to maintain our RIC status. We cannot assure you that the SBA will grant such waiver and if SBIC LP is unable to obtain a waiver, compliance with the SBA regulations may result in an entity-level tax on us.

Any unrealized losses we experience on our investment portfolio may be an indication of future realized losses, which could reduce our income available for distribution.

As a BDC, we are required to carry our investments at market value or, if no market value is ascertainable or if market value does not reflect the fair value of such investment in the bona fide determination of our board of directors, then we would carry our investments at fair value as determined in good faith by or under the direction

Table of Contents 46

9

Table of Contents

of our board of directors. Decreases in the market value or fair values of our investments will be recorded as unrealized depreciation. Unrealized losses of any given portfolio company could be an indication of such company s inability in the future to meet its repayment obligations to us. If the fair value of our portfolio companies reflects future realized losses, this would ultimately result in reductions of our income available for distribution in future periods and could materially harm our results of operations and cause a material decline in the value of our publicly traded common stock.

We incur credit risk when we loan money or commit to loan money to a portfolio company.

Our primary business exposes us to credit risk, and the quality of our portfolio has a significant impact on our earnings. Credit risk is a component part of our fair valuation of our portfolio companies. Negative credit events will lead to a decrease in the fair value of our portfolio companies.

In addition, current market conditions have affected consumer confidence levels which may harm the business of our portfolio companies and result in adverse changes in payment patterns. Increased delinquencies and default rates would impact our results of operations. Deterioration in the quality of our credit portfolio could have a material adverse effect on our capital, financial condition and results of operations.

Following periods of volatility in the market price of a company s securities, securities class action litigation has often been brought against that company.

If our stock price fluctuates significantly, we may be the target of securities litigation in the future. Securities litigation could result in substantial costs and divert management statention and resources from our business and cause a material adverse effect on our business, financial condition or results of operations.

Our borrowers may default on their payments, which may have a materially negative effect on our financial performance.

We make long-term loans and invest in equity securities, which may involve a high degree of repayment risk. We invest in companies that may have limited financial resources, may be highly leveraged and may be unable to obtain financing from traditional sources. Accordingly, a general economic downturn or severe tightening in the credit markets could materially impact the ability of our borrowers to repay their loans, which could significantly damage our business. Numerous other factors may affect a borrower s ability to repay its loan, including the failure to meet its business plan or a downturn in its industry. A portfolio company s failure to satisfy financial or operating covenants imposed by us or other lenders could lead to defaults and, potentially, termination of its loans or foreclosure on the secured assets. This could trigger cross defaults under other agreements and jeopardize our portfolio company s ability to meet its obligations under the loans or debt securities that we hold. In addition, our portfolio companies may have, or may be permitted to incur, other debt that ranks senior to or equally with our securities. This means that payments on such senior-ranking securities may have to be made before we receive any payments on our subordinated loans or debt securities. Deterioration in a borrower s financial condition and prospects may be accompanied by deterioration in any related collateral and may have a materially adverse effect on our financial condition and results of operations.

We are dependent upon our Investment Adviser s key personnel for our future success, and if we or our Investment Adviser is unable to hire and retain qualified personnel or if we lose any member of our management team, our ability to achieve our investment objectives could be significantly harmed.

We depend on the diligence, skill and network of business contacts of the investment professionals of our Investment Adviser. We also depend, to a significant extent, on PennantPark Investment Advisers access to the investment information and deal flow generated by these investment professionals and any others that may be hired by PennantPark Investment Advisers. Managers of our Investment Adviser evaluate, negotiate, structure, close and monitor our investments. Our future success depends on the continued service of management personnel of our Investment Adviser. The departure of managers of PennantPark Investment Advisers could have a material adverse effect on our ability to achieve our investment objectives. In addition, we can offer no

10

Table of Contents

assurance that PennantPark Investment Advisers will remain our Investment Adviser. The Investment Adviser has the right, under the Investment Management Agreement, to resign at any time upon 60 days written notice, whether we have found a replacement or not.

Our financial condition and results of operation will depend on our ability to manage future growth effectively.

Our ability to achieve our investment objectives will depend on our ability to grow, which will depend, in turn, on our Investment Adviser s ability to identify, invest in and monitor companies that meet our investment criteria. Accomplishing this result on a cost-effective basis will be largely a function of our Investment Adviser s structuring of the investment process, its ability to provide competent, attentive and efficient services to us and our access to financing on acceptable terms. The management team of PennantPark Investment Advisers has substantial responsibilities under our Investment Management Agreement. In order to grow, we and our Investment Adviser will need to hire, train, supervise and manage new employees. However, we can offer no assurance that any such employees will contribute effectively to the work of the Investment Adviser. We caution you that the principals of our Investment Adviser or Administrator may also be called upon to provide managerial assistance to portfolio companies and other investment vehicles, including other BDCs, which may be managed by the Investment Adviser. Such demands on their time may distract them or slow our rate of investment. Any failure to manage our future growth effectively could have a material adverse effect on our business, financial condition and results of operations.

We operate in a highly competitive market for investment opportunities.

A number of entities compete with us to make the types of investments that we make in middle-market companies. We compete with public and private funds, including other BDCs, commercial and investment banks, commercial financing companies, CLO funds and, to the extent they provide an alternative form of financing, private equity funds. Additionally, alternative investment vehicles, such as hedge funds, also invest in middle-market companies. As a result, competition for investment opportunities at middle-market companies can be intense. Many of our potential competitors are substantially larger and have considerably greater financial, technical and marketing resources than we do. For example, we believe some competitors have a lower cost of funds and access to funding sources that are not available to us. In addition, some of our competitors have higher risk tolerances or different risk assessments, which could allow them to consider a wider variety of investments and establish more relationships than us. Furthermore, many of our competitors are not subject to the regulatory restrictions that the 1940 Act imposes on us as a BDC. We cannot offer any assurances that the competitive pressures we face will not have a material adverse effect on our business, financial condition and results of operations. Also, as a result of this competition, we may not be able to take advantage of attractive investment opportunities from time to time, and we can offer no assurance that we will be able to identify and make investments that are consistent with our investment objectives.

Participants in our industry compete on several factors, including price, flexibility in transaction structuring, customer service, reputation, market knowledge and speed in decision-making. We do not seek to compete primarily based on the interest rates we offer, and we believe that some of our competitors may make loans with interest rates that are lower than the rates we offer. We may lose investment opportunities if we do not match our competitors pricing, terms and structure. However, if we match our competitors pricing, terms and structure, we may experience decreased net interest income and increased risk of credit loss.

Any failure on our part to maintain our status as a business development company would reduce our operating flexibility.

If we do not remain a BDC, we might be regulated as a closed-end investment company under the 1940 Act, which would subject us to substantially more regulatory restrictions under the 1940 Act and correspondingly decrease our operating flexibility, which could have a material adverse effect on our business, financial condition and results of operations.

11

Table of Contents

Loss of RIC tax treatment would substantially reduce net assets and income available for debt service and dividends.

We have operated and continue to operate so as to qualify as a RIC under Subchapter M of the Code. If we meet source of income, quarterly asset diversification and distribution requirements, we generally will not be subject to corporate-level income taxation on income we timely distribute, or deem to distribute, to our stockholders as dividends. We would cease to qualify for such tax treatment if we were unable to comply with these requirements. In addition, we may have difficulty meeting the requirement to make distributions to our stockholders because in certain cases we may recognize income before or without receiving cash representing such income. If we fail to qualify as a RIC, we will have to pay corporate-level taxes on all of our income whether or not we distribute it, which would substantially reduce the amount of income available for debt service as well as reduce and/or affect the character and amount of our distributions to our stockholders. Even if we qualify as a RIC, we generally will be subject to a corporate-level income tax on the income or gains we do not distribute. If we do not distribute an amount at least equal to the sum of 98% of our ordinary income (during the calendar year) plus 98.2% of our net capital gain income (during each 12 month period ending on October 31), we generally will be required to pay an excise tax on amounts carried over and distributed to shareholders in the next year equal to 4% of the undistributed amount.

We may have difficulty paying our required distributions if we recognize income before or without receiving cash representing such income.

For federal income tax purposes, we will include in income certain amounts that we have not yet received in cash, such as original issue discount or contracted payment-in-kind (PIK) interest, which represents contractual interest added to the loan balance and due at the end of the loan term. Original issue discount, which could be significant relative to our overall investment assets, and increases in loan balances as a result of contracted PIK interest will be included in income before we receive any corresponding cash payments. We also may be required to include in income certain other amounts that we will not receive in cash.

The part of the incentive fee payable by us that relates to our net investment income is computed and paid on income that may include interest that has been accrued but not yet received in cash. If a portfolio company defaults on a loan that is structured to provide accrued interest, it is possible that accrued interest previously used in the calculation of the incentive fee will become uncollectible.

In some cases we may recognize income before or without receiving cash representing such income. As a result, we may have difficulty meeting the tax requirement to distribute at least 90% of the sum of our ordinary income and realized net short-term capital gains, if any, to obtain RIC tax benefits. Accordingly, we may have to sell some of our investments at times we would not consider advantageous, raise additional debt or equity capital or reduce new investment originations to meet these distribution requirements, which could have a material adverse effect on our business, financial condition and results of operations. If we are not able to obtain cash from other sources, we may fail to qualify for RIC tax benefits and thus be subject to corporate level income tax.

Because we intend to distribute substantially all of our income to our stockholders to maintain our status as a RIC, we will need to raise additional capital to finance our growth. If funds are not available to us, we may need to curtail new investments, and our common stock value could decline.

In order to satisfy the requirements applicable to a RIC, we intend to distribute to our stockholders substantially all of our net ordinary income and net capital gain income except for certain net long-term capital gains, some or all of which we may retain, pay applicable income taxes with respect thereto and elect to treat as deemed distributions to our stockholders. As a BDC, we generally are required to meet a coverage ratio of total assets to total senior securities, which includes all of our borrowings, exclusive of the SBA debentures pursuant to SEC exemptive relief, and any preferred stock we may issue in the future, of at least 200% of indebtedness. This requirement limits the amount we may borrow. If the value of our assets declines, we may be unable to satisfy this test. If that happens, we may be required to sell a portion of our investments or sell additional

Table of Contents

common stock and, depending on the nature of our leverage, to repay a portion of our indebtedness at a time when such sales and repayments may be disadvantageous. In addition, the issuance of additional securities could dilute the percentage ownership of our current stockholders in us.

We will be partially dependent on SBIC LP for cash distributions to enable us to meet the RIC distribution requirements. SBIC LP may be limited by the SBA regulations governing SBICs, from making certain distributions to us that may be necessary to maintain our status as a RIC. We may have to request a waiver of the SBA s restrictions for SBIC LP to make certain distributions to maintain our RIC status. We cannot assure you that the SBA will grant such waiver and if SBIC LP is unable to obtain a waiver, compliance with the SBA regulations may result in an entity-level tax on us.

Market conditions may make it difficult to extend the maturity of or refinance our existing indebtedness and any failure to do so could have a material adverse effect on our business.

Our Credit Facility expires in June 2012. We utilize a revolving five-year Credit Facility to make investments in our portfolio companies. The life of our investments typically exceeds the duration of our indebtedness under our Credit Facility. This means that we will have to extend the maturity of our Credit Facility or refinance our indebtedness under our Credit Facility in order to avoid selling investments at a time when such sales may be at prices that are disadvantageous to us, which could materially damage our business. In addition, under current market conditions, we believe it may be unlikely that we could renew or refinance our Credit Facility on terms as favorable as those in our existing Credit Facility. In particular, market interest rates have increased for borrowers such as us since we entered into our Credit Facility in June 2007. If we fail to extend or refinance the indebtedness outstanding under our Credit Facility by the time it becomes due and payable, the administrative agent of the Credit Facility may elect to exercise various remedies, including the sale of all or a portion of the collateral securing the Credit Facility, subject to certain restrictions, any of which could have a material adverse effect on our business, financial condition and results of operations. The illiquidity of our investments may make it difficult for us to sell such investments. If we are required to sell our investments on short-term notice, we may not receive the value that we have recorded for such investments, and this could materially affect our results of operations.

Regulations governing our operation as a business development company will affect our ability to, and the way in which we, raise additional capital.

Our business requires a substantial amount of capital. We may acquire additional capital from the issuance of senior securities or other indebtedness, the issuance of additional shares of our common stock, the issuance of warrants or subscription rights to purchase certain of our securities, or from securitization transactions or through SBIC LP s SBA debentures. However, we may not be able to raise additional capital in the future on favorable terms or at all. We may issue debt securities or preferred securities, which we refer to collectively as senior securities, and we may borrow money from banks, through SBIC LP or other financial institutions, up to the maximum amount permitted by the 1940 Act. The 1940 Act permits us to issue senior securities or incur indebtedness only in amounts such that our asset coverage, as defined in the 1940 Act, equals at least 200% after such issuance or incurrence, exclusive of the SBA debentures pursuant to our SEC exemptive relief. Our ability to pay dividends or issue additional senior securities would be restricted if our asset coverage ratio were not at least 200%. If the value of our assets declines, we may be unable to satisfy this test. If that happens, we may be required to liquidate a portion of our investments and repay a portion of our indebtedness at a time when such sales may be disadvantageous, which could materially damage our business.

Senior Securities. As a result of issuing senior securities, we would also be exposed to typical risks associated with leverage, including an increased risk of loss. If we issue preferred securities, they would rank—senior—to common stock in our capital structure. Preferred stockholders would have separate voting rights and may have rights, preferences or privileges more favorable than those of holders of our common stock. Furthermore, the issuance of preferred securities could have the effect of delaying, deferring or preventing a transaction or a change of control that might involve a premium

Table of Contents

price for our common stockholders or otherwise be in your best interest. Our senior securities may include conversion features that cause them to bear risks more closely associated with an investment in our common stock.

Additional Common Stock. Our board of directors may decide to issue common stock to finance our operations rather than issuing debt or other senior securities. As a BDC, we are generally not able to issue our common stock at a price below net asset value without first obtaining required approvals from our stockholders and our board of directors. Also, subject to the requirements of the 1940 Act, we may issue rights to acquire our common stock at a price below the current net asset value of the common stock if our board of directors determines that such sale is in our best interests and the best interests of our common stockholders. In any such case, the price at which our securities are to be issued and sold may not be less than a price, that in the determination of our board of directors, closely approximates the market value of such securities. We will not offer transferable subscription rights to our stockholders at a price equivalent to less than the then current net asset value per share of common stock, excluding underwriting commissions, unless we first file a post-effective amendment that is declared effective by the SEC with respect to such issuance and the common stock to be purchased in connection with the rights represents no more than one-third of our outstanding common stock at the time such rights are issued. In addition, we note that for us to file a post-effective amendment to a registration statement on Form N-2, we must then be qualified to register our securities under the requirements of Form S-3. If we raise additional funds by issuing more common stock or warrants or senior securities convertible into, or exchangeable for, our common stock, the percentage ownership of our common stockholders at that time would decrease, and our common stockholders may experience dilution.

Securitization. In addition to issuing securities to raise capital as described above, we anticipate that in the future, as market conditions permit, we may securitize our loans to generate cash for funding new investments. To securitize loans, we may create a wholly owned subsidiary, contribute a pool of loans to the subsidiary and have the subsidiary issue primarily investment grade debt securities to purchasers who we would expect to be willing to accept a substantially lower interest rate than the loans earn. Even though we expect the pool of loans that we contribute to any such securitization vehicle to be rated below investment grade, because the securitization vehicle s portfolio of loans would secure all of the debt issued by such vehicle, a portion of such debt may be rated investment grade, subject in each case to market conditions that may require such portion of the debt to be over collateralized and various other restrictions. If applicable accounting pronouncements or SEC staff guidance requires us to consolidate the securitization vehicle s financial statements with our financial statements any debt issued by it would be generally treated as if it were issued by us for purposes of the asset coverage test applicable to us. In such case, we would expect to retain all or a portion of the equity and/or subordinated notes in the securitization vehicle. Our retained equity would be exposed to any losses on the portfolio of loans before any of the debt securities would be exposed to such losses. Accordingly, if the pool of loans experienced a low level of losses due to defaults, we would earn an incremental amount of income on our retained equity but we would be exposed, up to the amount of equity we retained, to that proportion of any losses we would have experienced if we had continued to hold the loans in our portfolio. We may hold subordinated debentures in any such securitization vehicle and, if so, we would not consider such securities to be senior securities. An inability to successfully securitize our loan portfolio could limit our ability to grow our business and fully execute our business strategy and adversely affect our earnings, if any. Moreover, the successful securitization of a portion of our loan portfolio might expose us to losses as the residual loans in which we do not sell interests will tend to be those that are riskier and more apt to generate losses.

SBA Debentures. In addition to issuing securities and using securitizations to raise capital as described above, we have issued and may continue to issue, as permitted under SBA regulations and through our wholly owned subsidiary SBIC LP, SBA debentures to generate cash for funding new investments. To issue SBA debentures, we may request commitments for debt capital from the SBA. SBIC LP would be exposed to any losses on its portfolio of loans, however, such debentures are non-recourse to us.

14

SBIC LP is licensed by the SBA and is subject to SBA regulations.

In July 2010, our wholly-owned subsidiary, SBIC LP, received a license to operate as an SBIC under the 1958 Act and is regulated by the SBA. The SBA places certain limitations on the financing terms of investments by SBICs in portfolio companies and regulates the types of financings and prohibits investing in certain industries. Compliance with SBIC requirements may cause SBIC LP to invest at less competitive rates according to applicable SBA regulations.

Further, SBA regulations require that a licensed SBIC be periodically examined and audited by the SBA to determine its compliance with the relevant SBA regulations. If SBIC LP fails to comply with applicable SBA regulations, the SBA could, depending on the severity of the violation, limit or prohibit SBIC LP s use of debentures, declare outstanding debentures immediately due and payable, and/or limit it from making new investments. In addition, the SBA could revoke or suspend SBIC LP s license for willful or repeated violation of, or willful or repeated failure to observe, any provision of the 1958 Act or any rule or regulation promulgated thereunder. These actions by the SBA would, in turn, negatively affect us because SBIC LP is our wholly-owned subsidiary.

SBA-guaranteed debentures are non-recourse to us, have a 10-year maturity, and may be prepaid at any time without penalty. The interest rate of SBA-guaranteed debentures is fixed at the time of issuance at a market-driven spread over 10-year U.S. Treasury Notes. Leverage through SBA-guaranteed debentures is subject to required capitalization thresholds. SBA current regulations limit the amount that SBIC LP may borrow to a maximum of \$150 million, which is up to twice its regulatory capital.

We currently use borrowed funds to make investments and are exposed to the typical risks associated with leverage.

Because we borrow funds to make investments we are exposed to increased risk of loss due to our use of debt to make investments. A decrease in the value of our investments will have a greater negative impact on the net asset value attributable to our common stock than it would if we did not use debt. Our ability to pay distributions is restricted when our asset coverage ratio is not at least 200%, exclusive of the SBA debentures pursuant to SEC exemptive relief, and any amounts that we use to service our indebtedness are not available for distribution to our common stockholders.

Our current debt is governed by the terms of our Credit Facility or the SBA debentures and may in the future be governed by an indenture or other instrument containing covenants restricting our operating flexibility. We, and indirectly our stockholders, bear the cost of issuing and servicing debt. Any convertible or exchangeable securities that we issue in the future may have rights, preferences and privileges more favorable than those of our common stock.

Additionally, our subsidiary, SBIC LP, has received borrowed funds from the SBA through its debenture program. In connection with the filing of its SBA license application, PennantPark Investment received exemptive relief, as of June 1, 2011, from the SEC to permit us to exclude the debt of SBIC LP from our consolidated asset coverage ratio. Our ratio of total assets on a consolidated basis to outstanding indebtedness may be less than 200%, which while providing increased investment flexibility, would also increase our exposure to risks associated with leverage.

If we incur additional debt, it could increase the risk of investing in our shares.

We have indebtedness outstanding pursuant to our Credit Facility and expect in the future to borrow additional amounts under our Credit Facility and, subject to market availability, to increase the size of our Credit Facility. Lenders have fixed dollar claims on our assets that are superior to the claims of our common stockholders or preferred stockholders, if any, and we have granted a security interest in our assets, excluding those of SBIC LP, in connection with our Credit Facility borrowings. In the case of a liquidation event, those

15

Table of Contents

lenders would receive proceeds before our stockholders. Additionally, the SBA, as a lender and an administrative agent, has a superior claim over the assets of SBIC LP in relation to our lender. In addition, borrowings and SBA debentures, also known as leverage, magnify the potential for gain or loss on amounts invested and, therefore, increase the risks associated with investing in our securities. Leverage is generally considered a speculative investment technique. If the value of our assets decreases, leveraging would cause the net asset value attributable to our common stock to decline more than it otherwise would have had we not utilized leverage. Similarly, any decrease in our revenue would cause our net income to decline more than it would have had we not borrowed funds and could negatively affect our ability to make distributions on our common or preferred stock. Our ability to service any debt that we incur depends largely on our financial performance and is subject to prevailing economic conditions and competitive pressures.

As of September 30, 2011, we had outstanding borrowings of \$240.9 million under our Credit Facility and \$150.0 million outstanding under the SBA debentures. Our consolidated debt outstanding was \$390.9 million and had a weighted average annual interest rate at the time of 2.20% exclusive of the fee on undrawn commitment of 0.20% and 3.43% upfront fees on the SBA debentures. Accordingly, to cover the annual interest on our borrowings outstanding at September 30, 2011, at the then current rate, we would have to receive an annual yield of at least 1.01%. This example is for illustrative purposes only, and actual interest rates on our Credit Facility borrowings and SBA debentures are likely to fluctuate. The costs associated with our borrowings, including any increase in the management fee payable to our Investment Adviser, will be borne by our common stockholders.

The following table is designed to illustrate the effect on return to a holder of our common stock of the leverage created by our use of borrowing at September 30, 2011 of 42% of total assets (including such borrowed funds), at a weighted average rate at the time of 2.20%, and assuming hypothetical annual returns on our portfolio of minus 10 to plus 10 percent. The table also assumes that we will maintain a constant level and weighted average rate of leverage. The amount of leverage that we use will vary from time to time. As can be seen, leverage generally increases the return to stockholders when the portfolio return is positive and decreases return when the portfolio return is negative. Actual returns may be greater or less than those appearing in the table.

Assumed return on portfolio (net of expenses) ⁽¹⁾	(10.0)%	(5.0)%		5.0%	10.0%
Corresponding return to common stockholders ⁽²⁾	(21.9)%	(11.9)%	(1.9)%	8.2%	18.2%

- (1) The assumed portfolio return is required by regulation of the SEC and is not a prediction of, and does not represent, our projected or actual performance.
- (2) In order to compute the corresponding return to common stockholders, the assumed return on portfolio is multiplied by the total value of our assets at the beginning of the period to obtain an assumed return to us. From this amount, all interest expense expected to be accrued during the period is subtracted to determine the return available to stockholders. The return available to stockholders is then divided by the total value of our net assets as of the beginning of the period to determine the corresponding return to common stockholders.

We are exposed to risks associated with changes in interest rates that may affect our cost of capital and net investment income.

Since we borrow money to make investments, our net investment income depends, in part, upon the difference between the rate at which we borrow funds and the rate at which we invest those funds. As a result, we can offer no assurance that a significant change in market interest rates will not have a material adverse effect on our net investment income. In the period from June 25, 2007, when we executed our Credit Facility, through September 30, 2011, the applicable LIBOR rate has decreased from 5.3% to 0.2%. In periods of rising interest rates, our cost of funds will increase, which could reduce our net investment income. We may use interest rate risk management techniques, such as total return swaps and interest rate swaps, in an effort to limit our exposure to interest rate fluctuations. These techniques may include various interest rate hedging activities to the extent

Table of Contents

permitted by the 1940 Act. These activities may limit our ability to participate in the benefits of lower interest rates with respect to the hedged portfolio. Adverse developments resulting from changes in interest rates or hedging transactions could have a material adverse effect on our business, financial condition and results of operations. Also, we have limited experience in entering into hedging transactions, and we will initially have to purchase or develop such expertise. See Management s Discussion and Analysis of Financial Conditions and Results of Operations Quantitative and Qualitative Disclosures about Market Risk for more information.

A rise in the general level of interest rates can be expected to lead to higher interest rates applicable to our debt investments. Accordingly, an increase in interest rates would make it easier for us to meet or exceed the incentive fee hurdle and may result in a substantial increase of the amount of incentive fees payable to our Investment Adviser with respect to Pre-Incentive Fee Net Investment Income.

General interest rate fluctuations may have a substantial negative impact on our investments, the value of our common stock and our rate of return on invested capital. A reduction in the interest rates on new investments relative to interest rates on current investments could also have an adverse impact on our net interest income. An increase in interest rates could decrease the value of any investments we hold which earn fixed interest rates and also could increase our interest expense, thereby decreasing our net income. Also, an increase in interest rates available to investors could make investment in our common stock less attractive if we are not able to increase our dividend rate, which could reduce the value of our common stock.

We may in the future determine to fund a portion of our investments with debt securities, which would magnify the potential for loss and the risks of investing in us in the same way as our borrowings.

As a result of an issuance of debt securities, including SBA debentures, we would be exposed to typical risks associated with leverage, including an increased risk of loss and an increase in expenses, which are ultimately borne by our common stockholders. Payment of interest on such debt securities must take preference over any other dividends or other payments to our common stockholders. If we issue debt securities, it is likely that such securities will be governed by an indenture or other instrument containing covenants restricting our operating flexibility. In addition, such securities may be rated by rating agencies, and in obtaining a rating for such securities, we may be required to abide by operating and investment guidelines that could further restrict our operating flexibility. Furthermore, any amounts that we use to service our indebtedness would not be available for distributions to our common stockholders.

We may in the future determine to fund a portion of our investments with preferred stock, which would magnify the potential for loss and the risks of investing in us in the same way as our borrowings.

Preferred stock, which is another form of leverage, has the same risks to our common stockholders as borrowings because the dividends on any preferred stock we issue must be cumulative. If we issue preferred securities they would rank—senior—to common stock in our capital structure. Payment of dividends on, and repayment of the liquidation preference of, such preferred stock would typically take preference over any dividends or other payments to our common stockholders. Also, preferred stockholders are not, typically, subject to any of our expenses or losses and are not entitled to participate in any income or appreciation in excess of their stated preference. Furthermore, preferred stockholders would have separate voting rights and may have rights, preferences or privileges more favorable than those of our common stock. Also, the issuance of preferred securities could have the effect of delaying, deferring or preventing a transaction or a change of control that might involve a premium price for our common stockholders or otherwise be in your best interest.

If we issue preferred stock, debt securities, convertible debt securities or units, the net asset value and market value of our common stock may become more volatile.

We cannot assure you that the issuance of preferred stock and/or debt securities would result in a higher yield or return to the holders of our common stock. The issuance of preferred stock, debt securities, convertible

17

Table of Contents

debt or units would likely cause the net asset value and market value of our common stock to become more volatile. If the dividend rate on the preferred stock, or the interest rate on the debt securities, were to approach the net rate of return on our investment portfolio, the benefit of leverage to the holders of our common stock would be reduced. If the dividend rate on the preferred stock, or the interest rate on the debt securities, were to exceed the net rate of return on our portfolio, the use of leverage would result in a lower rate of return to the holders of common stock than if we had not issued the preferred stock or debt securities. Any decline in the net asset value of our investment would be borne entirely by the holders of our common stock. Therefore, if the market value of our portfolio were to decline, the leverage would result in a greater decrease in net asset value to the holders of our common stock than if we were not leveraged through the issuance of preferred stock. This decline in net asset value would also tend to cause a greater decline in the market price for our common stock.

There is also a risk that, in the event of a sharp decline in the value of our net assets, we would be in danger of failing to maintain required asset coverage ratios which may be required by the preferred stock, debt securities, convertible debt or units or of a downgrade in the ratings of the preferred stock, debt securities, convertible debt or units or our current investment income might not be sufficient to meet the dividend requirements on the preferred stock or the interest payments on the debt securities. In order to counteract such an event, we might need to liquidate investments in order to fund redemption of some or all of the preferred stock, debt securities, convertible debt or units. In addition, we would pay (and the holders of our common stock would bear) all costs and expenses relating to the issuance and ongoing maintenance of the preferred stock, debt securities, convertible debt or any combination of these securities. Holders of preferred stock, debt securities, convertible debt or units may have different interests than holders of common stock and may at times have disproportionate influence over our affairs.

Holders of any preferred stock that we may issue will have the right to elect members of the board of directors and have class voting rights on certain matters.

The 1940 Act requires that holders of shares of preferred stock must be entitled as a class to elect two directors at all times and to elect a majority of the directors if dividends on such preferred stock are in arrears by two years or more, until such arrearage is eliminated. In addition, certain matters under the 1940 Act require the separate vote of the holders of any issued and outstanding preferred stock, including changes in fundamental investment restrictions and conversion to open-end status and, accordingly, preferred stockholders could veto any such changes. Restrictions imposed on the declarations and payment of dividends or other distributions to the holders of our common stock and preferred stock, both by the 1940 Act and by requirements imposed by rating agencies, might impair our ability to maintain our qualification as a RIC for U.S. federal income tax purposes.

We may in the future issue securities for which there is no public market and for which we expect no public market to develop.

In order to raise additional capital, we may issue debt or other securities registered on this registration statement for which no public market exists, and for which no public market is expected to develop. If we issue shares of our common stock as a component of a unit security, we would expect the common stock to separate from the other securities in such unit after a period of time or upon occurrence of an event and to trade publicly on the NASDAQ, which may cause volatility in our publicly traded common stock. To the extent we issue securities for which no public market exists and for which no public market develops, a purchaser of such securities may not be able to liquidate the investment without considerable delay, if at all. If a market should develop for our debt and other securities, the price may be highly volatile, and our debt and other securities may lose value.

There are significant potential conflicts of interest which could impact our investment returns.

The professionals of our Investment Adviser and Administrator may serve as officers, directors or principals of entities that operate in the same or a related line of business as we do or of investment funds managed by

18

Table of Contents

affiliates of PennantPark Investment that currently exist or may be formed in the future. The Investment Adviser and Administrator may be engaged by such funds at any time and without the prior approval of our stockholders or our board of directors. Our board of directors monitors any potential conflict that may arise upon such a development. Accordingly, if this occurs, they may have obligations to investors in those entities, the fulfillment of which might not be in the best interests of us or our stockholders. Currently, the executive officers and directors, as well as the current senior investment professionals of the Investment Adviser, serve as officers and directors of our controlled affiliate and of PennantPark Floating Rate Capital Ltd., another BDC. In addition, we note that any affiliated investment vehicle currently formed or formed in the future and managed by the Investment Adviser or its affiliates may have overlapping investment objectives with our own and, accordingly, may invest in asset classes similar to those targeted by us. As a result, the Investment Adviser may face conflicts in allocating investment opportunities between us and such other entities. Although the Investment Adviser will endeavor to allocate investment opportunities in a fair and equitable manner, it is possible that, in the future, we may not be given the opportunity to participate in investments made by investment funds managed by the Investment Adviser or an investment manager affiliated with the Investment Adviser. In any such case, when the Investment Adviser identifies an investment, it will be forced to choose which investment fund should make the investment. We may co-invest on a concurrent basis with our controlled affiliate, and any other affiliates that the Investment Adviser forms in the future, subject to compliance with applicable regulations and regulatory guidance and our allocation procedures. In certain circumstances, negotiated co-investments may be made only if we receive an order from the SEC permittin

In the course of our investing activities, we will pay investment advisory and incentive fees to our Investment Adviser, and will reimburse our Investment Adviser for certain expenses it incurs. As a result, investors in our common stock will invest on a gross basis and receive distributions on a net basis after expenses, resulting in a lower rate of return than an investor might achieve through direct investments. Accordingly, there may be times when the management team of the Investment Adviser has interests that differ from those of our stockholders, giving rise to a conflict.

We have entered into the License Agreement with PennantPark Investment Advisers, pursuant to which our Investment Adviser has agreed to grant us a royalty-free non-exclusive license to use the name PennantPark. The License Agreement will expire (i) upon expiration or termination of the Investment Management Agreement, (ii) if the Investment Adviser ceases to serve as our investment adviser, (iii) by either party upon sixty days written notice or (iv) by the Investment Adviser at any time in the event we assign or attempt to assign or sublicense the License Agreement or any of our rights or duties thereunder without the prior written consent of the Investment Adviser.

Other than with respect to this limited license, we have no legal right to the PennantPark name. In addition, we pay PennantPark Investment Administration, an affiliate of the Investment Adviser, our allocable portion of overhead and other expenses incurred by PennantPark Investment Administration in performing its obligations under our Administration Agreement, including rent and our allocable portion of the cost of our chief financial officer and chief compliance officer and their respective staffs. These arrangements may create conflicts of interest that our board of directors must monitor.

The trading market or market value of any publicly issued debt or convertible debt securities may be volatile.

If we publicly issue debt or convertible debt securities, they may or may not have an established trading market. We cannot assure investors that a trading market for our publicly issued debt or convertible debt securities would develop or be maintained if developed. In addition to our creditworthiness, many factors may materially adversely affect the trading market for, and market value of, our publicly issued debt or convertible debt securities. These factors include the following:

the time remaining to the maturity of these debt securities;

19

Table of Contents

the outstanding principal amount of debt securities with terms identical to these debt securities;

the supply of debt securities trading in the secondary market, if any;

the redemption, repayment or convertible features, if any, of these debt securities;

the level, direction and volatility of market interest rates generally; and

market rates of interest higher or lower than rates borne by the debt securities.

There also may be a limited number of buyers for our debt securities. This too may materially adversely affect the market value of the debt securities or the trading market for the debt securities. Our debt securities may include convertible features that cause them to more closely bear risks associated with an investment in our common stock.

Our credit ratings may not reflect all risks of an investment in debt securities.

Our credit ratings, if any, are an assessment of our ability to pay our obligations. Consequently, real or anticipated changes in our credit ratings will generally affect the market value of any publicly issued debt securities. Our credit ratings, however, may not reflect the potential impact of risks related to market conditions generally or other factors discussed above on the market value of, or trading market for, any publicly issued debt securities.

Terms relating to redemption may materially adversely affect the return on any debt securities.

If we issue debt securities that are redeemable at our option, we may choose to redeem the debt securities at times when prevailing interest rates are lower than the interest rate paid on the debt securities. In addition, if the debt securities are subject to mandatory redemption, we may be required to redeem the debt securities at times when prevailing interest rates are lower than the interest rate paid on the debt securities. In this circumstance, a holder of our debt securities may not be able to reinvest the redemption proceeds in a comparable security at an effective interest rate as high as the debt securities being redeemed.

If we issue subscription rights or warrants for our common stock, your interest in us may be diluted as a result of such rights or warrants offering.

Stockholders who do not fully exercise rights or warrants issued to them in an offering of subscription rights or warrants to purchase our common stock should expect that they will, at the completion of the offering, own a smaller proportional interest in us than would otherwise be the case if they fully exercised their rights or warrants. We cannot state precisely the amount of any such dilution in share ownership because we do not know what proportion of the common stock would be purchased as a result of any such offering.

In addition, if the subscription price or warrant price is less than our net asset value per share of common stock at the time of such offering, then our stockholders would experience an immediate dilution of the aggregate net asset value of their shares as a result of the offering. The amount of any such decrease in net asset value is not predictable because it is not known at this time what the subscription price, warrant price or net asset value per share will be on the expiration date of such offering or what proportion of our common stock will be purchased as a result of any such offering.

We may experience fluctuations in our quarterly results.

We could experience fluctuations in our quarterly operating results due to a number of factors, including the interest rate payable on the debt securities we acquire, the default rate on such securities, the level of our expenses, variations in, and the timing of the recognition of, realized and unrealized gains or losses, the degree to which we encounter competition in our markets and general economic conditions. However, as a result of our

20

Table of Contents

irrevocable election to apply the fair value option to our Credit Facility future decreases of fair value of our debt will have a corresponding increase to our net asset value. Further increases of fair value of our debt will have the opposite effect. This will tend to mitigate volatility in our earnings and net asset value. As a result of these factors, results for any period should not be relied upon as being indicative of performance in future periods.

Changes in laws or regulations governing our operations may adversely affect our business.

We and our portfolio companies are subject to regulation by laws at the local, state and federal levels. These laws and regulations, as well as their interpretation, may be changed from time to time. Accordingly, any change in these laws or regulations could have a material adverse effect on our business. See Regulation for more information.

Our board of directors may change our investment objectives, operating policies and strategies without prior notice or stockholder approval.

Our board of directors has the authority to modify or waive certain of our operating policies and strategies without prior notice and without stockholder approval (except as required by the 1940 Act). However, absent stockholder approval, we may not change the nature of our business so as to cease to be, or withdraw our election as, a BDC. We cannot predict the effect any changes to our current operating policies and strategies would have on our business, operating results and value of our stock. Nevertheless, the effects may adversely affect our business and impact our ability to make distributions.

RISKS RELATING TO THE ILLIQUID NATURE OF OUR PORTFOLIO ASSETS

We invest in illiquid assets, and our valuation procedures with respect to such assets may result in recording values that are materially different than the values we ultimately receive upon disposition of such assets.

All of our investments are recorded using broker or dealer quotes, or at fair value as determined in good faith by our board of directors. We expect that primarily most, if not all, of our investments (other than cash and cash equivalents) and the fair value of our Credit Facility will be classified as Level 3 under Accounting Standards Codification (ASC) 820, Fair Value Measurements. This means that our portfolio valuations will be based on unobservable inputs and our own assumptions about how market participants would price the asset or liability. We expect that inputs into the determination of fair value of our portfolio investments and Credit Facility borrowings will require significant management judgment or estimation. Even if observable market data is available, such information may be the result of consensus pricing information or broker quotes which include a disclaimer that the broker would not be held to such a price in an actual transaction. The non-binding nature of consensus pricing and/or quotes accompanied by disclaimer materially reduces the reliability of such information.

Determining fair value requires that judgment be applied to the specific facts and circumstances of each portfolio investment while employing a consistently applied valuation process for the types of investments we make. In determining fair value in good faith, we generally obtain financial and other information from portfolio companies, which may represent unaudited, projected or pro forma financial information. Unlike banks, we are not permitted to provide a general reserve for anticipated loan losses; we are instead required by the 1940 Act to specifically fair value each individual investment on a quarterly basis. We record unrealized appreciation if we believe that the underlying portfolio company has appreciated in value. Likewise, we record unrealized depreciation if we believe that the underlying portfolio company has depreciated in value. As a result, there will be uncertainty as to the value of our portfolio investments.

We adjust quarterly the valuation of our portfolio to reflect our board of directors determination of the fair value of each investment in our portfolio. Any changes in fair value are recorded in the Consolidated Statement of Operations as net change in unrealized appreciation or depreciation.

21

Table of Contents

At each quarter-end, many of our portfolio assets are recorded at fair value as determined in good faith by our board of directors. As we invest a greater percentage of our total assets in private investments, more of our portfolio assets will be recorded at fair value as determined in good faith by our board of directors. Our board of directors uses the services of one or more nationally recognized independent valuation firms to aid it in determining the fair value of these securities. The factors that may be considered in fair value pricing of our investments include the nature and realizable value of any collateral, the portfolio company s ability to make payments and its earnings and cash flows, the markets in which the portfolio company does business, comparison to publicly traded companies and other relevant factors. Because valuations may fluctuate over short periods of time and may be based on estimates, our determinations of fair value may differ materially from the value received in an actual transaction. Additionally, valuations of private securities and private companies are inherently uncertain. Our net asset value could be adversely affected if our determinations regarding the fair value of our investments were materially higher than the values that we ultimately realize upon the disposal of such securities.

The lack of liquidity in our investments may adversely affect our business.

We may acquire our investments directly from the issuer in privately negotiated transactions. Substantially all of these securities are subject to legal and other restrictions on resale or are otherwise less liquid than publicly traded securities. We typically exit our investments when the portfolio company has a liquidity event such as a sale, refinancing, or initial public offering of the company, but we are not required to do so.

The illiquidity of our investments may make it difficult or impossible for us to sell such investments if the need arises, particularly in light of recent market developments in which investor appetite for illiquid securities was substantially diminished. In addition, if we are required to liquidate all or a portion of our portfolio quickly, we may realize significantly less than the value at which we have previously recorded our investments, which could have a material adverse effect on our business, financial condition and results of operations. In addition, we may face other restrictions on our ability to liquidate an investment in a portfolio company to the extent that we have material non-public information regarding such portfolio company.

Securities purchased by us that are liquid at the time of purchase may subsequently become illiquid due to events relating to the issuer of the securities, market events, economic conditions or investor perceptions. Domestic and foreign markets are complex and interrelated, so that events in one sector of the world markets or economy, or in one geographical region, can reverberate and have materially negative consequences for other market, economic or regional sectors in a manner that may not be foreseen and which may materially harm our business.

A general disruption in the credit markets could materially damage our business.

We are susceptible to the risk of significant loss if we are forced to discount the value of our investments in order to provide liquidity to meet our liability maturities. Our borrowings under our Credit Facility and SBIC LP s SBA debentures are collateralized by the assets in each entity s investment portfolio. A general disruption in the credit markets could result in a diminished appetite for our securities. In addition, with respect to over-the-counter traded securities, the continued viability of any over-the-counter secondary market depends on the continued willingness of dealers and other participants to purchase the securities.

If the fair value of our assets declines substantially, we may fail to maintain the asset coverage ratios stipulated by the 1940 Act, which could, in turn, cause us to lose our status as a BDC and materially impair our business operations. Our liquidity could be impaired further by an inability to access the capital markets or to draw down our Credit Facility. These situations may arise due to circumstances that we may be unable to control, such as a general disruption in the credit markets, a severe decline in the value of the U.S. dollar, a sharp economic downturn or an operational problem that affects third parties or us, and could materially damage our business.

22

Table of Contents

We rely in part on our over-the-counter securities to provide us with adequate liquidity, but even these securities did face liquidity constraints under recent market conditions.

The market for other over-the-counter traded securities has weakened in the recent past as the viability of any over-the-counter secondary market depends on the continued willingness of dealers and other participants to purchase the securities.

RISKS RELATED TO OUR INVESTMENTS

Our investments in prospective portfolio companies may be risky, and you could lose all or part of your investment.

We intend to invest primarily in senior secured loans, mezzanine debt and selected equity investments issued by U.S. middle-market companies.

Senior Secured Loans: When we extend senior secured loans, which we define to include first lien debt, we will generally take a security interest in the available assets of these portfolio companies, including the equity interests of their subsidiaries, although this will not always be the case. We expect this security interest, if any, to help mitigate the risk that we will not be repaid. However, there is a risk that the collateral securing our loans may decrease in value over time, may be difficult to sell in a timely manner, may be difficult to appraise and may fluctuate in value based upon the success of the business and market conditions, including as a result of the inability of the portfolio company to raise additional capital. Also, in some circumstances, our lien could be subordinated to claims of other creditors. In addition, deterioration in a portfolio company s financial condition and prospects, including its inability to raise additional capital, may be accompanied by deterioration in the value of the collateral for the loan. Consequently, the fact that a loan is secured does not guarantee that we will receive principal and interest payments according to the loan s terms, or at all, or that we will be able to collect on the loan should we be forced to enforce our remedies.

Mezzanine Debt: Our mezzanine debt investments, which we define to include second lien secured and subordinated debt, will generally be subordinated to senior secured loans and will generally be unsecured. Our second lien debt is subordinated debt that benefits from a collateral interest in the borrower. As such, other creditors may rank senior to us in the event of insolvency. This may result in an above average amount of risk and volatility or a loss of principal. These investments may involve additional risks that could adversely affect our investment returns. To the extent interest payments associated with such debt are deferred, such debt may be subject to greater fluctuations in valuations, and such debt could subject us and our stockholders to non-cash income. Since we will not receive cash prior to the maturity of some of our mezzanine debt investments, such investments may be of greater risk than cash paying loans.

Equity Investments: We have made and expect to continue to make select equity investments. In addition, when we invest in senior secured loans or mezzanine debt, we may acquire warrants to purchase equity investments from time to time. Our goal is ultimately to dispose of these equity investments and realize gains upon our disposition of such interests. However, the equity investments we receive may not appreciate in value and, in fact, may decline in value. Accordingly, we may not be able to realize gains from our equity investments, and any gains that we do realize on the disposition of any equity investments may not be sufficient to offset any other losses we experience.

In addition, investing in middle-market companies involves a number of significant risks, including:

companies may have limited financial resources and may be unable to meet their obligations under their debt securities that we hold, which may be accompanied by a deterioration in the value of any collateral and a reduction in the likelihood of us realizing any guarantees we may have obtained in connection with our investment;

Table of Contents 61

23

Table of Contents

they typically have shorter operating histories, narrower product lines and smaller market shares than larger businesses, which tend to render them more vulnerable to competitors—actions and changing market conditions, as well as general economic downturns;

they are more likely to depend on the management talents and efforts of a small group of persons; therefore, the death, disability, resignation or termination of one or more of these persons could have a material adverse impact on our portfolio company and, in turn, on us;

they generally have less predictable operating results, may from time to time be parties to litigation, may be engaged in rapidly changing businesses with products subject to a substantial risk of obsolescence, and may require substantial additional capital to support their operations, finance expansion or maintain their competitive position. In addition, our executive officers, directors and our Investment Adviser may, in the ordinary course of business, be named as defendants in litigation arising from our investments in the portfolio companies; and

they may have difficulty accessing the capital markets to meet future capital needs, which may limit their ability to grow or to repay their outstanding indebtedness upon maturity.

Under the 1940 Act we may invest up to 30% of our assets in investments that are not qualifying assets for business development companies. If we do not invest a sufficient portion of our assets in qualifying assets, we could be precluded from investing in assets that we deem to be attractive.

As a BDC, we may not acquire any asset other than qualifying assets, as defined under the 1940 Act, unless at the time the acquisition is made such qualifying assets represent at least 70% of the value of our total assets. Qualifying assets include investments in U.S. operating companies whose securities are not listed on a national securities exchange and companies listed on a national securities exchange subject to a market capitalization limit of \$250 million. Qualifying assets also include cash, cash equivalents, government securities and high quality debt securities maturing in one year or less from the time of investment.

We believe that most of our senior secured loans and mezzanine debt investments will constitute qualifying assets. However, we may be precluded from investing in what we believe are attractive investments if such investments are not qualifying assets for purposes of the 1940 Act. If we do not invest a sufficient portion of our assets in qualifying assets, we will be prohibited from making any additional investment that is not a qualifying asset and could be forced to forgo attractive investment opportunities. Similarly, these rules could prevent us from making follow-on investments in existing portfolio companies (which could result in the dilution of our position) or could require us to dispose of investments at inappropriate times in order to comply with the 1940 Act. If we need to dispose of such investments quickly, it would be difficult to dispose of such investments on favorable terms. For example, we may have difficulty in finding a buyer and, even if we do find a buyer, we may have to sell the investments at a substantial loss.

We are a non-diversified investment company within the meaning of the 1940 Act, and therefore we generally are not limited with respect to the proportion of our assets that may be invested in securities of a single issuer.

We are classified as a non-diversified investment company within the meaning of the 1940 Act, which means that we are not limited by the 1940 Act with respect to the proportion of our assets that we may invest in securities of a single issuer, excluding limitations on investments in other investment companies. To the extent that we assume large positions in the securities of a small number of issuers, our net asset value may fluctuate to a greater extent than that of a diversified investment company as a result of changes in the financial condition or the market s assessment of the issuer. We may also be more susceptible to any single economic or regulatory occurrence than a diversified investment company. Beyond our income tax diversification requirements, we do not have fixed guidelines for diversification, and our investments could be concentrated in relatively few portfolio companies.

Economic recessions or downturns could impair our portfolio companies and harm our operating results.

Many of our portfolio companies are susceptible to economic slowdowns or recessions and may be unable to repay our loans during these periods. Therefore, our non-performing assets are likely to increase, and the value of our portfolio is likely to decrease during these periods. Adverse economic conditions also may decrease the value of collateral securing some of our loans and the value of our equity investments. Economic slowdowns or recessions could lead to financial losses in our portfolio and a material decrease in revenues, net income and assets. Unfavorable economic conditions also could increase our funding costs, limit our access to the capital markets or result in a decision by lenders not to extend credit to us. These events could prevent us from increasing investments and materially harm our operating results.

A portfolio company s failure to satisfy financial or operating covenants imposed by us or other lenders could lead to defaults and potential termination of its loans and foreclosure on its secured assets, which could trigger cross-defaults under other agreements and jeopardize our portfolio company s ability to meet its obligations under the debt securities that we hold. We may incur expenses to the extent necessary to seek recovery upon default or to negotiate new terms with a defaulting portfolio company. Depending on the facts and circumstances of our investments and the extent of our involvement in the management of a portfolio company, upon the bankruptcy of a portfolio company, a bankruptcy court may recharacterize our debt investments as equity investments and subordinate all or a portion of our claim to that of other creditors. This could occur regardless of how we may have structured our investment.

If we fail to make follow-on investments in our portfolio companies, this could impair the value of our portfolio.

Following an initial investment in a portfolio company, we may make additional investments in that portfolio company as follow-on investments, in order to:

increase or maintain in whole or in part our equity ownership percentage;

exercise warrants, options or convertible securities that were acquired in the original or subsequent financing; or

attempt to preserve or enhance the value of our investment.

We have the discretion to make any follow-on investments, subject to the availability of capital resources. We may elect not to make follow-on investments or otherwise lack sufficient funds to make those investments. Any failure to make follow-on investments may, in some circumstances, jeopardize the continued viability of a portfolio company and our initial investment, or may result in a missed opportunity for us to increase our participation in a successful operation. Even if we have sufficient capital to make a desired follow-on investment, we may elect not to make a follow-on investment because we may not want to increase our concentration of risk, because we prefer other opportunities, or because we are inhibited by compliance with BDC requirements or the desire to maintain our tax status.

Because we do not generally hold controlling equity interests in our portfolio companies, we are not in a position to exercise control over our portfolio companies or to prevent decisions by management of our portfolio companies that could decrease the value of our investments.

Because we do not, generally, have controlling equity positions in our portfolio companies, we are subject to the risk that a portfolio company may make business decisions with which we disagree, and the stockholders and management of a portfolio company may take risks or otherwise act in ways that are adverse to our interests. Due to the lack of liquidity for the debt and equity investments that we typically hold in our portfolio companies, we may not be able to dispose of our investments in the event we disagree with the actions of a portfolio company, and may therefore suffer a decrease in the value of our investments.

An investment strategy focused primarily on privately held companies, including controlled equity interests, presents certain challenges, including the lack of available or comparable information about these companies, a dependence on the talents and efforts of only a few key portfolio company personnel and a greater vulnerability to economic downturns.

We have invested and intend to continue to invest primarily in privately held companies. Generally, little public information exists about these companies, and we will rely on the ability of our Investment Adviser s investment professionals to obtain adequate information to evaluate the potential returns from investing in these companies. If they are unable to uncover all material information about these companies, we may not make a fully informed investment decision, and we may lose value on our investments. Also, privately held companies frequently have less diverse product lines and smaller market presence than larger competitors. These factors could have a materially adverse affect our investment returns as compared to companies investing primarily in the securities of public companies.

Our portfolio companies may incur debt that ranks equally with, or senior to, our investments in such companies.

We invest primarily in senior secured loans, mezzanine debt and equity investments issued by our portfolio companies. The portfolio companies usually will have, or may be permitted to incur, other debt that ranks equally with, or senior to our investments. By their terms, such debt instruments may provide that the holders are entitled to receive payment of interest or principal on or before the dates on which we are entitled to receive payments in respect of the debt securities in which we invest. Also, in the event of insolvency, liquidation, dissolution, reorganization or bankruptcy of a portfolio company, holders of debt instruments ranking senior to our investment in that portfolio company would typically be entitled to receive payment in full before we receive any distribution in respect of our investment. After repaying such senior creditors, the portfolio company may not have any remaining assets to use for repaying its obligation to us. In the case of debt ranking equally with debt securities in which we invest, we would have to share on an equal basis any distributions with other creditors holding such debt in the event of an insolvency, liquidation, dissolution, reorganization or bankruptcy of the relevant portfolio company.

Our incentive fee may induce the Investment Adviser to make speculative investments.

The incentive fee payable by us to PennantPark Investment Advisers may create an incentive for PennantPark Investment Advisers to make investments on our behalf that are risky or more speculative than would be the case in the absence of such compensation arrangement. The incentive fee payable to our Investment Adviser is calculated based on a percentage of our return on invested capital. This may encourage our Investment Adviser to use leverage to increase the return on our investments. Under certain circumstances, the use of leverage may increase the likelihood of default, which would disfavor the holders of our common stock. In addition, our Investment Adviser will receive the incentive fee based, in part, upon net capital gains realized on our investments. Unlike that portion of the incentive fee based on income, there is no hurdle applicable to the portion of the incentive fee based on net capital gains. As a result, the Investment Adviser may have a tendency to invest more capital in investments that are likely to result in capital gains as compared to income producing securities. Such a practice could result in our investing in more speculative securities than would otherwise be the case, which could result in higher investment losses, particularly during economic downturns.

The part of our incentive fee payable to PennantPark Investment Advisers that relates to net investment income is computed and paid on income that has been accrued but that may not have been received in cash. PennantPark Investment Advisers is not obligated to reimburse us for any such incentive fees even if we subsequently incur losses or never receive in cash the deferred income that was previously accrued. As a result, there is a risk that we will pay incentive fees with respect to income that we never receive in cash.

26

We may make investments that cause our shareholders to bear investment advisory fees and other expenses on such investments in addition to our management fees and expenses.

We may invest, to the extent permitted by law, in the securities and instruments of other investment companies and companies that would be investment companies but are excluded from the definition of an investment company provided in Section 3(c) of the 1940 Act. To the extent we so invest, we will bear our ratable share of any such investment company s expenses, including management and performance fees. We will also remain obligated to pay investment advisory fees, consisting of a base management fee and incentive fees, to PennantPark Investment Advisers with respect to investments in the securities and instruments of other investment companies under our Investment Management Agreement. With respect to any such investments, each of our stockholders will bear his or her share of the investment advisory fees of PennantPark Investment Advisers as well as indirectly bearing the investment advisory fees and other expenses of any investment companies in which we invest.

We may be obligated to pay our Investment Adviser incentive compensation even if we incur a loss.

Our Investment Adviser is entitled to incentive compensation for each fiscal quarter in an amount equal to a percentage of the excess of our investment income for that quarter (before deducting incentive compensation, net operating losses and certain other items) above a threshold return for that quarter. Our pre-incentive fee net investment income for incentive compensation purposes excludes realized and unrealized capital losses that we may incur in the fiscal quarter, even if such capital losses result in a net loss on our Consolidated Statement of Operations for that quarter. Thus, we may be required to pay our Investment Adviser incentive compensation for a fiscal quarter even if there is a decline in the value of our portfolio or we incur a net loss for that quarter.

Our investments in foreign debt securities may involve significant risks in addition to the risks inherent in U.S. investments.

Our investment strategy contemplates potential investments in securities of companies located outside of the United States, to the extent permitted under the 1940 Act. Investing in companies located outside of the United States may expose us to additional risks not typically associated with investing in U.S. companies. These risks include changes in exchange control regulations, political and social instability, expropriation, imposition of foreign taxes, less liquid markets and less available information than is generally the case in the United States, higher transaction costs, less government supervision of exchanges, brokers and issuers, less developed bankruptcy laws, difficulty in enforcing contractual obligations, lack of uniform accounting and auditing standards and greater price volatility.

Although most of our investments will be U.S. dollar-denominated, any investments denominated in a foreign currency will be subject to the risk that the value of a particular currency will change in relation to one or more other currencies. Among the factors that may affect currency values are trade balances, the level of short-term interest rates, differences in relative values of similar assets in different currencies, long-term opportunities for investment and capital appreciation, and political developments. We may employ hedging techniques to minimize these risks, but we can offer no assurance that we will, in fact, hedge currency risk or, that if we do, such strategies will be effective.

The effect of global climate change may impact the operations of our portfolio companies.

There may be evidence of global climate change. Climate change creates physical and financial risk and some of our portfolio companies may be adversely affected by climate change. For example, the needs of customers of energy companies vary with weather conditions, primarily temperature and humidity. To the extent weather conditions are affected by climate change, energy use could increase or decrease depending on the duration and magnitude of any changes. Increases in the cost of energy could adversely affect the cost of operations of our portfolio companies if the use of energy products or services is material to their business. A

27

Table of Contents

decrease in energy use due to weather changes may affect some of our portfolio companies financial condition, through decreased revenues. Extreme weather conditions in general require more system backup, adding to costs, and can contribute to increased system stresses, including service interruptions.

We may expose ourselves to risks if we engage in hedging transactions.

If we engage in hedging transactions, we may expose ourselves to risks associated with such transactions. We may borrow under a credit facility in currencies selected to minimize our foreign currency exposure or use instruments such as forward contracts, currency options and interest rate swaps, caps, collars and floors to seek to hedge against fluctuations in the relative values of our portfolio positions from changes in currency exchange rates and market interest rates. Hedging against a decline in the values of our portfolio positions does not eliminate the possibility of fluctuations in the values of such positions or prevent losses if the values of such positions decline. However, such hedging can establish other positions designed to gain from those same developments, thereby offsetting the decline in the value of such portfolio positions. Such hedging transactions may also limit the opportunity for gain if the values of the underlying portfolio positions should increase. Moreover, it may not be possible to hedge against an exchange rate or interest rate fluctuation that is so generally anticipated that we are not able to enter into a hedging transaction at an acceptable price.

While we may enter into such transactions to seek to reduce currency exchange rate and interest rate risks, unanticipated changes in currency exchange rates or interest rates may result in poorer overall investment performance than if we had not engaged in any such hedging transactions. In addition, the degree of correlation between price movements of the instruments used in a hedging strategy and price movements in the portfolio positions being hedged may vary. Moreover, for a variety of reasons, we may not seek to establish a perfect correlation between such hedging instruments and the portfolio holdings being hedged. Any such imperfect correlation may prevent us from achieving the intended hedge and expose us to risk of loss. In addition, it may not be possible to hedge fully or perfectly against currency fluctuations affecting the value of securities denominated in non-U.S. currencies because the value of those securities is likely to fluctuate as a result of factors not related to currency fluctuations.

RISKS RELATING TO AN INVESTMENT IN OUR COMMON STOCK

We may again obtain the approval of our stockholders to issue shares of our common stock at prices below the then current net asset value per share of our common stock. If we receive such approval from the stockholders, in the future we may again issue shares of our common stock at a price below the then current net asset value per share of common stock. Any such issuance could materially dilute your interest in our common stock and reduce our net asset value per share.

We may again obtain the approval of our stockholders to issue shares of our common stock at prices below the then current net asset value per share of our common stock. Such approval has allowed, and may again allow, us to access the capital markets in a way that we typically are unable to do as a result of restrictions that, absent stockholder approval, apply to BDCs under the 1940 Act.

Any sale or other issuance of shares of our common stock at a price below net asset value per share has resulted and will continue to result in an immediate dilution to your interest in our common stock and a reduction of our net asset value per share. This dilution would occur as a result of a proportionately greater decrease in a stockholder s interest in our earnings and assets and voting interest in us than the increase in our assets resulting from such issuance. Because the number of future shares of common stock that may be issued below our net asset value per share and the price and timing of such issuances are not currently known, we cannot predict the actual dilutive effect of any such issuance. We also cannot determine the resulting reduction in our net asset value per share of any such issuance at this time. We caution you that such effects may be material, and we undertake to describe all the material risks and dilutive effects of any offering that we make at a price below our then current net asset value in the future in a prospectus supplement issued in connection with any such offering.

28

There is a risk that our stockholders may not receive distributions or that our distributions may not grow over time.

We intend to make distributions on a quarterly basis to our stockholders out of assets legally available for distribution. We cannot assure you that we will achieve investment results that will allow us to make a specified level of cash distributions or year-to-year increases in cash distributions. In addition, due to the asset coverage test applicable to us as a BDC, we may be limited in our ability to make distributions. Further, if more stockholders opt to receive cash dividends and other distributions rather than participate in our dividend reinvestment plan, we may be forced to liquidate some of our investments and raise cash in order to make distribution payments, which could materially harm our business. Finally, to the extent we make distributions to stockholders which include a return of capital, that portion of the distribution essentially constitutes a return of the stockholders investment. Although such return of capital may not be taxable, such distributions may increase an investor s tax liability for capital gains upon the future sale of our common stock.

Investing in our shares may involve an above average degree of risk.

The investments we make in accordance with our investment objectives may result in a higher amount of risk and volatility than alternative investment options or loss of principal. Our investments in portfolio companies may be highly speculative and aggressive and therefore, an investment in our shares may not be suitable for someone with lower risk tolerance.

We may allocate the net proceeds from an offering in ways with which you may not agree.

We have significant flexibility in investing the net proceeds of any offering of our securities and may use the net proceeds from an offering in ways with which you may not agree or for purposes other than those contemplated at the time of the offering.

Our shares may trade at discounts from net asset value or at premiums that are unsustainable over the long term.

Shares of BDCs may trade at a market price that is less than the net asset value that is attributable to those shares. Our shares have traded above and below our net asset value, or NAV. Our shares traded on the NASDAQ Global Select Market at \$8.92 and \$10.61 as of September 30, 2011 and 2010, respectively. Our NAV was \$10.13 and \$10.69 as of September 30, 2011 and 2010, respectively. The possibility that our shares of common stock will trade at a discount from NAV or at a premium that is unsustainable over the long term is separate and distinct from the risk that our NAV will decrease. It is not possible to predict whether our shares will trade at, above or below NAV in the future.

The market price of our common stock may fluctuate significantly.

The market price and liquidity of the market for shares of our common stock may be significantly affected by numerous factors, some of which are beyond our control and may not be directly related to our operating performance. These factors include:

significant volatility in the market price and trading volume of securities of BDCs or other companies in our sector, which are not necessarily related to the operating performance of these companies;

changes in regulatory policies or tax guidelines, particularly with respect to RICs, BDCs or SBICs;

any loss of BDC, RIC or SBIC status;

changes in earnings or variations in operating results;

Table of Contents

any shortfall in revenue or net income or any increase in losses from levels expected by investors or securities analysts;

the inability of our Investment Adviser to employ additional experienced investment professionals or the departure of any of the Investment Adviser s key personnel;

operating performance of companies comparable to us;

general economic trends and other external factors;

conversion features of subscription rights, warrants or convertible debt; and

loss of a major funding source.

Since our initial listing on the NASDAQ Global Select Market, our shares of common stock have traded at a wide range of prices. We can offer no assurance that our shares of common stock will not display similar volatility in future periods.

We may be unable to invest the net proceeds raised from offerings on acceptable terms, which would harm our financial condition and operating results.

Until we identify new investment opportunities, we intend to either invest the net proceeds of future offerings in cash equivalents, U.S. government securities and other high-quality debt investments that mature in one year or less or use the net proceeds from such offerings to reduce then-outstanding obligations under our Credit Facility. We cannot assure you that we will be able to find enough appropriate investments that meet our investment criteria or that any investment we complete using the proceeds from an offering will produce a sufficient return.

The SBA also limits an SBIC from investing idle funds in the following types of securities:

direct obligations of, or obligations guaranteed as to principal and interest by, the U.S. government, which mature within 15 months from the date of the investment;

repurchase agreements with federally insured institutions with a maturity of seven days or less (and the securities underlying the repurchase obligations must be direct obligations of or guaranteed by the federal government);

certificates of deposit with a maturity of one year or less, issued by a federally insured institution; or

a deposit account in a federally insured institution that is subject to a withdrawal restriction of one year or less. Sales of substantial amounts of our securities may have an adverse effect on the market price of our securities.

Sales of substantial amounts of our securities, or the availability of such securities for sale, could adversely affect the prevailing market prices for our securities. If this occurs and continues it could impair our ability to raise additional capital through the sale of securities should we desire to do so.

You may have current tax liabilities on distributions you reinvest in our common stock.

Under the dividend reinvestment plan, if you own shares of our common stock registered in your own name, you will have all cash distributions automatically reinvested in additional shares of our common stock unless you opt out of the dividend reinvestment plan by delivering a written notice to the plan administrator prior to the record date of the next dividend or distribution. If you have not opted out of the dividend reinvestment plan, you will be deemed to have received, and for federal income tax purposes will be taxed on, the amount reinvested

30

Table of Contents

in our common stock to the extent the amount reinvested was not a tax-free return of capital. As a result, you may have to use funds from other sources to pay your federal income tax liability on the value of the common stock received. See Management s Discussion and Analysis of Financial Condition and Results of Operations Liquidity and Capital Resources Distributions.

There is a risk that our common stockholders may receive our stock as dividends, in which case they may be required to pay tax in excess of the cash they receive.

If we distribute our common stock as a dividend of our taxable income, a shareholder could receive a portion of the dividends declared and distributed by us in shares of our common stock with the remaining amount in cash. A shareholder will be considered to have recognized dividend income equal to the fair market value of the stock paid by us plus cash received with respect to such dividend. We have not elected to distribute stock as a dividend but reserve the right to do so in the future.

We incur significant costs as a result of being a publicly traded company.

As a publicly traded company, we incur legal, accounting and other expenses, including costs associated with the periodic reporting requirements applicable to a company whose securities are registered under the Securities Exchange Act of 1934, as amended (the Exchange Act), as well as additional corporate governance requirements, including requirements under the Sarbanes-Oxley Act of 2002 (the Sarbanes-Oxley Act), and other rules implemented by the SEC and the listing standards of the NASDAQ.

Provisions of the Maryland General Corporation Law and of our charter and bylaws could deter takeover attempts and have an adverse impact on the price of our common stock.

The Maryland General Corporation Law, our charter and our bylaws contain provisions that may discourage, delay or make more difficult a change in control of PennantPark Investment Corporation or the removal of our directors. We are subject to the Maryland Business Combination Act, the application of which is subject to any applicable requirements of the 1940 Act. Our board of directors has adopted a resolution exempting from the Business Combination Act any business combination between us and any other person, subject to prior approval of such business combination by our board, including approval by a majority of our disinterested directors. If the resolution exempting business combinations is repealed or our board does not approve a business combination, the Business Combination Act may discourage third parties from trying to acquire control of us and increase the difficulty of consummating such an offer.

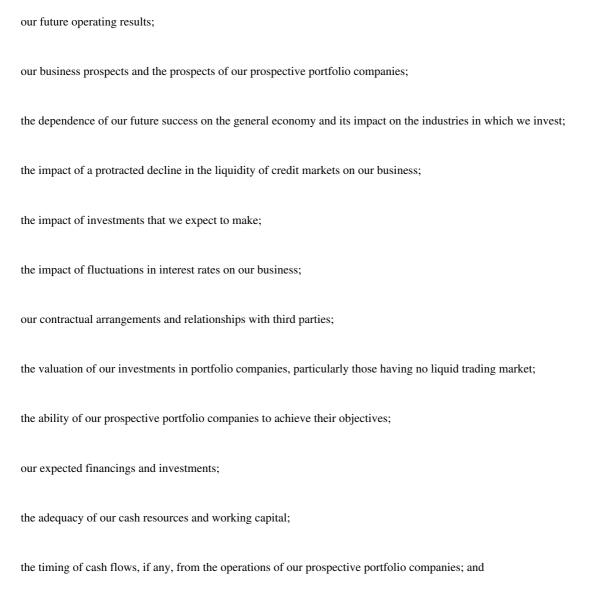
In addition, our bylaws exempt from the Maryland Control Share Acquisition Act acquisitions of our common stock by any person. If we amend our bylaws to repeal the exemption from such act, it may make it more difficult for a third party to obtain control of us and increase the difficulty of consummating such an offer. Our bylaws require us to consult with the SEC staff before we repeal such exemption. Also, our charter provides for classifying our board of directors in three classes serving staggered three-year terms, and provisions of our charter authorizes our board of directors to classify or reclassify shares of our stock in one or more classes or series, to cause the issuance of additional shares of our stock, and to amend our charter, without stockholder approval, to increase or decrease the number of shares of stock that we have authority to issue.

These anti-takeover provisions may inhibit a change of control in circumstances that could give our stockholders the opportunity to realize a premium over the market price for our common stock.

31

FORWARD-LOOKING STATEMENTS

This prospectus contains statements that constitute forward-looking statements, which relate to us and our consolidated subsidiaries regarding future events or our future performance or financial condition. These forward-looking statements are not historical facts, but rather are based on current expectations, estimates and projections about our industry, our beliefs and our assumptions. The forward-looking statements contained in this prospectus involve risks and uncertainties, including statements as to:



the ability of our Investment Adviser to locate suitable investments for us and to monitor and administer our investments.

We use words such as anticipates, believes, expects, intends, seeks, plans, estimates and similar expressions to identify forward-looking statements. You should not place undue reliance on the forward looking statements as our actual results could differ materially from those projected in the forward-looking statements for any reason, including the factors set forth in our prospectus entitled Risk Factors and elsewhere.

Although we believe that the assumptions on which these forward-looking statements are based are reasonable, any of those assumptions could prove to be inaccurate, and as a result, the forward-looking statements based on those assumptions also could be inaccurate. Important

assumptions include our ability to originate new loans and investments, certain margins and levels of profitability and the availability of additional capital. In light of these and other uncertainties, the inclusion of a projection or forward-looking statement in this prospectus should not be regarded as a representation by us that our plans and objectives will be achieved.

We have based the forward-looking statements included in this prospectus on information available to us on the date of this prospectus, and we assume no obligation to update any such forward-looking statements. Although we undertake no obligation to revise or update any forward-looking statements in this prospectus, whether as a result of new information, future events or otherwise, you are advised to consult any additional disclosures that we may make directly to you or through supplemental prospectus that we in the future may file with SEC including annual and quarterly reports on Form 10-K/Q and current reports on Form 8-K.

You should understand that, under Sections 27A(b)(2)(B) of the Securities Act of 1933, as amended (the Securities Act), and Section 21E(b)(2)(B) of the Exchange Act the safe harbor provisions of the Private Securities Litigation Reform Act of 1995, do not apply to statements made in connection with any offering of securities pursuant to this prospectus or in periodic reports we file under the Exchange Act.

32

USE OF PROCEEDS

We may use the net proceeds from selling securities pursuant to this prospectus to reduce our then-outstanding obligations under our Credit Facility, to invest in new or existing portfolio companies, to form and capitalize a subsidiary or for other general corporate purposes. Any supplements to this prospectus relating to an offering may more fully identify the use of the proceeds from such offering.

As of September 30, 2011, we had \$74.1 million of unused borrowing capacity, subject to maintenance of the applicable total assets to debt ratio of 200%, and \$240.9 million in borrowings outstanding under our \$315.0 million Credit Facility. Borrowings under our Credit Facility bear interest at an annual rate equal to LIBOR plus 100 basis points per annum. At September 30, 2011, the interest rate at that time was 1.27%. The Credit Facility is a revolving facility with a stated maturity date of June 25, 2012 and is secured by substantially all of the assets in our investment portfolio, excluding assets of SBIC LP. Amounts repaid under our Credit Facility remain available for future borrowings. See Management s Discussion and Analysis of Financial Condition and Results of Operations for more information.

We may invest the proceeds from an offering of securities in new or existing portfolio companies, and such investments may take up to a year from the closing of such offering, in part because privately negotiated investments in illiquid securities or private middle-market companies require substantial due diligence and structuring. During this period, we may use the net proceeds from our offering to reduce then-outstanding obligations under our Credit Facility, which may dilute our net asset value per share, or to invest such proceeds in cash equivalents, U.S. government securities and other high-quality debt investments that mature in one year or less. We expect to earn yields on such investments, if any, that are lower than the interest income that we anticipate receiving in respect of investments in our assets. As a result, any distributions we make during this investment period may be lower than the distributions that we would expect to pay when such proceeds are fully invested in non-temporary investments. The management fee payable by us will not be reduced while our assets are invested in any such temporary investments. See Regulation Temporary Investments for more information.

33

SELECTED FINANCIAL DATA

We have derived the financial information below from our audited and unaudited financial data and, in the opinion of management, such information reflects all adjustments (consisting of normal recurring adjustments) that are necessary to present fairly the results of such periods. The Consolidated Statement of Operations data, Per share data and Consolidated Statement of Assets and Liabilities data for the fiscal years ended September 30, 2011, 2010, 2009, 2008 and for the period from January 11, 2007 (inception) through September 30, 2007 are derived from our Consolidated Financial Statements which have been audited by KPMG LLP, our independent registered public accounting firm. This selected financial data should be read in conjunction with our Consolidated Financial Statements and related notes thereto and Management s Discussion and Analysis of Financial Condition and Results of Operations .

	Year ended September 30, 2011	Year ended September 30, 2010	Year ended September 30, 2009	Year ended September 30, 2008	For the period from January 11, 2007 (inception) through September 30, 2007
(Dollar amounts in thousands, except per share data) Consolidated Statement of Operations data:					
Total investment income	\$ 91,738	\$ 60,140	\$ 45,119	\$ 39,811	\$ 13,107
Net expenses before base management fee waiver	39,093	28,065	22,400	21,676	6,444
Net expenses after base management fee waiver ⁽¹⁾	39,093	28,065	22,400	21,255	5,803
Net investment income	52,645	32,075	22,719	18,556	7,304
Net realized and unrealized (loss) gain	(42,382)	(15,539)	13,083	(59,259)	(24,004)
Net increase/(decrease) in net assets resulting from	(.2,002)	(10,00)	10,000	(0),20)	(21,001)
operations	10,263	16,535	35,802	(40,703)	(16,699)
Per share data:					
Net asset value (at period end)	10.13	10.69	11.85	10.00	12.83
Net investment income ⁽²⁾	1.25	1.09	1.08	0.88	0.35
Net realized and unrealized (loss) gain ⁽²⁾	(1.01)	(0.53)	0.62	(2.81)	(1.15)
Net increase/(decrease) in net assets resulting from					
operations ⁽²⁾	0.24	0.56	1.70	(1.93)	(0.80)
Distributions declared ^{(2),(6)}	(1.10)	(1.09)	(0.96)	(0.90)	(0.36)
Consolidated Statement of Assets and Liabilities data (a period end):	nt				
Total assets	928,738	711,494	512,381	419,811	555,008
Total investment portfolio	827,549	664,724	469,760	372,148	291,017
Borrowings outstanding	388,792(5)	233,641 ⁽⁵⁾	175,475 ⁽⁵⁾	202,000	10,000
Payable for investments purchased and unfunded					
investments	55,705	74,988	25,821		273,334
Total net asset value	462,657	386,575	300,580	210,728	270,393
Other data:					
Total return ⁽³⁾	(7.37)%	6 44.79%	30.39%	(38.58)%	(8.29)%
Number of portfolio companies (at period end) ⁽⁴⁾	48	43	42	37	38
Yield on debt portfolio (at period end) ⁽⁴⁾	13.3%	12.7%	11.4%	11.1%	
•					

⁽¹⁾ The base management fee waiver was in effect from inception through March 31, 2008.

⁽²⁾ Based on the weighted average shares outstanding for the respective periods.

⁽³⁾ Based on the change in market price per share during the periods and takes into account dividends and distributions, if any, reinvested in accordance with our dividend reinvestment plan. Total return is not annualized for a period less than one year.

⁽⁴⁾ Unaudited.

- (5) At fair value in the case of our Credit Facility.
- (6) Determined based on taxable income calculated in accordance with income tax regulations which may differ from amounts determined under U.S. generally accepted accounting principles.

34

Selected Quarterly Data (Unaudited)

(dollar amounts in thousands, except per share data)

		201	11	
	Q4	Q3	Q2	Q1
Total investment income	\$ 26,139	\$ 22,908	\$ 22,712	\$ 19,979
Net investment income	\$ 15,095	\$ 13,220	\$ 13,159	\$ 11,171
Net realized and unrealized gain	\$ (46,260)	\$ (10,901)	\$ 428	\$ 14,351
Net increase in net assets resulting from operations	\$ (31,165)	\$ 2,319	\$ 13,587	\$ 25,522
Earnings per common share	\$ (0.68)	\$ 0.29	\$ 0.32	\$ 0.31
Net asset value per share at the end of the quarter	\$ 10.13	\$ 11.08	\$ 11.30	\$ 11.14
Market value per share at the end of the quarter	\$ 8.92	\$ 11.21	\$ 11.92	\$ 12.25
		201	10	
	Q4	Q3	Q2	Q1
Total investment income	\$ 16,681	\$ 16,335	\$ 13,525	\$ 13,599
Net investment income	\$ 8,957	\$ 8,821	\$ 7,059	\$ 7,238
Net realized and unrealized (loss) gain	\$ (2,326)	\$ (4,561)	\$ (10,090)	\$ 1,438
Net increase (decrease) in net assets resulting from operations	\$ 6,630	\$ 4,260	\$ (3,031)	\$ 8,676
Earnings per common share	\$ 0.20	\$ 0.13	\$ (0.11)	\$ 0.34
Net asset value per share at the end of the quarter	\$ 10.69	\$ 10.94	\$ 11.07	\$ 11.86
Market value per share at the end of the quarter	\$ 10.61	\$ 9.55	\$ 10.37	\$ 8.92
		200	00	
	04	200		01
Total investment income	Q4 \$ 11.847	Q3	Q2	Q1 \$ 12.077
Total investment income Net investment income	\$ 11,847	Q3 \$ 10,770	Q2 \$ 10,425	\$ 12,077
Net investment income	\$ 11,847 \$ 6,018	Q3 \$ 10,770 \$ 5,666	Q2 \$ 10,425 \$ 5,267	\$ 12,077 \$ 5,768
Net investment income Net realized and unrealized gain (loss)	\$ 11,847 \$ 6,018 \$ 20,162	Q3 \$ 10,770 \$ 5,666 \$ (6,486)	Q2 \$ 10,425 \$ 5,267 \$ 36,932	\$ 12,077 \$ 5,768 \$ (37,525)
Net investment income Net realized and unrealized gain (loss) Net increase (decrease) in net assets resulting from operations	\$ 11,847 \$ 6,018 \$ 20,162 \$ 26,180	Q3 \$ 10,770 \$ 5,666 \$ (6,486) \$ (820)	Q2 \$ 10,425 \$ 5,267	\$ 12,077 \$ 5,768 \$ (37,525) \$ (31,757)
Net investment income Net realized and unrealized gain (loss) Net increase (decrease) in net assets resulting from operations Earnings per common share	\$ 11,847 \$ 6,018 \$ 20,162 \$ 26,180 \$ 1.23	Q3 \$ 10,770 \$ 5,666 \$ (6,486)	Q2 \$ 10,425 \$ 5,267 \$ 36,932 \$ 42,199	\$ 12,077 \$ 5,768 \$ (37,525)
Net investment income Net realized and unrealized gain (loss) Net increase (decrease) in net assets resulting from operations Earnings per common share Net asset value per share at the end of the quarter	\$ 11,847 \$ 6,018 \$ 20,162 \$ 26,180 \$ 1.23	Q3 \$ 10,770 \$ 5,666 \$ (6,486) \$ (820) \$ (0.04)	Q2 \$ 10,425 \$ 5,267 \$ 36,932 \$ 42,199 \$ 2.00	\$ 12,077 \$ 5,768 \$ (37,525) \$ (31,757) \$ (1.51)
Net investment income Net realized and unrealized gain (loss) Net increase (decrease) in net assets resulting from operations Earnings per common share	\$ 11,847 \$ 6,018 \$ 20,162 \$ 26,180 \$ 1.23 \$ 11.85	Q3 \$ 10,770 \$ 5,666 \$ (6,486) \$ (820) \$ (0.04) \$ 11.72	Q2 \$ 10,425 \$ 5,267 \$ 36,932 \$ 42,199 \$ 2.00 \$ 12.00	\$ 12,077 \$ 5,768 \$ (37,525) \$ (31,757) \$ (1.51) \$ 10.24
Net investment income Net realized and unrealized gain (loss) Net increase (decrease) in net assets resulting from operations Earnings per common share Net asset value per share at the end of the quarter	\$ 11,847 \$ 6,018 \$ 20,162 \$ 26,180 \$ 1.23 \$ 11.85	Q3 \$ 10,770 \$ 5,666 \$ (6,486) \$ (820) \$ (0.04) \$ 11.72	Q2 \$ 10,425 \$ 5,267 \$ 36,932 \$ 42,199 \$ 2.00 \$ 12.00 \$ 3.75	\$ 12,077 \$ 5,768 \$ (37,525) \$ (31,757) \$ (1.51) \$ 10.24
Net investment income Net realized and unrealized gain (loss) Net increase (decrease) in net assets resulting from operations Earnings per common share Net asset value per share at the end of the quarter	\$ 11,847 \$ 6,018 \$ 20,162 \$ 26,180 \$ 1.23 \$ 11.85	Q3 \$ 10,770 \$ 5,666 \$ (6,486) \$ (820) \$ (0.04) \$ 11.72 \$ 7.10	Q2 \$ 10,425 \$ 5,267 \$ 36,932 \$ 42,199 \$ 2.00 \$ 12.00 \$ 3.75	\$ 12,077 \$ 5,768 \$ (37,525) \$ (31,757) \$ (1.51) \$ 10.24
Net investment income Net realized and unrealized gain (loss) Net increase (decrease) in net assets resulting from operations Earnings per common share Net asset value per share at the end of the quarter	\$ 11,847 \$ 6,018 \$ 20,162 \$ 26,180 \$ 1.23 \$ 11.85 \$ 8.11	Q3 \$ 10,770 \$ 5,666 \$ (6,486) \$ (820) \$ (0.04) \$ 11.72 \$ 7.10	Q2 \$ 10,425 \$ 5,267 \$ 36,932 \$ 42,199 \$ 2.00 \$ 12.00 \$ 3.75	\$ 12,077 \$ 5,768 \$ (37,525) \$ (31,757) \$ (1.51) \$ 10.24 \$ 3.61
Net investment income Net realized and unrealized gain (loss) Net increase (decrease) in net assets resulting from operations Earnings per common share Net asset value per share at the end of the quarter Market value per share at the end of the quarter	\$ 11,847 \$ 6,018 \$ 20,162 \$ 26,180 \$ 1.23 \$ 11.85 \$ 8.11	Q3 \$ 10,770 \$ 5,666 \$ (6,486) \$ (820) \$ (0.04) \$ 11.72 \$ 7.10	Q2 \$ 10,425 \$ 5,267 \$ 36,932 \$ 42,199 \$ 2.00 \$ 12.00 \$ 3.75	\$ 12,077 \$ 5,768 \$ (37,525) \$ (31,757) \$ (1.51) \$ 10.24 \$ 3.61 Q1 \$ 9,004 \$ 4,732
Net investment income Net realized and unrealized gain (loss) Net increase (decrease) in net assets resulting from operations Earnings per common share Net asset value per share at the end of the quarter Market value per share at the end of the quarter Total investment income Net investment income Net realized and unrealized gain (loss)	\$ 11,847 \$ 6,018 \$ 20,162 \$ 26,180 \$ 1.23 \$ 11.85 \$ 8.11	Q3 \$ 10,770 \$ 5,666 \$ (6,486) \$ (820) \$ (0.04) \$ 11.72 \$ 7.10 Q3 \$ 9,662 \$ 3,941 \$ 11,263	Q2 \$ 10,425 \$ 5,267 \$ 36,932 \$ 42,199 \$ 2.00 \$ 12.00 \$ 3.75	\$ 12,077 \$ 5,768 \$ (37,525) \$ (31,757) \$ (1.51) \$ 10.24 \$ 3.61 Q1 \$ 9,004 \$ 4,732 \$ (16,269)
Net investment income Net realized and unrealized gain (loss) Net increase (decrease) in net assets resulting from operations Earnings per common share Net asset value per share at the end of the quarter Market value per share at the end of the quarter Total investment income Net investment income Net realized and unrealized gain (loss) Net increase (decrease) in net assets resulting from operations	\$ 11,847 \$ 6,018 \$ 20,162 \$ 26,180 \$ 1.23 \$ 11.85 \$ 8.11 Q4 \$ 11,431 \$ 5,434	Q3 \$ 10,770 \$ 5,666 \$ (6,486) \$ (820) \$ (0.04) \$ 11.72 \$ 7.10 Q3 \$ 9,662 \$ 3,941 \$ 11,263 \$ 15,204	Q2 \$ 10,425 \$ 5,267 \$ 36,932 \$ 42,199 \$ 2.00 \$ 12.00 \$ 3.75 08 Q2 \$ 9,714 \$ 4,449	\$ 12,077 \$ 5,768 \$ (37,525) \$ (31,757) \$ (1.51) \$ 10.24 \$ 3.61 Q1 \$ 9,004 \$ 4,732
Net investment income Net realized and unrealized gain (loss) Net increase (decrease) in net assets resulting from operations Earnings per common share Net asset value per share at the end of the quarter Market value per share at the end of the quarter Total investment income Net investment income Net realized and unrealized gain (loss) Net increase (decrease) in net assets resulting from operations Earnings per common share	\$ 11,847 \$ 6,018 \$ 20,162 \$ 26,180 \$ 1.23 \$ 11.85 \$ 8.11 Q4 \$ 11,431 \$ 5,434 \$ (16,475) \$ (11,041) \$ (0.53)	Q3 \$ 10,770 \$ 5,666 \$ (6,486) \$ (820) \$ (0.04) \$ 11.72 \$ 7.10 Q3 \$ 9,662 \$ 3,941 \$ 11,263 \$ 15,204 \$ 0.72	Q2 \$ 10,425 \$ 5,267 \$ 36,932 \$ 42,199 \$ 2.00 \$ 12.00 \$ 3.75 08 Q2 \$ 9,714 \$ 4,449 \$ (37,778) \$ (33,329) \$ (1.58)	\$ 12,077 \$ 5,768 \$ (37,525) \$ (31,757) \$ (1.51) \$ 10.24 \$ 3.61 Q1 \$ 9,004 \$ 4,732 \$ (16,269) \$ (11,537) \$ (0.54)
Net investment income Net realized and unrealized gain (loss) Net increase (decrease) in net assets resulting from operations Earnings per common share Net asset value per share at the end of the quarter Market value per share at the end of the quarter Total investment income Net investment income Net realized and unrealized gain (loss) Net increase (decrease) in net assets resulting from operations Earnings per common share Net asset value per share at the end of the quarter	\$ 11,847 \$ 6,018 \$ 20,162 \$ 26,180 \$ 1.23 \$ 11.85 \$ 8.11 Q4 \$ 11,431 \$ 5,434 \$ (16,475) \$ (11,041) \$ (0.53) \$ 10.00	Q3 \$ 10,770 \$ 5,666 \$ (6,486) \$ (820) \$ (0.04) \$ 11.72 \$ 7.10 Q3 \$ 9,662 \$ 3,941 \$ 11,263 \$ 15,204 \$ 0.72 \$ 10.77	Q2 \$ 10,425 \$ 5,267 \$ 36,932 \$ 42,199 \$ 2.00 \$ 12.00 \$ 3.75 08 Q2 \$ 9,714 \$ 4,449 \$ (37,778) \$ (33,329) \$ (1.58) \$ 10.26	\$ 12,077 \$ 5,768 \$ (37,525) \$ (31,757) \$ (1.51) \$ 10.24 \$ 3.61 Q1 \$ 9,004 \$ 4,732 \$ (16,269) \$ (11,537) \$ (0.54) \$ 12.07
Net investment income Net realized and unrealized gain (loss) Net increase (decrease) in net assets resulting from operations Earnings per common share Net asset value per share at the end of the quarter Market value per share at the end of the quarter Total investment income Net investment income Net realized and unrealized gain (loss) Net increase (decrease) in net assets resulting from operations Earnings per common share	\$ 11,847 \$ 6,018 \$ 20,162 \$ 26,180 \$ 1.23 \$ 11.85 \$ 8.11 Q4 \$ 11,431 \$ 5,434 \$ (16,475) \$ (11,041) \$ (0.53)	Q3 \$ 10,770 \$ 5,666 \$ (6,486) \$ (820) \$ (0.04) \$ 11.72 \$ 7.10 Q3 \$ 9,662 \$ 3,941 \$ 11,263 \$ 15,204 \$ 0.72	Q2 \$ 10,425 \$ 5,267 \$ 36,932 \$ 42,199 \$ 2.00 \$ 12.00 \$ 3.75 08 Q2 \$ 9,714 \$ 4,449 \$ (37,778) \$ (33,329) \$ (1.58)	\$ 12,077 \$ 5,768 \$ (37,525) \$ (31,757) \$ (1.51) \$ 10.24 \$ 3.61 Q1 \$ 9,004 \$ 4,732 \$ (16,269) \$ (11,537) \$ (0.54)

	2007				
	Q4	Q3	Q2*		
Total investment income	\$ 6,909	\$ 5,425	\$ 773		
Net investment income (loss)	\$ 4,348	\$ 3,208	\$ (251)		
Net realized and unrealized gain (loss)	\$ (18,870)	\$ (5,152)	\$ 18		
Net (decrease) in net assets resulting from operations	\$ (14,522)	\$ (1,944)	\$ (234)		
Earnings per common share	\$ (0.70)	\$ (0.09)	\$ (0.01)		
Net asset value per share at the end of the quarter	\$ 12.83	\$ 13.74	\$ 12.08		
Market value per share at the end of the quarter	\$ 13.40	\$ 14.04	(1)		

- * From January 11, 2007 (inception of operations) through March 31, 2007.
- (1) Our common shares began trading on April 19, 2007.

35

MANAGEMENT S DISCUSSION AND ANALYSIS OF FINANCIAL CONDITION

AND RESULTS OF OPERATIONS

The information contained in this section should be read in conjunction with the selected financial data and our consolidated financial statements and notes thereto appearing elsewhere in this prospectus.

Overview

PennantPark Investment Corporation is a BDC whose objectives are to generate both current income and capital appreciation through debt and equity investments primarily in U.S. middle-market companies in the form of senior secured loans, mezzanine debt and equity investments.

We believe the middle-market offers attractive risk-reward to investors due to the limited amount of capital available for such companies. We seeks to create a diversified portfolio that includes senior secured loans, mezzanine debt and equity investments by investing approximately \$10 to \$50 million of capital, on average, in the securities of middle-market companies. We use the term middle-market to refer to companies with annual revenues between \$50 million and \$1 billion. We may also invest in public middle-market U.S. companies that are thinly traded or have a small-market capitalization. We expect this investment size to vary proportionately with the size of our capital base. The companies in which we invest are typically highly leveraged, and, in most cases, are not rated by national rating agencies. If such companies were rated, we believe that they would typically receive a rating below investment grade (between BB and CCC under the Standard & Poor s system) from the national rating agencies. In addition, we expect our debt investments to generally range in maturity from three to ten years.

Our investment activity depends on many factors, including the amount of debt and equity capital available to middle-market companies, the level of merger and acquisition activity for such companies, the general economic environment and the competitive environment for the types of investments we make. Turmoil in the credit markets over the last five years has adversely affected each of these factors and has resulted in a broad-based reduction in the demand for, and valuation of, middle-market debt instruments. These conditions have presented us with and may continue to offer attractive investment opportunities, as we believe that there are many middle-market companies that need senior secured and mezzanine debt financing. We have used, and expect to continue to use, our Credit Facility, the SBA debentures, proceeds from the rotation of our portfolio and proceeds from public and private offerings of securities to finance our investment objectives. In the future, we may also securitize a portion of our investments to raise investment capital.

Organization and Structure of PennantPark Investment Corporation

PennantPark Investment Corporation was organized under the Maryland General Corporation Law in January 2007. We are a closed-end, externally managed, non-diversified investment company that has elected to be treated as a BDC under the 1940 Act. As such, we are required to comply with certain regulatory requirements. For instance, we generally have to invest at least 70% of our total assets in qualifying assets , including securities of U.S. private companies or thinly traded public companies, public companies with a market capitalization of less than \$250 million, cash, cash equivalents, U.S. government securities and high quality debt investments that mature in one year or less. In addition, for tax purposes we intend to continue to be treated as a RIC and qualify annually under the Code.

Our wholly-owned subsidiary, PennantPark SBIC LP, was organized as a Delaware limited partnership on May 7, 2010 and received a license from the SBA to operate as an SBIC under Section 301(c) of the 1958 Act in July 2010. SBIC LP s objective is substantially similar to PennantPark Investment, generally co-investing in SBA eligible businesses that meet the investment criteria of PennantPark Investment.

Our investment activities are managed by PennantPark Investment Advisers. Under our Investment Management Agreement, we have agreed to pay our Investment Adviser an annual base management fee based

on our average adjusted gross total assets as well as an incentive fee based on our investment performance. PennantPark Investment, through the Investment Adviser, provides similar services to SBIC LP under its investment management agreement. The SBIC LP investment management agreement does not affect the management and incentive fees on a consolidated basis. We have also entered into an Administration Agreement with PennantPark Investment Administration. Under our Administration Agreement, we have agreed to reimburse the Administrator for our allocable portion of overhead and other expenses incurred by the Administrator in performing its obligations under our Administration Agreement, including rent and our allocable portion of the costs of compensation and related expenses of our chief compliance officer, chief financial officer and their respective staffs. We, through the Administrator, provide similar services to SBIC LP under its administration agreement with us. Our board of directors, a majority of whom are independent of us and PennantPark Investment Advisers, supervises our activities.

Revenues

We generate revenue in the form of interest income on the debt securities we hold and capital gains and distributions, if any, on investment securities that we may acquire in portfolio companies. Our debt investments, whether in the form of senior secured loans or mezzanine debt, typically have a term of three to ten years and bear interest at a fixed or floating rate. Interest on debt securities is generally payable quarterly or semiannually. In some cases, some of our investments provide for deferred interest payments or PIK. The principal amount of the debt securities and any accrued but unpaid interest generally becomes due at the maturity date. In addition, we may generate revenue in the form of commitment, origination, structuring or diligence fees, fees for providing managerial assistance and possibly consulting fees. Loan origination fees, original issue discount and market discount or premium are capitalized, and we accrete or amortize such amounts as income. We record prepayment premiums on loans and debt securities as income. Dividend income, if any, is recognized on an accrual basis on the ex-dividend date to the extent that we expect to collect such amounts.

Expenses

Our primary operating expenses include the payment of management fees to our Investment Adviser, our allocable portion of overhead under our Administration Agreement and other operating costs as detailed below. Our management fee compensates our Investment Adviser for its work in identifying, evaluating, negotiating, consummating and monitoring our investments. Additionally, we pay interest expense on the outstanding debt we accrue under our Credit Facility and SBA debentures. We bear all other direct or indirect costs and expenses of our operations and transactions, including:

the cost of calculating our net asset value, including the cost of any third-party valuation services;

the cost of effecting sales and repurchases of shares of our common stock and other securities;

fees payable to third parties relating to, or associated with, making investments, including fees and expenses associated with performing due diligence and reviews of prospective investments or complementary businesses;

expenses incurred by the Investment Adviser in performing due diligence and reviews of investments;

transfer agent and custodial fees;

fees and expenses associated with marketing efforts;

federal and state registration fees and any stock exchange listing fees;

federal, state and local taxes;
independent directors fees and expenses;
brokerage commissions;
fidelity bond, directors and officers/errors and omissions liability insurance and other insurance premiums;

37

direct costs such as printing, mailing, long distance telephone and staff;

fees and expenses associated with independent audits and outside legal costs;

costs associated with our reporting and compliance obligations under the 1940 Act, the 1958 Act and applicable federal and state securities laws; and

all other expenses incurred by either the Administrator or us in connection with administering our business, including payments under our Administration Agreement that will be based upon our allocable portion of overhead, and other expenses incurred by the Administrator in performing its obligations under our Administration Agreement, including rent and our allocable portion of the costs of compensation and related expenses of our chief compliance officer, chief financial officer and their respective staffs.

During periods of asset growth, we expect our general and administrative expenses to be relatively stable or decline as a percentage of total

During periods of asset growth, we expect our general and administrative expenses to be relatively stable or decline as a percentage of total assets and increase during periods of asset declines. Incentive fees, interest expense and costs relating to future offerings of securities would be additive.

The SEC requires that estimated Total Annual Expenses be calculated as a percentage of net assets in the chart on page 5 of this prospectus rather than as a percentage of total assets. Total assets include assets that have been funded with borrowed money (leverage). For reference, the chart below illustrates our estimated Total Annual Expenses as a percentage of total assets:

Estimated Annual Expenses (as a Percentage of Average Total Assets)

Base management fees	$2.00\%^{(1)}$
Incentive fees payable under the Investment Management Agreement	$1.92\%^{(2)}$
Interest payments on borrowed funds	$0.90\%^{(3)}$
Other expenses	$0.76\%^{(4)}$
Total annual expenses	5.58%(5)

- (1) The contractual management fee is calculated at an annual rate of 2.00% of our average adjusted gross assets. See Certain Relationships and Transactions Investment Management Agreement for more information.
- (2) The portion of incentive fees paid with respect to net investment income is based on actual amounts incurred during the fiscal year ended September 30, 2011. Such incentive fees are based on performance, vary from year to year and are not paid unless our performance exceeds specified thresholds. Incentive fees in respect of net investment income do not include incentive fees in respect of net capital gains. The portion of our incentive fee paid in respect of net capital gains is determined and payable in arrears as of the end of each calendar year (or upon termination of the Investment Management Agreement, as of the termination date) and equals 20.0% of our realized capital gains, if any, on a cumulative basis from inception through the end of each calendar year, computed net of all realized capital losses and unrealized capital depreciation on a cumulative basis, less the aggregate amount of any previously paid capital gain incentive fees. As of September 30, 2011, our unrealized capital gains did not exceed our cumulative realized and unrealized capital losses. As we cannot predict our future net investment income or capital gains, the incentive fee paid in future years, if any, may be substantially different than the fee earned during the fiscal year ended September 30, 2011. For more detailed information about the incentive fee, please see Certain Relationships and Transactions Investment Management Agreement in this prospectus.
- (3) As of September 30, 2011, we had \$74.1 million of unused borrowing capacity, subject to maintenance of the applicable total assets to debt ratio of 200%, and \$240.9 million in borrowings outstanding under our \$315.0 million Credit Facility. As of September 30, 2011, SBIC LP had SBA debentures in the amount of \$150.0 million outstanding with a weighted average interest rate of 3.70%, exclusive of the 3.43% of

38

81

upfront fees (4.04% inclusive of the the 3.43% of upfront fees). We may use proceeds of an offering of securities under this registration statement to repay outstanding obligations under our Credit Facility. After completing any such offering, we may continue to borrow under our Credit Facility to finance our investment objectives under the terms of our Credit Facility. We have estimated the annual interest expense on borrowed funds and caution you that our actual interest expense will depend on prevailing interest rates and our rate of borrowing, which may be substantially higher than the estimate provided in this table. See Risk Factors Risks Relating To Our Business and Structure We currently use borrowed funds to make investments and are exposed to the typical risks associated with leverage for more information.

- (4) Other expenses includes our general and administrative expenses, professional fees, directors fees, insurance costs, expenses of our dividend reinvestment plan and the expenses of the Investment Adviser reimbursable under our Investment Management Agreement and of the Administrator reimbursable under our Administration Agreement. Such expenses are based on actual other expenses for the fiscal year ended September 30, 2011. See the Consolidated Statement of Operations in our Consolidated Financial Statements.
- (5) The table above is intended to assist you in understanding the various costs and expenses that an investor in shares of our common stock will bear as a percentage of our average gross assets as of September 30, 2011. However, we caution you that these percentages are estimates and may vary with changes in the market value of our investments, the amount of equity capital raised and used to invest in portfolio companies and changes in the level of expenses as a percentage of our gross assets. We may borrow money to leverage our net assets and increase our total assets and such leverage will affect both the total annual expenses and gross assets used in deriving the ratios in the above table. Thus, any differences in the estimated expenses and the corresponding level of average asset balances will affect the estimated percentages and those differences could be material.

Portfolio and Investment Activity

For the fiscal year ended September 30, 2011, we purchased \$479.7 million of investments issued by 17 new and 11 existing portfolio companies with an overall weighted average yield of 13.7% on debt investments. This compares to purchasing \$309.5 million of investments issued by 17 new and 12 existing portfolio companies with an overall weighted average yield of 14.9% on debt investments and purchasing \$112.7 million of investments issued by 11 new and 8 existing portfolio companies with an overall weighted average yield of 14.5% on debt investments for the fiscal years ended September 30, 2010 and 2009, respectively.

For the fiscal year ended September 30, 2011 sales and repayments generated proceeds of \$304.0 million. This compares to sales and repayments that generated proceeds for the fiscal years ended September 30, 2010 and 2009 of \$145.2 and \$28.0 million, respectively.

As of September 30, 2011, our portfolio totaled \$827.5 million and consisted of \$296.5 million of senior secured loans, \$165.3 million of second lien secured debt, \$309.3 million of subordinated debt and \$56.4 million of preferred and common equity investments. Our portfolio consisted of 61% fixed-rate, 31% variable-rate with a LIBOR or prime floor and 8% variable-rate investments. Our overall portfolio consisted of 48 companies with an average investment size of \$17.2 million, a weighted average yield on debt investments of 13.3%, and was invested 36% in senior secured loans, 20% in second lien secured debt, 37% in subordinated debt and 7% in preferred and common equity investments.

As of September 30, 2010, our portfolio totaled \$664.7 million and consisted of \$234.6 million of senior secured loans, \$156.7 million of second lien secured debt, \$223.9 million of subordinated debt and \$49.5 million of preferred and common equity investments. Our portfolio consisted of 49% fixed-rate, 26% variable-rate with a LIBOR or prime floor and 25% variable-rate investments. Our overall portfolio consisted of 43 companies with an average investment size of \$15.5 million, a weighted average yield on debt investments of 12.7%, and was invested 35% in senior secured loans, 24% in second lien secured debt, 34% in subordinated debt and 7% in preferred and common equity investments.

39

Critical Accounting Policies

The discussion of our financial condition and results of operation is based upon our Consolidated Financial Statements, which have been prepared in accordance with U.S. Generally Accepted Accounting Principles, or GAAP. The preparation of these Consolidated Financial Statements requires management to make estimates and assumptions that affect the reported amounts of assets, liabilities, revenues and expenses during the reporting period. Changes in the economic environment, financial markets and any other parameters used in determining such estimates could cause actual results to differ. In addition to the discussion below, we describe our critical accounting policies in the notes to our Consolidated Financial Statements.

Valuation of Portfolio Investments

Our investments generally consist of illiquid securities including debt and equity investments. Our board of directors generally uses market quotations to assess the value of our investments for which market quotations are readily available. We obtain these market values from independent pricing services or at the bid prices obtained from at least two broker/dealers if available, otherwise by a principal market maker or a primary market dealer. If our board of directors has a bona fide reason to believe any such market quote does not reflect the fair value of an investment, it may independently value such investments by using the valuation procedure that it uses with respect to assets for which market quotations are not readily available. Investments, of sufficient credit quality, purchased within 60 days of maturity are valued at cost plus accreted discount, or minus amortized premium, which approximates value.

We expect that there may not be readily available market values for many of our investments which are or will be in our portfolio. We value such investments at fair value as determined in good faith by or under the direction of our board of directors using a documented valuation policy, described in this prospectus, and a consistently applied valuation process. With respect to investments for which there is no readily available market value, the factors that the board of directors may take into account in pricing our investments at fair value include, as relevant, the nature and realizable value of any collateral, the portfolio company s ability to make payments and its earnings and discounted cash flow, the markets in which the portfolio company does business, comparison to publicly traded securities and other relevant factors. When an external event such as a purchase transaction, public offering or subsequent equity sale occurs, we consider the pricing indicated by the external event to corroborate or revise our valuation. Due to the inherent uncertainty of determining the fair value of investments that do not have a readily available market value, the price used in an actual transaction may differ from our valuation and the differences could be material.

With respect to investments for which market quotations are not readily available, or for which market quotations are deemed not reflective of the fair value, our board of directors undertakes a multi-step valuation process each quarter, as described below:

- (1) Our quarterly valuation process begins with each portfolio company or investment being initially valued by the senior investment professionals of the Investment Adviser responsible for the portfolio investment;
- (2) Preliminary valuation conclusions are then documented and discussed with the management of our Investment Adviser;
- (3) Our board of directors also engages independent valuation firms to conduct independent appraisals of our investments for which market quotations are not readily available or are readily available but deemed not reflective of the fair value of the investment. The independent valuation firm reviews management s preliminary valuations in light of its own independent assessment and also in light of any market quotations obtained from an independent pricing service, broker, dealer or market maker;
- (4) The audit committee of our board of directors reviews the preliminary valuations of the Investment Adviser and that of the independent valuation firms and responds and supplements the valuation recommendations of the independent valuation firms to reflect any comments; and

40

Table of Contents

(5) Our board of directors discusses these valuations and determines the fair value of each investment in our portfolio in good faith based on the input of our Investment Adviser, the respective independent valuation firms and the audit committee.

Fair Value, as defined under ASC 820, is the price that we would receive upon selling an investment or pay to transfer a liability in an orderly transaction to a market participant in the principal or most advantageous market for the investment or liability. ASC 820 emphasizes that valuation techniques maximize the use of observable market inputs and minimize the use of unobservable inputs. Inputs refer broadly to the assumptions that market participants would use in pricing an asset or liability, including assumptions about risk. Inputs may be observable or unobservable. Observable inputs are inputs that reflect the assumptions market participants would use in pricing an asset or liability based on market data obtained from sources independent of us. Unobservable inputs are inputs that reflect the assumptions market participants would use in pricing an asset or liability based on the best information available to us at the reporting period date.

ASC 820 classifies the inputs used to measure these fair values into the following hierarchies:

Level 1: Inputs that are quoted prices (unadjusted) in active markets for identical assets or liabilities, accessible by us at the measurement date.

Level 2: Inputs that are quoted prices for similar assets or liabilities in active markets, or that are quoted prices for identical or similar assets or liabilities in markets that are not active and inputs that are observable for the asset or liability, either directly or indirectly, for substantially the full term, if applicable, of the financial instrument.

Level 3: Inputs that are unobservable for an asset or liability because they are based on our own assumptions about how market participants would price the asset or liability.

A financial instrument s categorization within the valuation hierarchy is based upon the lowest level of input that is significant to the fair value measurement. Generally, most of our investments and Credit Facility are classified as Level 3. Due to the inherent uncertainty of determining the fair value of investments that do not have a readily available market value, the price used in an actual transaction may differ from our valuation and those differences may be material.

The inputs into the determination of fair value may require significant management judgment or estimation. Even if observable market data are available, such data may be the result of consensus pricing information or broker quotes which may include a disclaimer that the broker would not be held to such a price in an actual transaction. The non-binding nature of consensus pricing and/or quotes from brokers/dealers accompanied by disclaimer would result in classification as Level 3 information, assuming no additional corroborating evidence was available. Corroborating evidence that would result in classifying these non-binding broker/dealer bids as a Level 2 asset includes observable market-based transactions for the same or similar assets or other relevant observable market based inputs that may be used in pricing an asset.

Our investments are generally structured as debt and equity investments in the form of senior secured loans, mezzanine debt and equity co-investments. The transaction price, excluding transaction costs, is typically the best estimate of fair value at inception. When evidence supports a subsequent change to the carrying value from the original transaction price, adjustments are made to reflect the expected exit value for an investment. Ongoing reviews by the Investment Adviser and independent valuation firms are based on an assessment of each underlying investment, incorporating valuations that consider the evaluation of financing and sale transactions with third parties, expected cash flows and market-based information including comparable transactions, performance multiples and yields, among other factors. These non-public investments using unobservable inputs are included in Level 3 of the fair value hierarchy.

41

Table of Contents

A review of fair value hierarchy classifications is conducted on a quarterly basis. Changes in our ability to observe valuation inputs may result in a reclassification for certain financial assets or liabilities. Reclassifications impacting Level 3 of the fair value hierarchy are reported as transfers in or out of the Level 3 category as of the end of the quarter in which the reclassifications occur.

In addition to using the above inputs in cash equivalents, investments and our Credit Facility valuations, we employ the valuation policy approved by its board of directors that is consistent with ASC 820. Consistent with our valuation policy, we evaluate the source of inputs, including any markets in which its investments are trading, in determining fair value.

The carrying value of our selected financial liabilities approximates fair value. We adopted ASC 825-10, which provides companies with an option to report selected financial assets and liabilities at fair value, and made an irrevocable election to apply ASC 825-10 to our Credit Facility. We elected to use the fair value option for our Credit Facility to align the measurement attributes of both our assets and liabilities while mitigating volatility in earnings from using different measurement attributes. ASC 825-10 establishes presentation and disclosure requirements designed to facilitate comparisons between companies that choose different measurement attributes for similar types of assets and liabilities and to more easily understand the effect of a company s choice to use fair value on its earnings. ASC 825-10 also requires entities to display the fair value of the selected assets and liabilities on the face of the Consolidated Statement of Assets and Liabilities and changes in fair value of our Credit Facility are recorded in Consolidated Statement of Operations. We elected not to apply ASC 825-10 to any other financial assets or liabilities including the SBA debentures. For the years ended September 30, 2011 and 2010, our Credit Facility had a new change in unrealized appreciation of \$11.9 million and \$35.7 million, respectively. As of September 30, 2011 and 2010, net unrealized depreciation on our Credit Facility totaled \$2.1 million and \$14.0 million, respectively. We use nationally recognized independent valuation services to measure the fair value of our Credit Facility in a manner consistent with the valuation process that the board of directors uses to value investments.

Revenue Recognition

We record interest income on an accrual basis to the extent that we expect to collect such amounts. For loans and debt investments with contractual PIK interest which represents contractual interest accrued and added to the loan balance that generally becomes due at maturity, we will generally not accrue PIK interest if the portfolio company valuation indicates that such PIK interest is not collectible. We do not accrue as a receivable interest on loans and debt investments if we determine that it is probable that we will not be able to collect such interest. Loan origination fees, original issue discount, market discount or premium and deferred financing costs on our debt are capitalized, and we then amortize such amounts as interest income or expense as applicable. We record prepayment premiums on loans and debt investments as income. Dividend income, if any, is recognized on an accrual basis on the ex-dividend date to the extent that we expect to collect such amounts.

Net Realized Gains or Losses and Net Change in Unrealized Appreciation or Depreciation

We measure realized gains or losses by the difference between the net proceeds from the repayment or sale and the amortized cost basis of the investment, using the specific identification method, without regard to unrealized appreciation or depreciation previously recognized, but considering unamortized upfront fees and prepayment penalties. Net change in unrealized appreciation or depreciation reflects the change in portfolio investment values during the reporting period, including any reversal of previously recorded unrealized appreciation or depreciation, when gains or losses are realized.

Payment-in-Kind Interest or PIK

We have investments in our portfolio which contain a PIK interest provision. PIK interest is added to the principal balance of the investment and is recorded as income. For us to maintain our status as a RIC, substantially all of this income must be paid out to stockholders in the form of dividends, even though we have not collected any cash with respect to PIK securities.

42

Federal Income Taxes

We operate so as to qualify to maintain our election to be taxed as a RIC under Subchapter M of the Code and intend to continue to do so. To maintain RIC tax benefits, we must, among other requirements, meet certain source-of-income and quarterly asset diversification requirements (as described below). We also must annually distribute dividends of at least 90% the sum of our ordinary income and realized net short-term capital gains, if any, our of the assets legally available for distribution. Although not required for us to maintain our RIC tax status, in order to preclude the imposition of a 4% nondeductible federal excise tax imposed on RICs, we may distribute during each calendar year an amount at least equal to the sum of (1) 98% of our ordinary income for the calendar year, (2) 98.2% of our realized net capital gains for the one-year period ending on October 31 of the calendar year and (3) any ordinary income and net capital gains for preceding years that were not distributed during such years. In addition, although we may distribute realized net capital gains (i.e., net long-term capital gains in excess of short-term capital losses), if any, at least annually, out of the assets legally available for such distributions, we have retained and may continue to retain such net capital gains or ordinary income to provide us with additional liquidity.

Because federal income tax regulations differ from GAAP, distributions in accordance with tax regulations may differ from net investment income and realized gains recognized for financial reporting purposes. Differences may be permanent or temporary. Permanent differences are reclassified among capital accounts in the Consolidated Financial Statements to reflect their tax character. Temporary differences arise when certain items of income, expense, gain or loss are recognized at some time in the future. Differences in classification may also result from the treatment of short-term gains as ordinary income for tax purposes.

RESULTS OF OPERATIONS

Set forth below are the results of operations for the fiscal years ended September 30, 2011, 2010 and 2009.

Investment Income

Investment income for the fiscal year ended September 30, 2011 was \$91.7 million and was primarily attributable to \$37.1 million from senior secured loan investments, \$15.2 million from second lien secured debt investments, and \$38.8 million from subordinated debt investments. The increase in investment income over the prior year was due to growth of our portfolio which was also driven by investment of the proceeds from our equity offering and rotation out of lower yielding assets.

Investment income for the fiscal year ended September 30, 2010 was \$60.1 million and was attributable to \$19.5 million from senior secured loan investments, \$14.1 million from second lien secured debt investments, and \$26.5 million from subordinated debt investments. The increase in investment income over the prior year was due to growth in our overall portfolio which was also driven by investment of the proceeds from our equity offering and rotation out of lower yielding assets.

Investment income for the fiscal year ended September 30, 2009 was \$45.1 million and was attributable to \$6.0 million from senior secured loan investments, \$12.2 million from second lien secured debt investments, and \$24.1 million from subordinated debt investments. For the same period remaining investment income was primarily attributed to interest income from net accretion of discount and amortization of premium. The increase in investment income over the prior year was due to growth in our overall portfolio.

Expenses

Expenses for the fiscal year ended September 30, 2011 totaled \$39.1 million. Base management fee for the same period totaled \$14.9 million, performance-based incentive fee totaled \$13.2 million, Credit Facility and SBA debentures related expenses totaled \$5.3 million, general and administrative expenses totaled \$5.5 million, and an excise tax of \$0.2 million was incurred. The increase in expenses over the prior year was primarily due to the growth of our portfolio as well as increased borrowing costs.

Table of Contents

Expenses for the fiscal year ended September 30, 2010 totaled \$28.0 million. Base management fee for the same period totaled \$11.6 million, performance-based incentive fee totaled \$8.0 million, Credit Facility and SBA debentures related expenses totaled \$3.7 million, general and administrative expenses totaled \$4.6 million, and an excise tax of \$0.1 million was incurred. The increase in expenses over the prior year was primarily due to the growth of our portfolio.

Net expenses for the fiscal year ended September 30, 2009 totaled \$22.4 million. Base management fee for the same period totaled \$7.7 million, performance-based incentive fee totaled \$5.7 million, Credit Facility and SBA debentures related expenses totaled \$4.6 million, general and administrative expenses totaled \$4.4 million. The increase in expenses over the prior year was due to the growth of our portfolio and offset by the reduced borrowing costs under our Credit Facility.

Net Investment Income

Net investment income totaled \$52.6 million or \$1.25 per share, \$32.1 million or \$1.09 per share and \$22.7 million or \$1.08 per share for the fiscal years ended September 30, 2011, 2010 and 2009, respectively. The increase in per share net investment income from 2010 to 2011 was the result of the growth of our portfolio.

Net Realized Gains or Losses

Sales and repayments of long-term investments for the fiscal years ended September 30, 2011, 2010 and 2009 totaled \$304.0 million, \$145.2 million and \$28.0 million, respectively, and net realized gains (losses) totaled \$16.3 million, \$(15.4) million and \$(39.2) million, respectively. Net realized gains increased over the prior year due to sales and repayments of our investments.

Net Change in Unrealized Appreciation (Depreciation) on Investments and Credit Facility

Net change in unrealized (depreciation) appreciation on investments totaled \$(46.8) million, \$35.5 million and \$44.5 million for the fiscal years ended September 30, 2011, 2010 and 2009, respectively. Net change in unrealized (appreciation) deprecation on our Credit Facility totaled \$(11.9) million, \$(35.7) million and \$7.8 million for the same periods, respectively. Net change in unrealized depreciation on investments increased over the prior year due to the overall deterioration in the leveraged finance markets. Net change in unrealized (appreciation) on our Credit Facility over the prior year is the result of its approaching maturity.

Net Increase in Net Assets Resulting From Operations

Net increase in net assets resulting from operations totaled \$10.3 million or \$0.24 per share, \$16.5 million or \$0.56 per share, and \$35.8 million or \$1.70 per share for the fiscal years ended September 30, 2011, 2010, and 2009, respectively. The net increase in net assets from operations was lower than the prior year due to the continued growth in net investment income as a result of growing our portfolio and realized gains offset by the appreciation in the value of our credit facility as it approaches maturity and depreciation on our investments.

Liquidity and Capital Resources

Our liquidity and capital resources are derived from our Credit Facility, SBA debentures and cash flows from operations, including investment sales and repayments, and income earned. Our primary use of funds from operations includes investments in portfolio companies and payments of fees and other operating expenses we incur. We have used, and expect to continue to use, our Credit Facility, the SBA debentures, proceeds from the rotation of our portfolio and from public and private offerings of securities to finance our investment objectives.

We may raise additional equity or debt capital through both registered offerings off a shelf registration and private offerings of securities, by securitizing a portion of our investments or borrowing from the SBA through

44

Table of Contents

our SBIC LP, among other sources. Any future additional debt capital we incur, to the extent it is available under current credit market conditions, may be issued at a higher cost and on less favorable terms and conditions than our current Credit Facility. We continuously monitor conditions in the credit markets and seek opportunities to enhance our debt structure as our Credit Facility matures in June 2012. We are in discussions with lenders regarding a new credit facility to replace our existing facility, which matures in June 2012. Furthermore, our Credit Facility availability depends on various covenants and restrictions as discussed below. The primary uses of existing funds and any funds raised in the future is expected to be for repayment of indebtedness, investments in portfolio companies, cash distributions to our shareholders and for other general corporate purposes.

On June 25, 2007, PennantPark Investment entered into the Credit Facility, with various lenders and SunTrust Bank, as administrative agent for the lenders. As of September 30, 2011 and 2010, we had outstanding borrowings of \$240.9 million and \$233.1 million (including a \$5.2 million temporary draw) under the Credit Facility, with a weighted average interest rate of 1.27% and 1.34%, exclusive of the fee on undrawn commitment of 0.20%, and \$74.1 million and \$66.9 million of unused borrowing capacity, respectively.

Under our Credit Facility, the lenders agreed to extend us credit in an initial aggregate principal or face amount not exceeding \$315.0 million outstanding at any one time. The Credit Facility is a five-year revolving facility (with a stated maturity date of June 25, 2012) and is secured by substantially all of our investment portfolio assets, except for those assets of SBIC LP. Pricing of borrowings under our Credit Facility is set at 100 basis points over LIBOR.

Our credit facility contains affirmative and restrictive covenants, including but not limited to maintenance of a minimum shareholders equity of the greater of (i) 40% of the total assets of PennantPark Investment and its subsidiaries as of the last day of any fiscal quarter and (ii) the sum of (A) \$120,000,000 plus (B) 25% of the net proceeds from the sale of equity interests in PennantPark Investment and its subsidiaries after the closing date of the Credit Facility and maintenance of a ratio of total assets (less total liabilities other than indebtedness) to total indebtedness, in each case of PennantPark Investment, of not less than 2.0:1.0 (excluding any exemptive relief granted by the SEC with respect to the indebtedness of any SBIC subsidiary). In addition to the asset coverage ratio described in the preceding sentence, borrowings under our Credit Facility (and the incurrence of certain other permitted debt) are subject to compliance with a borrowing base that will apply different advance rates to different types of assets in PennantPark Investment s portfolio. As of September 30, 2011, we were in compliance with the terms of our Credit Facility.

In accordance with the 1940 Act, with certain limited exceptions, PennantPark Investment is only allowed to borrow amounts such that its asset coverage, as defined in the 1940 Act, is at least 200% after such borrowing. As of September 30, 2011, 2010, 2009, 2008 and 2007 our asset coverage for borrowed amounts was 294%, 266%, 271%, 204% and 2,804%. As of September 30, 2011, we have excluded the SBA debentures from our asset coverage ratio pursuant to SEC exemptive relief.

For the fiscal year ended September 30, 2011, we sold 9.2 million shares of our common stock, inclusive of the underwriters over-allotment options, resulting in net proceeds of \$108.3 million. This compares to selling 10.8 million shares of common stock, inclusive of the underwriters over-allotment option, resulting in net proceeds of \$101.7 million, for the fiscal year ended September 30, 2010. Any decision to sell shares below the then current net asset value per share of our common stock in one or more offerings is subject to shareholder approval and the determination by our board of directors that such issuance and sale is in our and our stockholders best interests. Any sale or other issuance of shares of our common stock at a price below net asset value per share has resulted and will continue to result in an immediate dilution to our stockholder s interest in our common stock and a reduction of our net asset value per share.

SBIC LP is able to borrow funds from the SBA against regulatory capital (which approximates equity capital) that is paid-in and is subject to customary regulatory requirements including, but not limited to, an examination by the SBA. As of September 30, 2011, we have contributed \$75.0 million to SBIC LP and had

45

SBA debentures outstanding of \$150.0 million. SBA debentures are non-recourse to us, have a 10-year maturity, and may be prepaid at any time without penalty. The interest rate of SBA debentures is fixed at the time of issuance, often referred to as pooling, at a market-driven spread over 10-year U.S. Treasury Notes. SBA current regulations limit the amount that SBIC LP may borrow to a maximum of \$150 million, which is up to twice its potential regulatory capital.

As of September 30, 2011, \$150.0 million in debt commitments were fully drawn with a weighted average interest rate of 3.70% exclusive of the 3.43% in upfront fees (4.04% inclusive of the 3.43% upfront fees). The SBA debenture s upfront fees of 3.43% consists of a commitment fee of 1% and an issuance at a 2.43% discount to face. Both fees are amortized over the life of the loans.

		As of September 30, 2011 All-in Coupon			As of Se All-in Coupon	ptembe	er 30, 2010
Issuance Dates	Maturity	Rate ⁽¹⁾	Pri	incipal Balance	Rate(1)	Principal Balanc	
Fixed SBA Debentures							
September 22, 2010	September 1, 2020	3.50%	\$	500,000	3.50%	\$	500,000
March 29, 2011	March 1, 2021	4.46%		44,500,000			
September 21, 2011	September 1, 2021	3.38%		105,000,000			
		3.70%		150,000,000	3.50%		500,000
Interim SBA Debentures					0.84%		14,000,000
Total SBA Debentures		3.70%	\$	150,000,000	0.93%	\$	14,500,000
SBA Commitment			\$	150,000,000		\$	33,500,000
Available Undrawn SBA Commitment			\$			\$	19,000,000

(1) Excludes 3.43% of upfront fees.

The SBIC program is designed to stimulate the flow of capital into eligible businesses. Under SBA regulations, SBIC LP is subject to regulatory requirements including making investments in SBA eligible businesses, investing at least 25% of regulatory capital in eligible smaller businesses, as defined under the 1958 Act, placing certain limitations on the financing terms of investments, prohibiting investment in certain industries, requiring capitalization thresholds that limit distributions to us, and is subject to periodic audits and examinations. As of September 30, 2011, SBIC LP was in compliance with its regulatory requirements.

On June 1, 2011, we received exemptive relief from the SEC allowing us to modify the asset coverage requirement to exclude the SBA debentures from the calculation. Accordingly, our ratio of total assets on a consolidated basis to outstanding indebtedness may be less than 200%, which while providing increased investment flexibility, would also increase our exposure to risks associated with leverage.

Our net asset value may decline as a result of economic conditions in the United States. Our continued compliance with the covenants under our Credit Facility and SBA debentures depend on many factors, some of which are beyond our control. Material net asset devaluation could have a material adverse effect on our operations and could require us to reduce our borrowings under our Credit Facility and SBA debentures in order to comply with certain covenants, including the ratio of total assets to total indebtedness.

At September 30, 2011, we had approximately \$49 million of assets bearing a coupon of 9% or lower. We will look to rotate these assets into new higher yielding investments over time.

Our operating activities used cash of \$137.8 million for the fiscal year ended September 30, 2011, and our financing activities provided net cash proceeds of \$207.6 million for the same period. Our operating activities used cash primarily for investing that was provided primarily from proceeds from our follow-on public offering of common stock and draws under our Credit Facility and SBA debentures.

46

Our operating activities used cash of \$127.1 million for the fiscal year ended September 30, 2010, and our financing activities provided net cash proceeds of \$95.6 million for the same period, primarily from proceeds from our follow-on public offerings of common stock. Our operating activities used cash primarily for investing, that was provided from proceeds from secondary public offerings and draws under our Credit Facility.

Our operating activities used cash of \$42.4 million for the fiscal year ended September 30, 2009, and our financing activities provided net cash proceeds of \$35.4 million for the same period, primarily from borrowings under our Credit Facility. Our operating activities used cash primarily for investing, that was provided from proceeds from draws under the Credit Facility.

Contractual Obligations

A summary of our significant contractual payment obligations including borrowings under our Credit Facility and other contractual obligations are as follows:

	Payments due by period (in millions)								
	Total	Less than 1 year	1-3 years	3-5 years	More than 5 years				
Senior secured revolving Credit Facility ⁽¹⁾	\$ 240.9	\$ 240.9	\$	\$	\$				
SBA debentures	150.0				150.0				
Subtotal debt outstanding ⁽²⁾	390.9	240.9			150.0				
Unfunded investments ⁽³⁾	37.1	18.5	18.6						
Total contractual obligations	\$ 428.0	\$ 259.4	\$ 18.6	\$	\$ 150.0				

- (1) As of September 30, 2011, we had \$74.1 million of unused borrowing capacity under our Credit Facility, subject to various restrictions and covenants.
- (2) The weighted average interest rate on the total debt outstanding as of September 30, 2011 was 2.20% exclusive of the fee on undrawn commitment of 0.20% on the Credit Facility and 3.43% of upfront fees on the SBA debentures.
- (3) Unfunded debt investments described in the Consolidated Statements of Assets and Liabilities represent unfunded delayed draws on investments in first lien secured debt and subordinated debt investments.

We have entered into certain contracts under which we have material future commitments. Under our Investment Management Agreement, which was renewed in February 2011, PennantPark Investment Advisers serves as our investment adviser in accordance with the terms of that Investment Management Agreement. PennantPark Investment, through the Investment Adviser, provides similar services to SBIC LP under its investment management agreement with SBIC LP. SBIC LP s investment management agreement does not affect the management or incentive fees that we pay to the Investment Adviser on a consolidated basis. Payments under our Investment Management Agreement in each reporting period is equal to (1) a management fee equal to a percentage of the value of our gross assets and (2) an incentive fee based on our performance. See Note 3 to our Consolidated Financial Statements.

Under our Administration Agreement, which was renewed in February 2011, PennantPark Investment Administration furnishes us with office facilities and administrative services necessary to conduct our day-to-day operations. PennantPark Investment, through the Administrator, provides similar services to SBIC LP under an administration agreement with SBIC LP, which is intended to have no effect on the consolidated administration fee. We, through the Administrator, provide administrative and managerial assistance to our controlled affiliate, SPH. If requested to provide managerial assistance to our portfolio companies, we or PennantPark Investment Administration will be paid an additional amount based on the services provided. Payment under our Administration Agreement is based upon our allocable portion of the Administrator s overhead in performing its obligations under our Administration Agreement, including rent, technology systems, insurance and our allocable portion of the costs of our chief compliance officer, chief financial officer and their respective staffs. See Note 3 to our Consolidated Financial Statements.

47

Table of Contents

If any of our contractual obligations discussed above are terminated, our costs under new agreements that we enter into may increase. In addition, we will likely incur significant time and expense in locating alternative parties to provide the services we expect to receive under our Investment Management Agreement and our Administration Agreement. Any new Investment Management Agreement would also be subject to approval by our stockholders.

Off-Balance Sheet Arrangements

We currently engage in no off-balance sheet arrangements, including any risk management of commodity pricing or other hedging practices.

Distributions

In order to qualify as a RIC and to not be subject to corporate-level tax on income, we are required, under Subchapter M of the Code, to distribute annually dividends of at least 90% of the sum of our ordinary income and realized net short-term capital gains, if any, out of the assets legally available for distribution. Although not required for us to maintain our RIC tax status, in order to preclude the imposition of a 4% nondeductible federal excise tax imposed on RICs, we may distribute during each calendar year an amount at least equal to the sum of (1) 98% of our ordinary income for the calendar year, (2) 98.2% of our realized net capital gains for the one-year period ending on October 31 of the calendar year and (3) any ordinary income and net capital gains for preceding years that were not distributed during such years. In addition, although we may distribute realized net capital gains (i.e., net long-term capital gains in excess of short-term capital losses), if any, at least annually, out of the assets legally available for such distributions, we have retained and may continue to retain such net capital gains or ordinary income to provide us with additional liquidity. For the fiscal years ended September 30, 2011 and 2010, we have elected to retain a portion of our calendar year income and record an excise tax of \$0.2 million and \$0.1 million, respectively.

During the fiscal years ended September 30, 2011, 2010 and 2009, we declared to stockholders distributions of \$1.07, \$1.03 and \$0.96 per share, respectively, for total distributions of \$46.3 million, \$32.3 million and \$20.2 million, respectively. We monitor available net investment income to determine if a tax return of capital may occur for the fiscal year. The specific tax characteristics of the distributions will be reported to stockholders on Form 1099-DIV after the end of the calendar year and in a periodic report filed with the SEC.

We intend to continue to distribute quarterly dividends to our stockholders. Our quarterly dividends, if any, are determined by our board of directors.

We maintain an opt out dividend reinvestment plan for our common stockholders. As a result, if we declare a dividend, then stockholders cash dividends will be automatically reinvested in additional shares of our common stock, unless they specifically opt out of the dividend reinvestment plan so as to receive cash dividends.

In January 2010, the Internal Revenue Service issued a revenue procedure that temporarily allows a RIC to distribute its own stock as a dividend for the purpose of fulfilling its distribution requirements. Pursuant to this revenue procedure, a RIC may treat a distribution of its own stock as a dividend if (1) the stock is publicly traded on an established securities market, (2) the distribution is declared with respect to a taxable year ending on or before December 31, 2011 and (3) each shareholder may elect to receive his or her entire distribution in either cash or stock of the RIC subject to a limitation on the aggregate amount of cash to be distributed to all shareholders, which must be at least 10% of the aggregate declared distribution. If too many shareholders elect to receive cash, each shareholder electing to receive cash will receive a pro rata amount of cash (with the balance of the distribution paid in stock). In no event will any shareholder electing to receive cash receive less than 10% of his or her entire distribution in cash. We have not elected to distribute stock as a dividend but reserve the right to do so.

Table of Contents

We may not be able to achieve operating results that will allow us to make dividends and distributions at a specific level or to increase the amount of these dividends and distributions from time to time. In addition, we may be limited in our ability to make dividends and distributions due to the asset coverage test for borrowings when applicable to us as a BDC under the 1940 Act and due to provisions in future credit facilities. If we do not distribute a certain percentage of our income annually, we will suffer adverse tax consequences, including possible loss of RIC status. We cannot assure stockholders that they will receive any dividends and distributions at a particular level.

Quantitative and Qualitative Disclosure about Market Risk

We are subject to financial market risks, including changes in interest rates. As of September 30, 2011, our portfolio consisted of 61% fixed-rate, 31% variable-rate with a LIBOR or prime floor and 8% variable-rate investments. The variable rate loans are usually based on a floating LIBOR rate and typically have durations of three months after which they reset to current market interest rates. Variable rate investments subject to a floor generally reset by reference to the current market index after one to six months only if the index exceeds the floor. In regards to variable rate instruments with a floor, we do not benefit from increases in interest rates until such rates exceed the floor and thereafter benefits from market rates above a floor.

Assuming that the balance sheet as of September 30, 2011 were to remain constant, and no actions were taken to alter the existing interest rate sensitivity, a hypothetical immediate 1% change in interest rates may affect net income by more than 1% over a one-year horizon. Although management believes that this measure is indicative of our sensitivity to interest rate changes, it does not adjust for potential changes in the credit market, credit quality, size and composition of the assets on the balance sheet and other business developments that could affect the net change in net assets resulting from operations, or net income. Accordingly, no assurances can be given that actual results would not differ materially from the statement above.

Because we borrow money to make investments, our net investment income is dependent upon the difference between the rate at which we borrow funds and the rate at which we invest these funds. In periods of increasing interest rates, our cost of funds would increase, which may reduce our net investment income. As a result, there can be no assurance that a significant change in market interest rates will not have a material adverse effect on our net investment income.

We may hedge against interest rate fluctuations by using standard hedging instruments such as futures, options and forward contracts subject to the requirements of the 1940 Act. While hedging activities may insulate us against adverse changes in interest rates, they may also limit our ability to participate in benefits of lower interest rates with respect to our portfolio of investments with fixed interest rates. During the periods covered by this prospectus, we did not engage in interest rate hedging activities.

49

SENIOR SECURITIES

Information about our senior securities is shown in the following table as of September 30, 2011, 2010, 2009, 2008 and 2007 has been derived from our consolidated financial statements which have been audited by KPMG LLP, an independent registered public accounting firm. This information about our senior securities should be read in conjunction with our Consolidated Financial Statements and related notes thereto and Management s Discussion and Analysis of Financial Condition and Results of Operations.

Class and Year	Total Amount Outstanding (1)	Asset Coverage per Unit ⁽²⁾ (unaudited)	Involuntary Liquidating Preference Per Unit ⁽³⁾	Average Market Value Per Unit ⁽⁴⁾
Credit Facility and SBA debentures				
Fiscal 2011 ⁽⁵⁾	\$ 240,900	\$ 2,912	N/A	N/A
Fiscal 2010	\$ 247,600	\$ 2,505	N/A	N/A
Fiscal 2009	\$ 225,100	\$ 2,115	N/A	N/A
Fiscal 2008	\$ 202,000	\$ 2,043	N/A	N/A
Fiscal 2007	\$ 10,000	\$ 28,039	N/A	N/A

- (1) Total cost of each class of senior securities outstanding at the end of the period presented in thousands (000 s).
- (2) The asset coverage ratio for a class of senior securities representing indebtedness is calculated as our consolidated total assets, less all liabilities and indebtedness not represented by senior securities, divided by cost of senior securities representing indebtedness. This asset coverage ratio is multiplied by \$1,000 to determine the Asset Coverage Per Unit.
- (3) The amount to which such class of senior security would be entitled upon the involuntary liquidation of the issuer in preference to any security junior to it.
- (4) Not applicable, as senior securities are not registered for public trading.
- (5) These amounts exclude SBIC LP s SBA debentures from our asset coverage per unit computation pursuant to an exemptive relief letter provided by the SEC on June 1, 2011.

50

PRICE RANGE OF COMMON STOCK

Our common stock is traded on the NASDAQ Global Select Market under the symbol PNNT . The following table lists the high and low closing sale price for our common stock, the closing sale price as a percentage of net asset value, or NAV, and quarterly dividends per share since shares of our common stock began being regularly quoted on the NASDAQ Global Select Market. On December 16, 2011, the last reported closing price of our common stock was \$10.16 per share.

		Closing Sales Price		High Sales Low Sales Price to Price to		Dividends
Period	$NAV^{(1)}$	High	Low	NAV ⁽²⁾	NAV ⁽²⁾	Declared
Fiscal year ending September 30, 2012		Ü				
First quarter (as of December 16, 2011)	\$ N/A	\$ 11.02	\$ 8.57	N/A%	N/A%	\$ 0.28
Fiscal year ending September 30, 2011						
Fourth quarter	10.13	11.52	8.89	114	88	0.27
Third quarter	11.08	12.43	10.97	112	99	0.27
Second quarter	11.30	13.05	11.21	115	99	0.27
First quarter	11.14	12.75	10.60	114	95	0.26
Fiscal year ending September 30, 2010						
Fourth quarter	10.69	10.69	9.17	100	86	0.26
Third quarter	10.94	11.84	9.02	108	82	0.26
Second quarter	11.07	10.77	8.88	97	80	0.26
First quarter	11.86	9.15	7.63	77	64	0.25
Fiscal year ended September 30, 2009						
Fourth quarter	11.85	9.06	6.28	76	53	0.24
Third quarter	11.72	7.65	3.85	65	33	0.24
Second quarter	12.00	4.05	2.64	34	22	0.24
First quarter	10.24	7.81	2.35	76	23	0.24
Fiscal year ended September 30, 2008						
Fourth quarter	10.00	8.50	5.92	85	59	0.24
Third quarter	10.77	8.60	7.05	80	65	0.22
Second quarter	10.26	11.31	8.38	110	82	0.22
First quarter	12.07	14.49	9.08	120	75	0.22
Fiscal year ended September 30, 2007						
Fourth quarter	12.83	14.76	12.61	115	98	0.22
Third quarter*	13.74	15.03	14.04	109	102	0.14

⁽¹⁾ NAV per share is determined as of the last day in the relevant quarter and therefore may not reflect the NAV per share on the date of the high and low sales prices. The NAVs shown are based on outstanding shares at the end of each period. See Determination of Net Asset Value in this prospectus for more information.

Shares of BDCs may trade at a market price that is less than the NAV that is attributable to those shares. Our shares have traded above and below our NAV. Our shares traded on the NASDAQ Global Select Market at \$8.92 and \$10.61 as of September 30, 2011 and September 30, 2010, respectively. Our NAV was \$10.13 and \$10.69, as of September 30, 2011 and September 30, 2010, respectively. The possibility that our shares of common stock will trade at a discount from net asset value or at a premium that is unsustainable over the long term is separate and distinct from the risk that our net asset value will decrease. It is not possible to predict whether our shares will trade at, above or below net asset value in the future.

⁽²⁾ Calculated as of the respective high or low closing sales price divided by the quarter end NAV.

^{*} From April 24, 2007 (initial public offering) to June 30, 2007.

SALES OF COMMON STOCK BELOW NET ASSET VALUE

Our stockholders have in the past and may again approve our ability to sell shares of our common stock below our then current NAV per share in one or more public offerings of our common stock. In making a determination that an offering below NAV per share is in our and our stockholders best interests, our board of directors, a majority of our directors who have no financial interest in the sale and a majority of our independent directors considered a variety of factors, including:

The effect that an offering below NAV per share would have on our stockholders, including the potential dilution they would experience as a result of the offering;

The amount per share by which the offering price per share and the net proceeds per share are less than the most recently determined NAV per share;

The relationship of recent market prices of our common stock to NAV per share and the potential impact of the offering on the market price per share of our common stock;

Whether the estimated offering price would closely approximate the market value of our shares, less distributing commissions or discounts, and would not be below current market price;

The potential market impact of being able to raise capital in the current financial market;

The nature of any new investors anticipated to acquire shares in the offering;

The anticipated rate of return on and quality, type and availability of investments;

The leverage available to us and SBIC LP, both before and after the offering and other borrowing terms; and

The potential investment opportunities available relative to the potential dilutive effect of additional capital at the time of the offering.

Our board of directors will also consider the fact that a sale of shares of common stock at a discount will benefit our Investment Adviser, as the Investment Adviser will earn additional investment management fees on the proceeds of such offerings, as it would from the offering of any other securities of PennantPark Investment or from the offering of common stock at premium to NAV per share.

Sales by us of our common stock at a discount from NAV pose potential risks for our existing stockholders whether or not they participate in the offering, as well as for new investors who participate in the offering.

We will not seek to sell shares under a prospectus supplement to the registration statement, or a post-effective amendment to the registration statement, of which this prospectus forms a part (the current registration statement) if the cumulative dilution to our NAV per share arising from offerings from the effective date of the current registration statement through and including any follow-on offering would exceed 15% based on the anticipated pricing of such follow-on offering. This limit would be measured separately for each offering pursuant to the current registration statement by calculating the percentage dilution or accretion to aggregate NAV from that offering and then summing the anticipated percentage dilution from each subsequent offering. For example, if our most recently determined NAV per share at the time of the first offering is \$10.00, and we have 100 million shares outstanding, the sale of an additional 25 million shares at net proceeds to us of \$5.00 per share (a 50% discount) would produce dilution of 10.0%. If we subsequently determined that our NAV per share increased to \$11.00 on the then outstanding

125 million shares and contemplated an additional offering, we could, for example, propose to sell approximately 31.25 million additional shares at a price that would be expected to yield net proceeds to us of \$8.25 per share, resulting in incremental dilution of 5.0%, before we would reach the aggregate 15% limit. If we file a new post-effective amendment, the threshold would reset.

The following three headings and accompanying tables explain and provide hypothetical examples assuming proceeds are temporarily invested in cash equivalents on the impact of an offering at a price less than NAV per share on three different sets of investors:

existing stockholders who do not purchase any shares in the offering;

existing stockholders who purchase a relatively small amount of shares in the offering or a relatively large amount of shares in the offering; and

new investors who become stockholders by purchasing shares in the offering.

Impact on Existing Stockholders who do not Participate in the Offering

Our existing stockholders who do not participate, or who are not given the opportunity to participate in an offering below NAV per share or who do not buy additional shares in the secondary market at the same or lower price we obtain in the offering (after expenses and commissions) face the greatest potential risks. All stockholders will experience an immediate decrease (often called dilution) in the NAV of the shares they hold. Stockholders who do not participate in the offering will also experience a disproportionately greater decrease in their participation in our earnings and assets and their voting power than stockholders who do participate in the offering. All stockholders may also experience a decline in the market price of their shares, which often reflects, to some degree, announced or potential increases and decreases in NAV per share. This decrease could be more pronounced as the size of the offering and level of discounts increase.

The following examples illustrate the level of NAV dilution that would be experienced by a nonparticipating stockholder in three different hypothetical common stock offerings of different sizes and levels of discount from NAV per share, although it is not possible to predict the level of market price decline that may occur. Actual sales prices and discounts may differ from the presentation below.

The examples assume that Company XYZ has 1,000,000 shares of common stock outstanding, \$15,000,000 in total assets and \$5,000,000 in total liabilities. The current NAV and NAV per share are thus \$10,000,000 and \$10.00, respectively. The table below illustrates the dilutive effect on nonparticipating Stockholder A of (1) an offering of 50,000 shares (5% of the outstanding shares) at \$9.50 per share after offering expenses and commission (a 5% discount from NAV); (2) an offering of 100,000 shares (10% of the outstanding shares) at \$9.00 per share after offering expenses and commissions (a 10% discount from NAV); and (3) an offering of 200,000 shares (20% of the outstanding shares) at \$8.00 per share after offering expenses and commissions (a 20% discount from NAV).

		Example 1		2 1	Example 2			Example 3		
		5% Offering at 5% Discount		8	10% Offering at 10% Discount			20% Offering at 20% Discount		
		Fo	8	%		8	%		8	%
Belo	ow NAV		Sale	Change		Sale	Change		Sale	Change
		\$	10.05		\$	9.52		\$	8.47	
		\$	9.50		\$	9.00		\$	8.00	
1,	000,000	1	,050,000	5.00%	1,	100,000	10.00%	1,	200,000	20.00%
\$	10.00	\$	9.98	(0.20)%	\$	9.91	(0.90)%	\$	9.67	(3.30)%
	10,000		10,000			10,000			10,000	
	1.0%		0.95%	(5.00)%		0.91%	(9.00)%		0.83%	(17.00)%
	Belo	10,000	\$ 1,000,000 11,000 \$ 10,000	S% Offer at 5% Disc	Prior to Sale Below NAV Following Sale % Change \$ 10.05 \$ 9.50 \$ 1,000,000 1,050,000 5.00% \$ 10.00 \$ 9.98 (0.20)%	S% Offering at 5% Discount	S% Offering at 5% Discount 10% Offe at 10% Discount 10% Disc	S% Offering at 5% Discount 10% Offering at 10% Discount	S% Offering at 5% Discount 10% Offering at 10% Discount	S

53

		Examp 5% Offe at 5% Dis	ering	Example 10% Offe at 10% Dis	ring	Example 20% Offer at 20% Dis	ering
	Prior to Sale	Following	%	Following	%	Following	%
Total Asset Values	Below NAV	Sale	Change	Sale	Change	Sale	Change
Total NAV held by stockholder A	\$ 100,000	\$ 99,800	(0.20)%	\$ 99,100	(0.90)%	\$ 96,700	(3.30)%
Total investment by stockholder A (assumed to be \$10.00 per share)	\$ 100,000	\$ 100,000		\$ 100,000		\$ 100,000	
Total dilution to stockholder A (total NAV less total investment)		\$ (200)		\$ (900)		\$ (3,300)	
Per Share Amounts							
NAV per share held by stockholder A		\$ 9.98		\$ 9.91		\$ 9.67	
Investment per share held by stockholder							
A (assumed to be \$10.00 per share on							
shares held prior to sale)	\$ 10.00	\$ 10.00		\$ 10.00		\$ 10.00	
Dilution per share held by stockholder A							
(NAV per share less investment per share)		\$ (0.02)		\$ (0.09)		\$ (0.33)	
Percentage dilution to stockholder A							
(dilution per share divided by investment							
per share)			(0.20)%		(0.90)%		(3.30)%

Impact on Existing Stockholders who Participate in the Offering

Our existing stockholders who participate in an offering below NAV per share or who buy additional shares in the secondary market at the same or lower price as we obtain in the offering (after expenses and commissions) will experience the same types of NAV dilution as the nonparticipating stockholders, albeit at a lower level, to the extent they purchase less than the same percentage of the discounted offering as their interest in our shares immediately prior to the offering. The level of NAV dilution on an aggregate basis will decrease as the number of shares such stockholders purchase increases. Existing stockholders who buy more than such percentage will experience NAV dilution but will, in contrast to existing stockholders who purchase less than their proportionate share of the offering, experience an increase (often called accretion) in NAV per share over their investment per share and will also experience a disproportionately greater increase in their participation in our earnings and assets and their voting power than our increase in assets, potential earning power and voting interests due to the offering. The level of accretion will increase as the excess number of shares such stockholder purchases increases. Even a stockholder who over-participates will, however, be subject to the risk that we may make additional discounted offerings in which such stockholder does not participate, in which case such a stockholder will experience NAV dilution as described above in such subsequent offerings. These stockholders may also experience a decline in the market price of their shares, which often reflects to some degree announced or potential increases and decreases in NAV per share. This decrease could be more pronounced as the size of the offering and level of discount to NAV increases.

The examples assume that Company XYZ has 1,000,000 shares of common stock outstanding, \$15,000,000 in total assets and \$5,000,000 in total liabilities. The current NAV and NAV per share are thus \$10,000,000 and \$10.00, respectively. The table below illustrates the (dilutive) and accretive effect in the hypothetical 20% discount offering from the prior chart for stockholder A that acquires shares equal to (1) 50% of their proportionate share of the offering (i.e. 1,000 shares which is 0.50% of the offering of 200,000 shares rather than their 1.00% proportionate share) and (2) 150% of their proportionate share of the offering (i.e. 3,000 shares which is 1.50% of the offering of 200,000 shares rather than their 1.00% proportionate share). The prospectus supplement pursuant to which any discounted offering is made will include a chart for this example based on the actual number of shares in such offering and the actual discount from the most recently determined NAV per share.

				50% Partici	pation	150% Participation		
	Pr	ior to Sale	F	ollowing	%	F	ollowing	%
	Be	low NAV		Sale	Change		Sale	Change
Offering Price								
Price per share to public			\$	8.47		\$	8.47	
Net proceeds per share to issuer			\$	8.00		\$	8.00	
Increases in Shares and Decrease to NAV								
Total shares outstanding		1,000,000	1	1,200,000	20.00%		1,200,000	20.00%
NAV per share	\$	10.00	\$	9.67	(3.30)%	\$	9.67	(3.30)%
(Dilution)/Accretion to Participating Stockholder A								
Shares held by stockholder A		10,000		11,000	10.00%		13,000	30.00%
Percentage held by stockholder A		1.0%		0.92%	(8.00)%		1.08%	8.00%
Total Asset Values								
Total NAV held by stockholder A	\$	100,000	\$	106,370	6.37%	\$	125,710	25.71%
Total investment by stockholder A (assumed to be								
\$10.00 per share on shares held prior to sale)	\$	100,000	\$	108,470	8.47%	\$	125,410	25.41%
Total (dilution)/accretion to stockholder A (total NAV								
less total investment)				(2,100)		\$	300	
Per Share Amounts								
NAV per share held by stockholder A			\$	9.67		\$	9.67	
Investment per share held by stockholder A (assumed								
to be \$10.00 per share on shares held prior to sale)	\$	10.00	\$	9.86	(1.40)%	\$	9.65	(3.50)%
(Dilution)/accretion per share held by stockholder A								
(NAV per share less investment per share)			\$	(0.19)		\$	0.02	
Percentage (dilution)/accretion to stockholder A								
(dilution/accretion per share divided by investment per								
share)					(1.93)%			0.21%
Impact on New Investors								

The following examples illustrate the level of NAV dilution or accretion that would be experienced by a new stockholder in three different hypothetical common stock offerings of different sizes and levels of discount from NAV per share, although it is not possible to predict the level of market price decline that may occur. Actual sales prices and discounts may differ from the presentation below.

Investors who are not currently stockholders, but who participate in an offering below NAV and whose investment per share is greater than the resulting NAV per share due to selling compensation and expenses paid by us will experience an immediate decrease, albeit small, in the NAV of their shares and their NAV per share compared to the price they pay for their shares. Investors who are not currently stockholders and who participate

in an offering below NAV per share and whose investment per share is also less than the resulting NAV per share due to selling compensation and expenses paid by us being significantly less than the discount per share, will experience an immediate increase in the NAV of their shares and their NAV per share compared to the price they pay for their shares. All these investors will experience a disproportionately greater participation in our earnings and assets and their voting power than our increase in assets, potential earning power and voting interests. These investors will, however, be subject to the risk that we may make additional discounted offerings in which such new stockholder does not participate, in which case such new stockholder will experience dilution as described above in such subsequent offerings. These investors may also experience a decline in the market price of their shares, which often reflects to some degree announced or potential increases and decreases in NAV per share. This decrease could be more pronounced as the size of the offering and level of discounts increases.

The following examples illustrate the level of NAV dilution or accretion that would be experienced by a new stockholder who purchases the same percentage (1.00%) of the shares in the three different hypothetical offerings of common stock of different sizes and levels of discount from NAV per share. The examples assume that Company XYZ has 1,000,000 shares of common stock outstanding, \$15,000,000 in total assets and \$5,000,000 in total liabilities. The current NAV and NAV per share are thus \$10,000,000 and \$10.00, respectively. The table below illustrates the dilutive and accretive effects on a stockholder A at (1) an offering of 50,000 shares (5% of the outstanding shares) at \$9.50 per share after offering expenses and commission (a 5% discount from NAV); (2) an offering of 100,000 shares (10% of the outstanding shares) at \$9.00 per share after offering expenses and commissions (a 10% discount from NAV); and (3) an offering of 200,000 shares (20% of the outstanding shares) at \$8.00 per share after offering expenses and commissions (a 20% discount from NAV).

		Example 1		Example 2			Example 3			
		5% Offering at 5% Discount			10% Offering at 10% Discount			20% Offering at 20% Discount		
	Prior to Sale Below NAV	Fo	llowing Sale	% Change		llowing Sale	% Change	Fo	ollowing Sale	% Change
Offering Price				_						
Price per share to public		\$	10.05		\$	9.52		\$	8.47	
Net offering proceeds per share										
to issuer		\$	9.50		\$	9.00		\$	8.00	
Decrease to NAV										
Total shares outstanding		1,	050,000	5.00%	1,	100,000	10.00%	1	,200,000	20.00%
NAV per share		\$	9.98	(0.20)%	\$	9.91	(0.90)%	\$	9.67	(3.30)%
Dilution to Stockholder A										
Shares held by stockholder A			500			1,000			2,000	
Percentage held by										
stockholder A			%	,		%			%	
Total Asset Values										
Total NAV held by stockholder										
A		\$	4,990		\$	9,910		\$	19,340	
Total investment by stockholder										
A		\$	5,025		\$	9,952		\$	16,940	
Total dilution to stockholder A										
(total NAV less total investment)		\$	(35)		\$	390		\$	2,400	

		Example 1 5% Offering at 5% Discount		Example 2 10% Offering at 10% Discount		Example 3 20% Offering at 20% Discount	
	Prior to Sale Below NAV	Following Sale	% Change	Following Sale	% Change	Following Sale	% Change
Per Share Amounts							
NAV per share held by stockholder A		\$ 9.98		\$ 9.91		\$ 9.67	
Investment per share held by stockholder A		\$ 10.05		\$ 9.52		\$ 8.47	
Dilution per share held by stockholder A (NAV							
per share less investment per share)		\$ (0.07)		\$ 0.39		\$ 1.20	
Percentage dilution to stockholder A (dilution							
per share divided by investment per share)			(0.70)%		4.10%		14.17%

DISTRIBUTIONS

We intend to continue making quarterly distributions to our stockholders. The timing and amount of our quarterly distributions, if any, is determined by our board of directors. Any distributions to our stockholders are declared out of assets legally available for distribution. We monitor available net investment income to determine if a tax return of capital may occur for the fiscal year. To the extent our taxable earnings fall below the total amount of our distributions for any given fiscal year, a portion of those distributions may be deemed to be a tax return of capital to our common stockholders. The following table reflects the cash distributions, including dividends and returns of capital per share that we have declared on our common stock since our inception:

Record Dates	Payment Dates	Dividends Declared	
Fiscal year ending September 30, 2012	1 ayıncını Dates	ьс	ciaicu
December 23, 2011	January 3, 2011	\$	0.28
Fiscal year ending September 30, 2011	January 2, 2011	Ψ.	0.20
September 23, 2011	October 3, 2011	\$	0.27
June 20, 2011	July 1, 2011	\$	0.27
March 15, 2011	April 1, 2011	\$	0.27
December 17, 2010	January 3, 2011	\$	0.26
	•		
Total		\$	1.07
Fiscal year ending September 30, 2010*			
September 14, 2010	October 1, 2010	\$	0.26
June 24, 2010	July 1, 2010	\$	0.26
March 25, 2010	April 1, 2010	\$	0.26
December 24, 2009	January 4, 2010	\$	0.25
	•		
Total		\$	1.03
Fiscal year ended September 30, 2009*			
September 8, 2009	October 1, 2009	\$	0.24
June 24, 2009	July 1, 2009	\$	0.24
March 25, 2009	April 1, 2009	\$	0.24
December 23, 2008	January 4, 2009	\$	0.24
	•		
Total		\$	0.96
Fiscal year ended September 30, 2008			
September 24, 2008	October 1, 2008	\$	0.24
June 23, 2008	June 30, 2008	\$	0.22
March 24, 2008	March 31, 2008	\$	0.22
December 24, 2007	December 31, 2007	\$	0.22
Total		\$	0.90

^{*} See note 8 to our Consolidated Financial Statements as of September 30, 2010. We intend to continue to distribute quarterly dividends to our stockholders. Our quarterly dividends, if any, will be determined by our board of directors.

We have elected to be taxed, and intend to qualify annually to maintain our election to be taxed, as a RIC under Subchapter M of the Code. To maintain RIC tax benefits, we must, among other requirements, meet certain source-of-income and quarterly asset diversification requirements (as described below). We also must annually distribute dividends of at least 90% of the sum of our ordinary income and realized net short-term capital gains, if any, out of the assets legally available for distribution (the Annual Distribution Requirement). Although not required for us to maintain our RIC tax status, in order to preclude the imposition of a 4% nondeductible federal excise tax imposed on RICs, we may distribute during each calendar year an amount at least equal to the sum of

Table of Contents

(1) 98% of our ordinary income for the calendar year, (2) 98.2% of our realized net capital gains for the one-year period ending on October 31 of the calendar year and (3) any ordinary income and net capital gains for preceding years that were not distributed during such years (the Excise Tax Avoidance Requirement). In addition, although we may distribute realized net capital gains (i.e., net long-term capital gains in excess of short-term capital losses), if any, at least annually, out of the assets legally available for such distributions, we may decide to retain such net capital gains or ordinary income to provide us with additional liquidity.

We maintain an opt out dividend reinvestment plan for our common stockholders. As a result, if we declare a dividend or other distribution, then stockholders cash distributions will be automatically reinvested in additional shares of our common stock, unless they specifically opt out of the dividend reinvestment plan so as to receive cash distributions.

We may distribute our common stock as a dividend of our taxable income and a shareholder could receive a portion of the dividends declared and distributed by us in shares of our common stock with the remaining amount in cash. A shareholder will be considered to have recognized dividend income equal to the fair market value of the stock paid by us plus cash received with respect to such dividend. We have not elected to distribute stock as a dividend but reserve the right to do so. See Material U.S. Federal Income Tax Considerations for more information.

We may not be able to achieve operating results that will allow us to make dividends and distributions at a specific level or to increase the amount of these dividends and distributions from time to time. In addition, we may be limited in our ability to make dividends and distributions due to the asset coverage test for borrowings when applicable to us as a business development company under the 1940 Act and due to provisions in future credit facilities. If we do not distribute a certain percentage of our income annually, we will suffer adverse tax consequences, including possible loss of our RIC status. We cannot assure stockholders that they will receive any dividends and distributions or dividends and distributions at a particular level.

59

BUSINESS

PennantPark Investment Corporation

PennantPark Investment Corporation is a business development company whose objectives are to generate both current income and capital appreciation through debt and equity investments primarily in U.S. middle-market companies in the form of senior secured loans, mezzanine debt and equity investments.

We believe the middle-market offers attractive risk-reward to investors due to the limited amount of capital available for such companies. We seek to create a diversified portfolio that includes senior secured loans, mezzanine debt and equity investments by investing approximately \$10 million to \$50 million of capital, on average, in the securities of middle-market companies. We use the term middle-market to refer to companies with annual revenues between \$50 million and \$1 billion. We expect this investment size to vary proportionately with the size of our capital base. The companies in which we invest are typically highly leveraged, and, in most cases, are not rated by national rating agencies. If such companies were rated, we believe that they would typically receive a rating below investment grade (between BB and CCC under the Standard & Poor s system) from the national rating agencies. In addition, we expect our debt investments to generally range in maturity from three to ten years.

Our investment activity depends on many factors, including the amount of debt and equity capital available to middle-market companies, the level of merger and acquisition activity for such companies, the general economic environment and the competitive environment for the types of investments we make. Turmoil in the credit markets over the last five years has adversely affected each of these factors and has resulted in a broad-based reduction in the demand for, and valuation of, middle-market debt instruments. These conditions have presented us with and may continue to offer attractive investment opportunities, as we believe that there are many middle-market companies that need senior secured and mezzanine debt financing. We have used, and expect to continue to use, our credit facility, the SBA debentures, proceeds from the rotation of our portfolio and proceeds from public and private offerings of securities to finance our investment objectives.

Organization and Structure of PennantPark Investment Corporation

PennantPark Investment Corporation, a Maryland corporation organized on January 11, 2007, is a closed-end, externally managed, non-diversified investment company that has elected to be treated as a BDC under the 1940 Act. In addition, for tax purposes we have elected to be treated as a RIC, under the Code.

Our wholly-owned subsidiary, PennantPark SBIC LP, was organized as a Delaware limited partnership on May 7, 2010 and received a license from the SBA to operate as an SBIC under Section 301(c) of the 1958 Act on July 30, 2010. SBIC LP s objective is to generate both current income and capital appreciation through debt and equity investments. SBIC LP, generally, co-invests in SBA eligible businesses that meet the investment criteria used by PennantPark Investment.

Our Investment Adviser and Administrator

We utilize the investing experience and contacts of PennantPark Investment Advisers to develop what we believe to be an attractive and diversified portfolio. The senior investment professionals of the Investment Adviser have worked together for many years and average over 20 years of experience in the mezzanine lending, leveraged finance, distressed debt and private equity businesses. In addition, our senior investment professionals have been involved in originating, structuring, negotiating, managing and monitoring investments in each of these businesses across economic and market cycles. We believe this experience and history has resulted in a strong reputation with financial sponsors, management teams, investment bankers, attorneys and accountants, which provides us with access to substantial investment opportunities across the capital markets. Our Investment Adviser has a rigorous investment approach, which is based upon intensive financial analysis with a focus on

60

capital preservation, diversification and active management. Since our Investment Adviser s inception in 2007, it has raised about \$1.2 billion in debt and equity capital and has invested over \$1.5 billion in more than 150 companies with more than 70 different financial sponsors through its managed funds.

Our Administrator has experienced professionals with substantial backgrounds in finance and administration of registered investment companies. In addition to furnishing us with clerical, bookkeeping and record keeping services, the Administrator also oversees our financial records as well as the preparation of our reports to stockholders and reports filed with the SEC and the SBA. The Administrator oversees the determination and publication of our net asset value, oversees the preparation and filing of our tax returns, monitors the payment of our expenses as well as the performance of administrative and professional services rendered to us by others. Furthermore, our Administrator provides, on our behalf, managerial assistance to those portfolio companies to which we are required to offer such assistance. See Risk Factors Risks Relating to our Business and Structure for more information.

Market Opportunity

We believe that the limited amount of capital available to the middle-market companies, coupled with the desire of these companies for flexible sources of capital, creates an attractive investment environment for PennantPark Investment.

We believe middle-market companies have faced increasing difficulty in raising debt through the capital markets. While many middle-market companies were formerly able to raise funds by issuing high-yield bonds, we believe this approach to financing has become more difficult as institutional investors have sought to invest in larger, more liquid offerings. We believe this has made it harder for middle-market companies to raise funds by issuing high-yield debt securities.

We believe middle-market companies have faced difficulty raising debt in private markets. Banks, finance companies, hedge funds and CLO funds have withdrawn capital from the middle-market resulting in opportunities for alternative funding sources.

We believe that the current credit market dislocation for middle-market companies improves the risk-adjusted returns of our investments. In the current credit environment, market participants have reduced lending to middle-market and non-investment grade borrowers. As a result, there is less competition in our market, more conservative capital structures, higher yields and stronger covenants.

We believe there is a large pool of uninvested private equity capital likely to seek to combine their capital with sources of debt capital to complete private investments. We expect that private equity firms will continue to be active investors in middle-market companies. These private equity funds generally seek to leverage their investments by combining their capital with senior secured loans and/or mezzanine debt provided by other sources, and we believe that our capital is well-positioned to partner with such equity investors. We expect such activity to be funded by the substantial amounts of private equity capital that have been raised in recent years.

We believe there is substantial supply of opportunities resulting from refinancing. A high volume of financings were completed between the years 2004 and 2007, which will mature in the next few years. This supply of opportunities coupled with a lack of demand offers attractive risk-adjusted returns to investors.

Competitive Advantages

We believe that we have the following competitive advantages over other capital providers in middle-market companies:

a) Experienced Management Team

The senior professionals of the Investment Adviser have worked together for many years and average over 20 years of experience in mezzanine lending, leveraged finance, distressed debt and private equity businesses.

Table of Contents

The senior professionals have been involved in originating, structuring, negotiating, managing and monitoring investments in each of these businesses across economic and market cycles. We believe this extensive experience and history has resulted in a strong reputation across the capital markets.

b) Disciplined Investment Approach with Strong Value Orientation

We employ a disciplined approach in selecting investments that meet the long-standing, consistent value-oriented investment criteria employed by the Investment Adviser. Our value-oriented investment philosophy focuses on preserving capital and ensuring that our investments have an appropriate return profile in relation to risk. When market conditions make it difficult for us to invest according to our criteria, we are highly selective in deploying our capital. We believe our approach has and will continue to enable us to build an attractive investment portfolio that meets our return and value criteria over the long-term.

We believe it is critical to conduct extensive due diligence on investment targets. In evaluating new investments we, through our Investment Adviser, conduct a rigorous due diligence process that draws from our Investment Adviser s experience, industry expertise and network of contacts. Among other things, our due diligence is designed to ensure that each prospective portfolio company will be able to meet its debt service obligations. See Investment Objectives and Policies Investment Selection Criteria for more information.

In addition to engaging in extensive due diligence, our Investment Adviser seeks to reduce risk by focusing on businesses with:

strong competitive positions;
positive cash flow that is steady and stable;
experienced management teams with strong track records;
potential for growth and viable exit strategies; and

capital structures offering appropriate risk-adjusted terms and covenants.

c) Ability to Source and Evaluate Transactions through our Investment Adviser s Research Capability and Established Network

The management team of the Investment Adviser has long-term relationships with financial sponsors, management consultants and management teams that we believe enable us to evaluate investment opportunities effectively in numerous industries, as well as provide us access to substantial information concerning those industries. We identify potential investments both through active origination and through dialogue with numerous financial sponsors, management teams, members of the financial community and corporate partners with whom the professionals of our Investment Adviser have long-term relationships.

d) Flexible Transaction Structuring

We are flexible in structuring investments and tailor investments to meet the needs of a portfolio company while also generating attractive risk-adjusted returns. We can invest in any part of a capital structure and our Investment Adviser has extensive experience in a wide variety of securities for leveraged companies throughout economic and market cycles.

Our Investment Adviser seeks to minimize the risk of capital loss without foregoing potential for capital appreciation. In making investment decisions, we seek to invest in companies that we believe can generate positive risk-adjusted returns.

We believe that the in-depth coverage and experience of our Investment Adviser will enable us to invest throughout various stages of the economic and market cycles and to provide us with ongoing market insights in addition to a significant investment sourcing engine.

Table of Contents

e) Longer Investment Horizon with Attractive Publicly-Traded Model

Unlike private equity and venture capital funds, we are not subject to standard periodic capital return requirements. Such requirements typically stipulate that funds raised by a private equity or venture capital fund, together with any capital gains on such invested funds, can only be invested once and must be returned to investors after a pre-agreed time period. We believe that our flexibility to make investments with a long-term view and without the capital return requirements of traditional private investment vehicles enables us to generate attractive returns on invested capital and to be a better long-term partner for our portfolio companies.

Competition

Our primary competitors provide financing to middle-market companies and include other BDCs, commercial and investment banks, commercial finance companies and, to the extent they provide an alternative form of financing, private equity funds. Additionally, alternative investment vehicles, such as hedge funds, frequently invest in middle-market companies. As a result, competition for investment opportunities at middle-market companies can be intense. However, we believe that there has been a reduction in the amount of debt capital available to middle-market companies since the downturn in the credit markets, which began in mid-2007. We believe this has resulted in a less competitive environment for making new investments.

Many of our competitors are substantially larger and have considerably greater financial, technical and marketing resources than we do. For example, we believe some competitors have a lower cost of funds and access to funding sources that are not available to us. In addition, some of our competitors have higher risk tolerances or different risk assessments, which could allow them to consider a wider variety of investments and establish more relationships than us. Furthermore, many of our competitors are not subject to the regulatory restrictions that the 1940 Act imposes on us as a BDC. See Risk Factors Risks Relating to our Business and Structure We operate in a highly competitive market for investment opportunities for more information.

Leverage

We maintain a multi-currency \$315.0 million senior secured Credit Facility which matures on June 25, 2012 and is secured by substantially all of our investment portfolio assets (excluding the assets of SBIC LP). As of September 30, 2011, we had \$240.9 million outstanding on the Credit Facility with a weighted average interest rate at the time of 1.27% and had \$74.1 million of unused borrowing capacity. Pricing of borrowings under our Credit Facility is set at 100 basis points over LIBOR. We believe that our capital resources will provide us with the flexibility to take advantage of market opportunities when they arise. In addition, any future additional debt capital we incur, including refinancing the debt outstanding under our Credit Facility, to the extent it is available under current credit market conditions, may be issued at a higher cost and on less favorable terms and conditions than our current Credit Facility. See Management s Discussion and Analysis of Financial Condition and Results of Operations Liquidity and Capital Resources for more information.

As of September 30, 2011, SBIC LP had drawn \$150.0 million, with a weighted average interest rate of 3.70%, exclusive of 3.43% of upfront fees. SBA debentures offer competitive terms such as being non-recourse to us, a 10-year maturity, semi-annual interest payments, not requiring principal payments prior to maturity and may be prepaid at any time without penalty. The SBA debentures are secured by all the investment portfolio assets of SBIC LP and have a superior claim over such assets. See Regulation for more information.

63

INVESTMENT OBJECTIVES AND POLICIES

Investment Policy Overview

We seek to create a diversified portfolio that includes senior secured loans, mezzanine debt and equity by targeting an investment size of \$10 million to \$50 million in securities of middle-market companies. We expect this investment size to vary proportionately with the size of our capital base. The companies in which we invest are typically highly leveraged, and, in most cases, are not rated by national rating agencies. If such companies were rated, we believe that they would typically receive a rating below investment grade (between BB and CCC under the Standard & Poor s system) from the national rating agencies. In addition, we expect our debt investments to range in maturity from three to ten years.

Over time, we expect that our portfolio will continue to consist primarily of senior secured loans, mezzanine debt and, to a lesser extent, equity investments in qualifying assets such as private or thinly traded or small market-capitalization, public U.S. companies. In addition, we may invest up to 30% of our portfolio in non-qualifying assets. See Regulation Qualifying Assets . These assets may include investments in public companies whose securities are not thinly traded or do not have a market capitalization of less than \$250 million, securities of middle-market companies located outside of the United States and investment companies as defined in the 1940 Act. Moreover, we may acquire investments in the secondary market. See Investment Objectives and Policies Investment Selection Criteria for more information.

Our board of directors has the authority to modify or waive certain of our operating policies and strategies without prior notice and without stockholder approval (except as required by the 1940 Act). However, absent stockholder approval, we may not change the nature of our business so as to cease to be, or withdraw our election as, a BDC. We cannot predict the effect any changes to our current operating policies and strategies would have on our business, operating results and value of our stock. Nevertheless, the effects may adversely affect our business and impact our ability to make distributions.

Senior Secured Debt

Structurally, senior secured debt, which we define to include first lien debt, ranks senior in priority of payment to mezzanine debt and equity and benefits from a senior security interest in the assets of the borrower. As such, other creditors rank junior to our investments in these securities in the event of insolvency. Due to its lower risk profile and often more restrictive covenants as compared to mezzanine debt, senior secured debt generally earns a lower return than mezzanine debt. In some cases senior secured lenders receive opportunities to invest directly in the equity securities of borrowers and from time to time may also receive warrants to purchase equity securities. We evaluate these investment opportunities on a case-by-case basis.

Mezzanine Debt

Structurally, mezzanine debt, which we define to include second lien secured debt and subordinated debt, usually ranks subordinate in priority of payment to senior secured loans and will generally be unsecured. Our second lien secured debt is subordinated debt that benefits from a collateral interest in the borrower. As such, other creditors may rank senior to us in the event of insolvency. However, mezzanine debt ranks senior to common and preferred equity in a borrower s capital structure. Due to its higher risk profile and often less restrictive covenants as compared to senior secured loans, mezzanine debt generally earns a higher return than senior secured loans. In many cases mezzanine investors receive opportunities to invest directly in the equity investments of borrowers and from time to time may also receive warrants to purchase equity investments. We evaluate these investment opportunities on a case-by-case basis.

Investment Selection Criteria

We are committed to a value oriented philosophy used by the investment professionals who manage our portfolio and seek to minimize the risk of capital loss without foregoing potential for capital appreciation.

64

Table of Contents

We have identified several criteria, discussed below, that we believe are important in identifying and investing in prospective portfolio companies. These criteria provide general guidelines for our investment decisions. However, we caution that not all of these criteria will be met by each prospective portfolio company in which we choose to invest. Generally, we seek to use our experience and access to market information to identify investment candidates and to structure investments quickly and effectively.

Value orientation and positive cash flow

Our investment philosophy places a premium on fundamental analysis and has a distinct value orientation. We focus on companies in which we can invest at relatively low multiples of operating cash flow and that are profitable at the time of investment on an operating cash flow basis. Typically, we do not expect to invest in start-up companies or companies having speculative business plans.

Experienced management and established financial sponsor relationship

We generally require that our portfolio companies have an experienced management team. We also require the portfolio companies to have proper incentives in place to induce management to succeed and to act in concert with our interests as investors, including having equity interests. In addition, we focus our investments in companies backed by strong financial sponsors that have a history of creating value and with whom members of our Investment Adviser have an established relationship.

Strong and defensible competitive market position

We seek to invest in target companies that have developed leading market positions within their respective markets and are well positioned to capitalize on growth opportunities. We also seek companies that demonstrate significant competitive advantages versus their competitors, which should help to protect their market position and profitability.

Viable exit strategy

We seek to invest in companies that we believe will provide a steady stream of cash flow to repay our loans and reinvest in their respective businesses. We expect that such internally generated cash flow, leading to the payment of interest on, and the repayment of the principal of, our investments in portfolio companies to be a key means by which we exit from our investments over time. In addition, we also seek to invest in companies whose business models and expected future cash flows offer attractive exit possibilities. These companies include candidates for strategic acquisition by other industry participants and companies that may repay our investments through an initial public offering of common stock or other capital market transaction.

Due Diligence

We believe it is critical to conduct extensive due diligence on investment targets and in evaluating new investments. Our Investment Adviser conducts a rigorous due diligence process that is applied to prospective portfolio companies and draws from our Investment Adviser s experience, industry expertise and network of contacts. In conducting due diligence, our Investment Adviser uses information provided by companies, financial sponsors and publicly available information as well as information from relationships with former and current management teams, consultants, competitors and investment bankers.

suitants, competitors and investment bankers.
ligence typically includes:
review of historical and prospective financial information;
on-site visits;

Table of Contents 115

interviews with management, employees, customers and vendors of the potential portfolio company;

65

Table of Contents

review of loan documents:

background checks; and

research relating to the company s management, industry, markets, products and services and competitors. Upon the completion of due diligence and a decision to proceed with an investment in a company, the team leading the investment presents the investment opportunity to our Investment Adviser s investment committee. This committee determines whether to pursue the potential investment. All new investments are required to be reviewed by the investment committee of our Investment Adviser. The members of the investment committee receive no compensation from us. These members are employees of our Investment Adviser and receive compensation from our Investment Adviser.

Additional due diligence with respect to any investment may be conducted on our behalf by attorneys and independent auditors prior to the closing of the investment, as well as other outside advisers, as appropriate.

The Investment Adviser monitors credit risk of each portfolio company regularly and periodically with a goal toward identifying early and, when able and appropriate, selling, investments with potential credit problems. This monitoring process may include reviewing: (1) a portfolio company s financial resources and operating history; (2) comparing a portfolio company s current operating results with the Investment Adviser s initial thesis for the investment and its expectations for the performance of the investment; (3) a portfolio company s sensitivity to economic conditions; (4) the performance of a portfolio company s management; (5) a portfolio company s debt maturities and borrowing requirements; (6) a portfolio company s interest and asset coverage; and (7) the relative value of an investment based on a portfolio company s anticipated cash flow.

The Investment Adviser seeks to achieve our investment objective through a disciplined approach to the selection of credit investments and its evaluation of portfolio companies. The Investment Adviser also gains exposure to portfolio companies across a broad range of industries and of varying operating and financial characteristics and return profiles, as well as active management of such investments in light of economic developments and trends. However, we are classified as non-diversified under the 1940 Act, and our investment portfolio may be more concentrated than the portfolios of other issuers. We may take certain actions if short-term interest rates increase or market conditions otherwise change (or if we anticipate such an increase or change) and our use of leverage, if any, begins (or is expected) to adversely affect our common stockholders. To offset any potentially negative impact of leverage on common stockholders, we may shorten the average maturity of our investment portfolio (by investing in short-term securities) or may reduce our indebtedness or unwind other leveraged transactions. We may also attempt to reduce our use of leverage by redeeming or otherwise purchasing outstanding preferred stock or debt securities, if any.

Investment Structure

Once we determine that a prospective portfolio company is suitable for investment, we work with the management of that company and its other capital providers, including senior, junior and equity capital providers, to structure an investment. We negotiate among these parties to agree on how our investment is structured relative to the other capital in the portfolio company s capital structure.

We expect our senior secured loans to have terms of three to ten years. We generally obtain security interests in the assets of our portfolio companies that will serve as collateral in support of the repayment of these loans. This collateral may take the form of first or second priority liens on the assets of a portfolio company.

Mezzanine debt may have interest-only payments in the early years, payable in cash or PIK payments with amortization of principal deferred to the later years of the mezzanine debt. In some cases, we may enter into mezzanine debt that, by its terms, converts into equity or additional debt securities or defers payments of interest

66

Table of Contents

for the first few years after our investment. Also, in some cases our mezzanine debt may be collateralized by a subordinated lien on some or all of the assets of the borrower. Typically, our mezzanine debt investments have maturities of three to ten years.

In the case of our senior secured loan and mezzanine debt investments, we seek to tailor the terms of the investment to the facts and circumstances of the transaction and the prospective portfolio company, negotiating a structure that protects our rights and manages our risk while creating incentives for the portfolio company to achieve its business plan and improve its profitability. For example, in addition to seeking a senior position in the capital structure of our portfolio companies, we seek to limit the downside potential of our investments by:

requiring a total return on our investments (including both interest and potential equity appreciation) that compensates us for credit risk;

incorporating put rights and call protection into the investment structure; and

negotiating covenants in connection with our investments that afford our portfolio companies as much flexibility in managing their businesses as possible, consistent with preservation of our capital. Such restrictions may include affirmative and negative covenants, default penalties, lien protection, change of control provisions and board rights, including either observation or participation rights. Our investments may include equity features, such as direct investments in the equity securities of borrowers or warrants or options to buy a minority interest in a portfolio company. Any warrants we may receive with our debt securities generally require only a nominal cost to exercise, so as a portfolio company appreciates in value, we may achieve additional investment return from these equity investments. We may structure the warrants to provide provisions protecting our rights as a minority-interest holder, as well as puts, or rights to sell such securities back to the company, upon the occurrence of specified events. In many cases, we may also obtain registration rights in connection with these equity investments, which may include demand and piggyback registration rights.

We expect to hold most of our investments to maturity or repayment, but may sell certain investments earlier if a liquidity event takes place, such as the sale or refinancing of a portfolio company. We also may turn over investments to better position the portfolio in light of market conditions.

Ongoing Relationships with Portfolio Companies

Monitoring

The Investment Adviser monitors our portfolio companies on an ongoing basis. The Investment Adviser monitors the financial trends of each portfolio company to determine if they are meeting their respective business plans and to assess the appropriate course of action for each company.

The Investment Adviser has several methods of evaluating and monitoring the performance and fair value of our investments, which may include the following:

Assessment of success in adhering to portfolio company s business plan and compliance with covenants;

Periodic or regular contact with portfolio company management and, if appropriate, the financial or strategic sponsor, to discuss financial position, requirement and accomplishments;

Comparisons to other portfolio companies in the industry, if any;

Attendance at and participation in board me