Ship Finance International LTD Form 6-K June 04, 2013

UNITED STATES SECURITIES AND EXCHANGE COMMISSION Washington, D.C. 20549

FORM 6-K

REPORT OF FOREIGN PRIVATE ISSUER PURSUANT TO

RULE 13A-16 OR 15D-16 UNDER THE SECURITIES

EXCHANGE ACT OF 1934

For the month of June 2013 Commission File Number: 001-32199

Ship Finance International Limited

(Translation of registrant's name into English)

Par-la-Ville Place
14 Par-la-Ville Road
Hamilton, HM 08, Bermuda

(Address of principal executive offices)

Indicate by check mark whether the registrant files or will file annual reports under cover of Form 20-F or Form 40-F.

Indicate by check mark if the registrant is submitting the Form 6-K in paper as permitted by Regulation S-T Rule 101(b)(1):

Form 20-F [X] Form 40-F []

Note: Regulation S-T Rule 101(b)(1) only permits the submission in paper of a Form 6-K if submitted solely to provide an attached annual report to security holders.

Indicate by check mark if the registrant is submitting the Form 6-K in paper as permitted by Regulation S-T Rule 101(b)(7): _____.

Note: Regulation S-T Rule 101(b)(7) only permits the submission in paper of a Form 6-K if submitted to furnish a report or other document that the registrant foreign private issuer must furnish and make public under the laws of the jurisdiction in which the registrant is incorporated, domiciled or legally organized (the registrant's "home country"), or under the rules of the home country exchange on which the registrant's securities are traded, as long as the report or other document is not a press release, is not required to be and has not been distributed to the registrant's security holders, and, if discussing a material event, has already been the subject of a Form 6-K submission or other Commission filing on EDGAR.

INFORMATION CONTAINED IN THIS FORM 6-K REPORT

Attached hereto as Exhibit 1 is a copy of the press release of Ship Finance International Limited (the "Company"), dated May 30, 2013, announcing its preliminary financial results for the quarter ended March 31, 2013.

Attached hereto as Exhibit 2 is a copy of a presentation held on May 30, 2013 of the Company's preliminary first quarter results ended March 31, 2013.

Exhibit 1

Ship Finance International Limited (NYSE: SFL) - Earnings Release

Reports preliminary 1Q 2013 results and quarterly dividend of \$0.39 per share

Hamilton, Bermuda, May 30, 2013. Ship Finance International Limited ("Ship Finance" or the "Company") today announced its preliminary financial results for the quarter ended March 31, 2013.

Highlights

- Declares first quarter dividend of \$0.39 per share
- Delivery of the final dry-bulk newbuilding and disposal of three older vessels in 1Q 2013
- Refinanced \$375 million bank debt related to an ultra-deepwater drilling rig total capital raised now exceeds \$1.4 billion since October 2012
 - Contracted four 8,700 TEU eco-design container newbuildings with delivery in 2014 and 2015
 - Selected key financial data:

	Three Months Ended			
	Ma	ır 31, 2013	D	ec 31, 2012
Charter revenues(1)	\$	153m	\$	168m
EBITDA(2)	\$	122m	\$	134m
Net income	\$	32m	\$	51m
Earnings per share	\$	0.38	\$	0.60

Dividends and Results for the Quarter Ended March 31, 2013

The Board of Directors has declared a quarterly cash dividend of \$0.39 per share. The dividend will be paid on or about June 28, 2013 to shareholders of record as of June 21, 2013. The ex-dividend date will be June 19, 2013.

The Company reported total U.S. GAAP operating revenues on a consolidated basis of \$65.1 million, or \$0.76 per share, in the first quarter of 2013. This number excludes \$14.0 million of revenues classified as 'repayment of investments in finance lease', and also excludes \$74.9 million of charter revenues earned by assets classified as 'investment in associate'.

The Company recorded a \$18.0 million gain on sale of vessels in the quarter arising from the sale of three older vessels; a combination carrier, a Suezmax tanker and a non-double hull VLCC.

Reported net operating income pursuant to U.S. GAAP for the quarter was \$43.8 million, or \$0.51 per share, and reported net income was \$32.4 million, or \$0.38 per share.

Ole B. Hjertaker, Chief Executive Officer of Ship Finance Management AS said in a comment: "We continue the renewal of the fleet and have now ordered four 8,700 TEU container vessels at historically low prices. The vessels will be built to high specifications at one of the leading shipyards in Korea and will include the latest in eco-design features.

Mr Hjertaker continued: "We see interesting investment opportunities also in our other core segments and expect to invest more capital in the near term with the ambition to build additional distribution capacity going forward."

- 1. Charter revenues include total charter hire from all vessels and rigs, including assets in 100% owned subsidiaries classified as 'Investment in associates' and cash sweep income if accrued.
- 2. EBITDA is a non- GAAP measure and includes assets in 100% owned subsidiaries classified as 'Investment in associates'. For more details please see Appendix 1: Reconciliation of Net Income to EBITDA.

Business Update

As of March 31, 2013, and adjusted for subsequent acquisitions and sales, the fixed-rate charter backlog from our fleet of 69 vessels and rigs was approximately \$5.1 billion, with an average remaining charter term of 6.6 years, or 9.8 years if weighted by charter revenue. Some of our charters include purchase options which, if exercised, may reduce the fixed charter backlog and average remaining charter term.

In May 2013, the Company entered into contracts to build four new 8,700 TEU container vessels at Daewoo Shipbuilding & Marine Engineering Co. Ltd. ("DSME") in Korea for a total contract price of approximately \$340 million and with scheduled delivery in 2014 and 2015. The vessels will be built to very high specifications with the latest design to ensure premium operational performance. The vessels will be marketed for long-term charters, and we have already seen firm interest from leading container operators.

As part of the Company's continuing fleet renewal process, three vessels built between 1991 and 1993 have been sold and delivered to their new owners in the first quarter. Following these disposals, the Company does not have any combination carriers or single-hull tankers left in the fleet. The sales resulted in a total book gain of \$18.0 million and net proceeds of \$52.2 million including charter termination compensation. The Company took delivery of the last of its Handysize drybulk newbuildings during the first quarter, and the vessel commenced a three year timecharter immediately thereafter.

According to market sources, the tanker spot rates declined in the fourth quarter and the market continued at low levels throughout the first quarter. As a result of the low rates, the crude oil tanker vessels on charter to Frontline earned less than the threshold level and no cash sweep or profit share was generated in the first quarter.

As the crude oil tanker market has continued at a low level into the second quarter, the Company does not expect any material cash sweep contribution for the remainder of 2013 unless a significant upturn in the spot charter rates for VLCCs and Suezmax tankers occurs. Ship Finance currently has 22 vessels on long term charters to Frontline, all of which are subject to such profit sharing arrangements. Following Frontline's latest quarterly report, the Company continues to monitor the situation to minimize any potential negative impact on Ship Finance. In the first quarter, Ship Finance received the \$52.2 million cash sweep from Frontline that accumulated in 2012.

The Company has four handysize drybulk carriers employed in the short-term charter market. Three of the vessels are chartered out on one-year time charter contracts with 50/50 profit share above fixed base rates, while the fourth vessel is chartered out at a fixed rate until 2H 2013. Reports from brokers suggest that long-term charter rates are only marginally above the previous quarter, and the Company intends to employ these four vessels in the short-term market until long-term charter rates recover.

Seven feeder-size 1,700-2,800 TEU container vessels are also employed in the short-term market. The market has shown signs of improvement, but is still at a low level. With the long-term charter market only marginally higher than the short-term market, the Company's intention is to continue employing these seven vessels in the short-term market.

The Company has two Suezmax tankers on charter to North China Shipping Co. Ltd. ("NCS"). The vessels, which were originally on bareboat hire-purchase agreements until 4Q 2014 and 1Q 2015, will now be chartered to NCS on a timecharter-basis for the remainder of the respective charter periods. The new charters will include a profit sharing feature and the purchase obligations at the end of the charters will be adjusted accordingly.

The Company's four drilling units are on long-term fixed-rate bareboat contracts to Seadrill and Apexindo. The drilling units generated approximately \$72 million of combined charter revenues in the first quarter. All of our drilling units are sub-chartered to oil companies on profitable terms, and based on the fixed-rate charter structure for these

assets, Ship Finance is not directly impacted by short-term fluctuations in the drilling market.

Ship Finance owns a number of other vessels, including offshore support vessels, container vessels, car carriers and drybulk carriers. The majority of these vessels and rigs, including newbuildings, are chartered out on long-term, fixed-rate contracts that provide the Company with stability in cash-flow and earnings, irrespective of fluctuations in the short-term charter market.

Financing and Capital Expenditure

As of March 31, 2013, Ship Finance had approximately \$65 million in cash and cash equivalents and approximately \$235 million available under revolving credit facilities. In addition, the Company had approximately \$56 million of assets classified as available for sale securities. The Company is in compliance with all financial covenants and several of our financing arrangements are in subsidiaries with only limited guarantees from Ship Finance.

In January 2012, the Company refinanced the remaining balance of the outstanding 8.5% senior notes due December 2013 with new \$350 million convertible notes due 2018. The convertible notes bear an annual coupon of 3.25% and have an initial conversion price of \$21.945 per share. The offering was significantly oversubscribed and therefore upsized from the originally targeted \$250 million.

Subsequent to quarter end, the Company has entered into an agreement with a syndicate of banks to refinance the existing debt on the ultra-deepwater rig West Hercules at attractive terms. The new facility is for \$375 million and has a term of six years. The new loan is expected to be drawn during the second quarter of 2013.

At quarter-end, the Company had four 4,800 TEU container vessels under construction. Of the remaining \$173 million of yard installments, only \$25 million will be funded from our cash position, and the remaining amount will be funded by drawing on bank loans.

As of March 31,	2Q 2013	3Q 2013	4Q 2013	2014	Total
2013					
4,800 teu	\$23 mill	. \$40 mill	. \$75 mill.	\$35 mill.	\$173 mill.
Committed financing	g \$(28) mill	. \$(32) mill	\$(60) mill	\$(28) mill.	\$(148) mill.
Net investment(1)	\$(5) mill	. \$8 mill	. \$15 mill.	\$7 mill.	\$25 mill.

(1) A negative number for 'net investments' means that the transactions will be cash positive for the Company

Subsequent to quarter-end, the Company has agreed to build four 8,700 TEU newbuilding container vessels. Scheduled delivery is in 2014 and 2015, and the aggregate yard contruction cost will be approximately \$340 million, with the majority payable on delivery. We will arrange bank financing in due course, and estimate the equity investment to be up to approximately \$100 million in aggregate for the four vessels.

Strategy and Outlook

One of Ship Finance's competitive strengths is the flexibility to target several shipping and offshore markets and benchmark deals across segments based on risk/reward parameters. We remain committed to building our portfolio with high quality assets and charters supporting our long-term distribution capacity.

The Company has confirmed its strong position in the financing and capital markets, raising equity capital, senior unsecured bonds and convertible notes and securing new bank financing on attractive terms for vessels and rigs. This

amounts to more than \$1.4 billion since October 2012. We expect to secure financing on the remaining newbuildings well before delivery from the shipyard.

Some shipping markets are currently facing soft spot market earnings which may also impact asset pricing in these segments. With our healthy capital structure, we believe we are well positioned to take advantage of potentially softer asset pricing through opportunistic acquisitions. These assets may be with no or limited charter coverage initially, but with the objective to find long-term employment over time.

Accounting Items

Under U.S. GAAP, subsidiaries owning the drilling units West Polaris, West Hercules and West Taurus and the subsidiaries leasing the container vessels CMA CGM Magellan and CMA CGM Corte Real have been accounted for as 'investment in associate' using the 'equity method'. These subsidiaries are wholly owned by Ship Finance, but due to the conservative structure of the transactions, Ship Finance has not been deemed 'primary beneficiary' according to U.S. GAAP.

As a result of the accounting treatment, operating revenues, operating expenses and interest expenses in these subsidiaries are not shown in Ship Finance's consolidated Income Statement. Instead, the net contribution from these subsidiaries is recognized as a combination of 'Interest income from associates and long term investments' and 'Results in associate'.

In Ship Finance's consolidated Balance Sheet, the net investments are shown as a combination of 'Investment in associate' and 'Amount due from related parties – Long term'. The reason for this treatment is that a part of the investment in these subsidiaries is in the form of intercompany loans.

Forward Looking Statements

This press release contains forward looking statements. These statements are based upon various assumptions, many of which are based, in turn, upon further assumptions, including Ship Finance management's examination of historical operating trends, data contained in the Company's records and other data available from third parties. Although Ship Finance believes that these assumptions were reasonable when made, because assumptions are inherently subject to significant uncertainties and contingencies which are difficult or impossible to predict and are beyond its control, Ship Finance cannot give assurance that it will achieve or accomplish these expectations, beliefs or intentions.

Important factors that, in our view, could cause actual results to differ materially from those discussed in the forward-looking statements include the strength of world economies, fluctuations in currencies and interest rates, general market conditions including fluctuations in charter hire rates and vessel values, changes in demand in the markets in which we operate, changes in demand resulting from changes in OPEC's petroleum production levels and worldwide oil consumption and storage, developments regarding the technologies relating to oil exploration, changes in market demand in countries which import commodities and finished goods and changes in the amount and location of the production of those commodities and finished goods, increased inspection procedures and more restrictive import and export controls, changes in our operating expenses, including bunker prices, drydocking and insurance costs, performance of our charterers and other counterparties with whom we deal, timely delivery of vessels under construction within the contracted price, changes in governmental rules and regulations or actions taken by regulatory authorities, potential liability from pending or future litigation, general domestic and international political conditions, potential disruption of shipping routes due to accidents or political events, and other important factors described from time to time in the reports filed by the Company with the Securities and Exchange Commission.

May 30, 2013

The Board of Directors Ship Finance International Limited Hamilton, Bermuda

Questions can be directed to Ship Finance Management AS:

Harald Gurvin, Chief Financial Officer: +47 23114009 Magnus T. Valeberg, Senior Vice President: +47 23114012

SHIP FINANCE INTERNATIONAL LIMITED FIRST QUARTER 2013 REPORT (UNAUDITED)

INCOME STATEMENT (in thousands of \$ except per share data)	Thre Mar 3	•	nded Dec 3		Full ye. 201 (audited	12
Charter revenues - operating lease Charter revenues - finance lease Revenues classified as Repayment of investment in finance	35,541 43,545		34,104 46,026		137,035 190,198	
leases Cash sweep income	(13,999)	(14,573 12,097)	(59,717 52,176)
Total operating revenues Gain on sale of assets and termination of charters	65,087 18,025		77,654 21,537		319,692 47,386	
Vessel operating expenses Administrative expenses	(23,331 (1,967)	(24,744 (2,341)	(94,914 (8,942)
Depreciation	(14,033)	(14,225)	(55,602)
Total operating expenses	(39,331)	(41,310)	(159,458)
Operating income	43,781		57,881		207,620	
Results in associate(1) Interest income from associates and long term	8,512		10,163		43,492	
investments(1) Interest income, other	5,648 1,712		5,668 1,586		22,633 4,541	
Interest expense Amortization of deferred charges	(20,600 (2,591)	(22,354 (1,529)	(88,985 (5,866)
Other financial items Impairment adjustment to investments	(2,106)	(730 -)	(2,026 (3,353)
Mark to Market of Derivatives Taxes	(1,978)	414		7,780	
Net income	32,378		51,099		185,836	
Basic earnings per share (\$)	0.38		0.60		2.31	
Weighted average number of shares Common shares outstanding	85,248,05 85,250,00		84,768,47 85,225,00		80,594,39 85,225,00	

⁽¹⁾ Four of our subsidiaries, related to five of our units, were accounted for as 'Investment in associate' during the quarter. The contribution from these subsidiaries is reflected in our consolidated Income Statement as a combination of 'Results in associate' and 'Interest income from associates and long term investments'.

SHIP FINANCE INTERNATIONAL LIMITED FIRST QUARTER 2013 REPORT (UNAUDITED)

BALANCE SHEET (in thousands of \$) ASSETS	Mar 31, 2013	Dec 31, 2012 (audited)
Short term	(4.920	(0.542
Cash and cash equivalents Available for sale securities	64,820	60,542
	56,488 1,222	55,661 54,203
Amount due from related parties Other current assets	74,866	·
Other current assets	/4,800	72,226
Long term		
Newbuildings and vessel deposits	59,211	69,175
Vessels and equipment, net	1,040,261	1,041,126
Investment in finance leases	1,058,958	1,086,989
Investment in associate(1)	243,456	232,891
Amount due from related parties - Long term(1)	189,011	221,884
Deferred charges	49,956	23,740
Other long-term assets	51,316	54,652
Total assets	2,889,565	2,973,089
LIABILITIES AND STOCKHOLDERS' EQUITY		
Short term		
Short term and current portion of long term interest bearing debt	130,937	157,689
Other current liabilities	14,473	30,602
Amount due to related parties	11,191	9,227
Long term		
Long term interest bearing debt	1,565,154	1,673,511
Other long term liabilities	105,882	107,292
Stockholders' equity(2)	1,061,928	994,768
Total liabilities and stockholders' equity	2,889,565	2,973,089

- (1) Four of our subsidiaries, related to five of our units, were accounted for as 'Investments in associate' at quarter end. Our investment is a combination of equity classified as 'Investment in associate' and intercompany loans classified as 'Amount due from related parties, long term'.
- (2) As of March 31, 2013, 'Stockholders' equity' excludes \$147.5 million of deferred equity which is being recognized over time. In connection with the initial and subsequent acquisitions of vessels from Frontline, Ship Finance has accounted for the difference between the historical cost of the vessels and the net investment in the lease as a deferred equity contribution. This deferred equity contribution is shown as a reduction in the net investment in finance leases in the balance sheet. This results from the related party nature of both the transfer of the vessel and the subsequent charter. This deferred equity is amortized to 'Stockholders' equity' in line with the charter payments received from Frontline.

SHIP FINANCE INTERNATIONAL LIMITED FIRST QUARTER 2013 REPORT (UNAUDITED)

STATEMENT OF CASHFLOWS (in thousands of \$)	Three months Mar 31, 2013	ended Dec 31, 2012	Full year Dec 31, 2012 (audited)
OPERATING ACTIVITIES			
Net income	32,378	51,099	185,836
Adjustments to reconcile net income to net cash provided by			
operating activities:			
Depreciation and amortization	15,946	15,092	58,819
Impairment adjustment to investments	-	-	3,353
Adjustment of financial derivatives to market value	1,978	(414)	(7,780)
Gain on sale of assets and termination of charters	(18,025)	(21,537)	(47,386)
Result in associate	(8,512)	(10,163)	(43,492)
Stock based compensation	93	117	569
Loss on repurchase of Company Bonds	1,109	250	122
Other, net	(1,542)	(579)	(2,184)
Change in operating assets and liabilities	44,575	(15,546)	(61,287)
Net cash provided by operating activities	68,000	18,319	86,570
INVESTING ACTIVITIES			
Repayment of investments in finance leases	13,731	14,280	58,571
Proceeds from sale of vessel/new buildings	40,366	65,629	100,733
Net investment in newbuildings and vessel deposits	(17,739)	(23,135)	(90,612)
Purchase of vessels	-	(76,936)	(76,936)
Cash received from associates(1)	33,959	14,399	56,443
Other assets / investments	-	(14,569)	(13,890)
Net cash provided by/ (used in) investing activities	70,317	(20,332)	34,309
FINANCING ACTIVITIES			
Proceeds from long and short term debt	385,000	185,475	259,097
Expenses paid in connection with securing finance	(7,832)	(2,428)	(3,989)
Repayment of long and short term debt	(263,177)	(183,155)	(318,374)
Re-purchase of Company bonds	(248,109)	(26,591)	(28,096)
Cash received from share issue	79	88,911	89,596
Payments in lieu of issuing shares for exercised share options	-	-	(1,477)
Cash dividends paid	-	(66,475)	(152,009)
Net cash used in financing activities	(134,039)	(4,263)	(155,252) 60,542
Net increase/ (decrease) in cash and cash equivalents	4,278	(6,276)	(34,373)
Cash and cash equivalents at beginning of period	60,542	66,818	94,915
Cash and cash equivalents at end of period	64,820	60,542	60,542

⁽¹⁾ Four of our subsidiaries, related to five of our units, were accounted for as 'Investments in associate' during the quarter. The 'Cash received from/ (Investment in) associates' is only a part of the contribution from these

subsidiaries. The balance is recorded as 'Interest income from associates and long term investments' and reflected in the Company's Income Statement.

SUBSIDIARIES ACCOUNTED FOR AS INVESTMENT IN ASSOCIATES FIRST QUARTER 2013 (UNAUDITED)

Please note that full preliminary accounts for SFL West Polaris Limited (West Polaris), SFL Deepwater Ltd (West Hercules and West Taurus), Bluelot Shipping Company Ltd. (CMA CGM Magellan), and Corte Real Ltd (CMA CGM Corte Real) are available from the Company's website: www.shipfinance.org.

Selected income statement data for the three months ended March 31, 2013

(in thousands of \$)	SFL West Polaris Limited	SFL Deepwater Ltd	CMA CGM Magellan/ Corte Real(1)	Total
Charter revenues - finance lease	18,312	47,076	-	65,388
Revenues classified as Repayment of	10,612	.,,,,,		32,233
investment in finance leases	(12,161)	(30,626) -	(42,787)
Charter revenues - operating lease	-	-	9,548	9,548
Total operating expenses	(10)	(18) (8,462)	(8,490)
Interest expense, related party(2)	(1,631)	(3,263) -	(4,894)
Interest expense, other	(3,847)	(6,356) -	(10,203)
Other items	(50)	-	-	(50)
Net income(3)	613	6,813	1,086	8,512

- (1) "CMA CGM Magellan / Corte Real" represents the combined financial figures from the two companies leasing the container vessels CMA CGM Magellan and CMA CGM Corte Real.
- (2) 'Interest expense, related party' from these subsidiaries appears in the Company's consolidated income statement as 'Interest income from associate and long term investments'.
- (3)'Net income' from these subsidiaries appears in the Company's consolidated income statement as 'Results in associate'.

Selected balance sheet data as of March 31, 2013

	SFL West	SFL	CMA CGM	
	Polaris	Deepwater	Magellan/	Total
(in thousands of \$)	Limited	Ltd	Corte Real(1)	
Cash and cash equivalents	2,691	-	388	3,079
Investment in finance leases	522,162	1,089,646	-	1,611,808
Other assets	10,881	18,606	8,646	38,133
Total assets	535,734	1,108,252	9,034	1,653,020
Short term and current portion of long term				
interest bearing debt	36,000	792,083	-	828,083
Other current liabilities	4,555	6,792	-	11,347
Long term interest bearing debt Long term loans from shareholders, net	378,000 42,641	- 146,370	-	378,000 189,011
Other long term liabilities	-	3,123	-	3,123

Stockholders equity(2)	74,538	159,884	9,034	243,456
Total liabilities and stockholders' equity	535,734	1,108,252	9,034	1,653,020

^{(1) &}quot;CMA CGM Magellan / Corte Real" represents the combined financial figures from the two companies leasing the container vessels CMA CGM Magellan and CMA CGM Corte Real.


^{(2) &#}x27;Stockholder's equity' from these subsidiaries appears in the Company's consolidated balance sheet as 'Investment in associate'.

APPENDIX 1: RECONCILIATION OF NET INCOME TO EBITDA FIRST QUARTER 2013 (UNAUDITED)

EBITDA	Three	e months	ended		Twelve months	
	Mar 31	1,	Dec 31	1,	ended	
(in thousands of \$)	201	3	201	2	Dec 31, 2012	
Net income	32,378		51,099		185,836	
Add:						
Mark to Market of Derivatives	1,978		(414)	(7,780)	
Other financial items	141		480		1,905	
Amortization of deferred charges	2,591		1,529		5,866	
Interest expense	20,600		22,354		88,985	
Interest income, other(1)	(60)	(73)	(134)	
Interest income from associates	(4,894)	(4,894)	(19,575)	
Results in associate	(8,512)	(10,163)	(43,492)	
Depreciation	14,033		14,225		55,602	
Long-term investment impairment charge	-		-		3,353	
Gain on sale of assets and termination of charters	(18,025)	(21,537)	(47,386)	
Revenues classified as Repayment of investment in finance						
leases	13,731		14,280		58,571	
Other reconciling items	1,202		(1,348)	(3,975)	
Investment in associate						
Charter revenues - finance lease	65,388		67,787		303,149	
Charter revenues - operating lease	9,548		10,034		39,334	
Total operating expenses	(8,490)	(8,913)	(34,829)	
EBITDA (2)	121,609		134,446		585,430	

 ⁽¹⁾ Interest income excludes interest income generated from financial investments.
 (2) 'EBITDA' is not a US-GAAP figure. It is defined as aggregate charter hire from all our 100% owned assets and revenues from financial investments, less vessel operating expenses and general & administrative expenses.

Exhibit 2



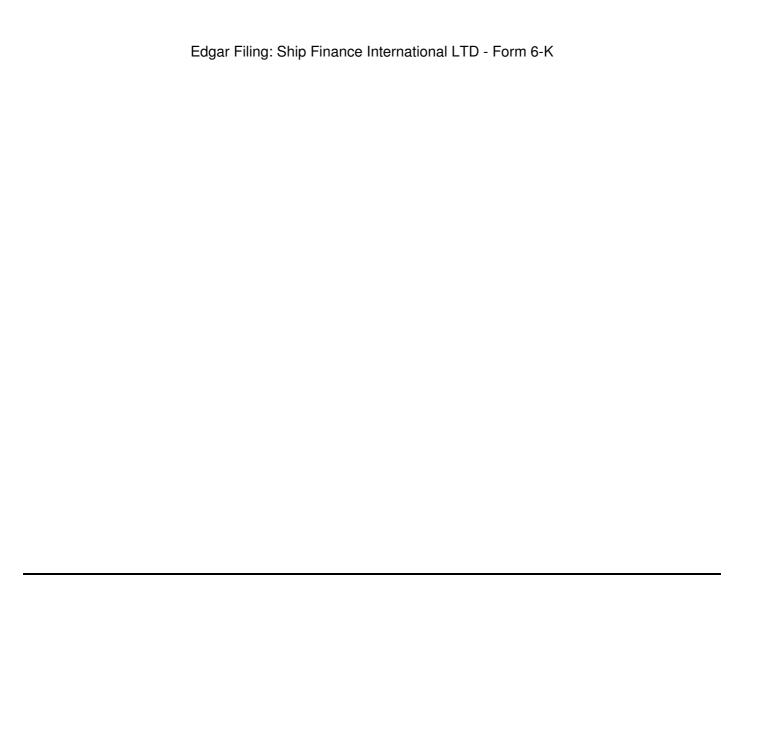
Edgar Filing: Ship Finance International LTD - Form 6-K

Edgar Filing: Ship Finance International LTD - Form 6-K				






Edgar Filing: Ship Finance International LTD - Form 6-K







SIGNATURES

Pursuant to the requirements of the Securities Exchange Act of 1934, the registrant has duly caused this report to be signed on its behalf by the undersigned, thereunto duly authorized.

SHIP FINANCE INTERNATIONAL LIMITED

Date: June 4, 2013

By: /s/ Ole B. Hjertaker Name: Ole B. Hjertaker

Title: Chief Executive Officer

Ship Finance Management AS (Principal Executive Officer)